

Sample Superstore Profit's Report

City

All

2M

Sum of Sales

286K

Sum of Profit

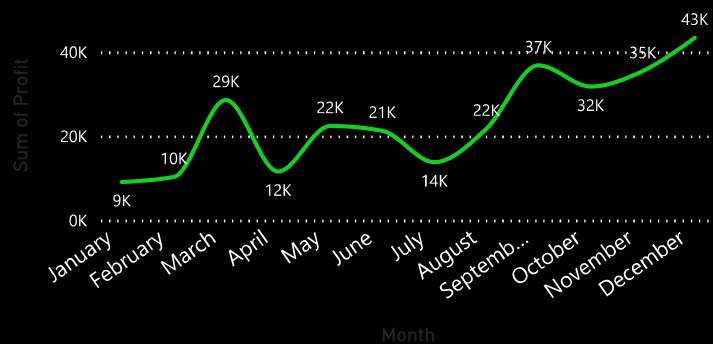
38K

Sum of Quantity

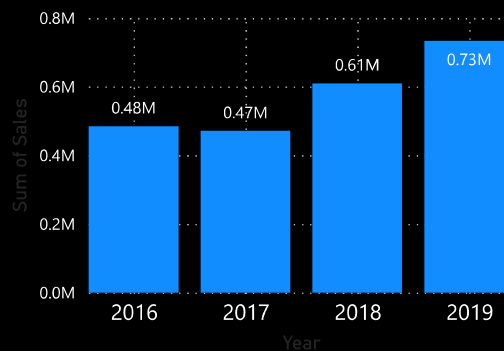
Category, Sub-Category

All

Sum of Profit by Month



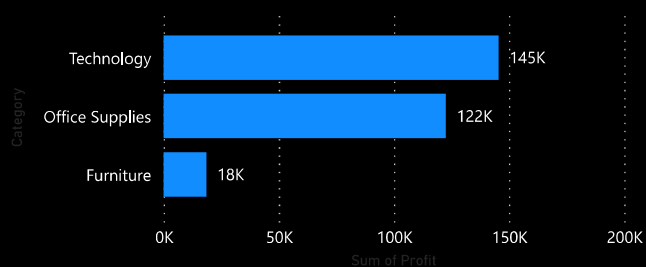
Sum of Sales by Year



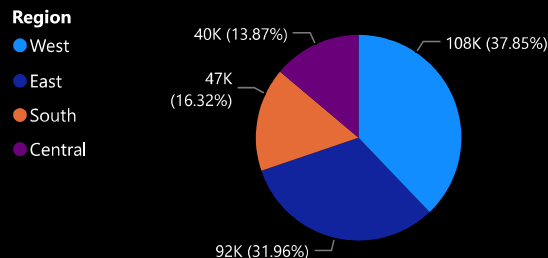
Category Sales

Category	Central	East	South	West	Total
Furniture	-2867	3050	6765	11496	18444
Office Supplies	8895	41011	19971	52596	122473
Technology	33689	47457	19985	44290	145421
Total	39717	91518	46721	108382	286338

Sum of Profit by Category



Sum of Profit by Region



Sum of Profit by Segment

