



http://



Option 1: Checkbox



http://



[Redacted text block]



[Redacted text block]



[Redacted text block]



[Redacted text block]



[Redacted text block]



[Redacted text block]



[Redacted text block]




[Redacted text block]





http://



Mark as Complete



[Redacted text block]



[Redacted text line]



[Redacted text block]



[Redacted text line]



[Redacted text block]



[Redacted text line]



[Redacted text block]




[Redacted text line]





http://



Mark as Complete



[Redacted text]

[Redacted text]



[Redacted text]

[Redacted text]



[Redacted text]

[Redacted text]



[Redacted text]

[Redacted text]



[Redacted text]

[Redacted text]





http://



Option 2: Select Message



http://



[Redacted text block]



[Redacted text block]



[Redacted text block]



[Redacted text block]



[Redacted text block]



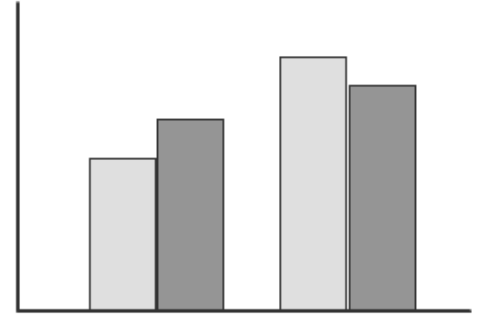
[Redacted text block]



[Redacted text block]



[Redacted text block]



[Redacted text block]

[Redacted text block]



[Redacted text block]



[Redacted text block]



[Redacted text block]



[Redacted text block]



[Redacted text block]



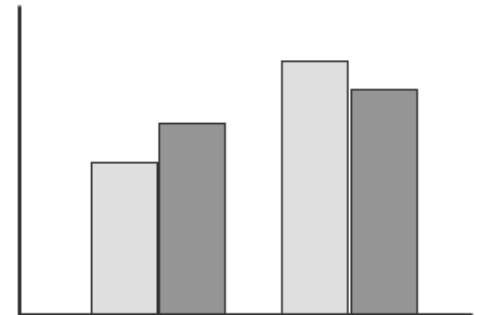
[Redacted text block]



[Redacted text block]



[Redacted text block]



Mark Items as Complete

Tip: If you click the first item, hold shift and click the last item, you will select all the items in between.



http://



Option 3: Select Checkbox



http://



[Redacted text block]



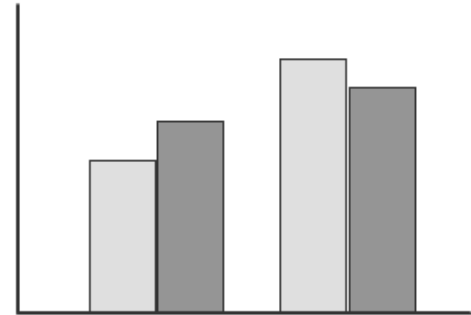
[Redacted text block]



[Redacted text block]



[Redacted text block]



[Redacted text block]

[Redacted text block]



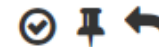
http://



[Redacted text block]



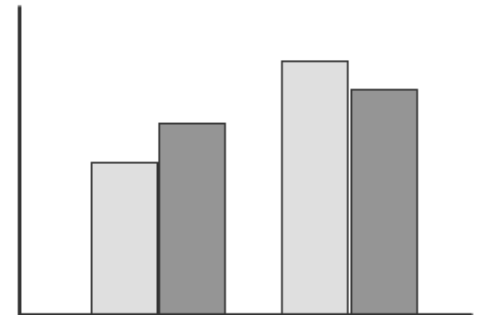
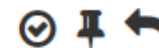
[Redacted text block]



[Redacted text block]



[Redacted text block]



Mark Items as Complete

Tip: If you click the first item, hold shift and click the last item, you will select all the items in between.



http://



Option 4: Move Action Icons



http://



[Redacted text block]



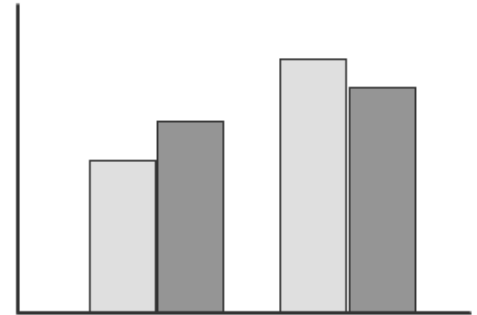
[Redacted text block]



[Redacted text block]



[Redacted text block]



[Redacted text block]

[Redacted text block]



http://



Option 5: Move Action Icons Alternate



http://



[Redacted text block]



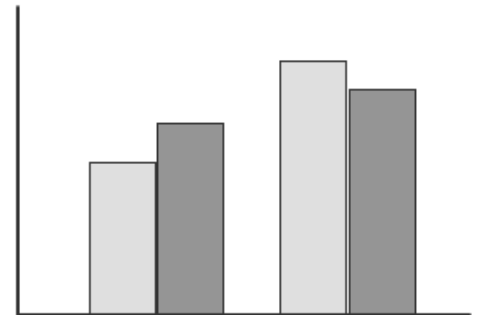
[Redacted text block]



[Redacted text block]



[Redacted text block]



[Redacted text block]

[Redacted text block]



http://



Option 6: Filter Messages



http://



[Redacted text block]



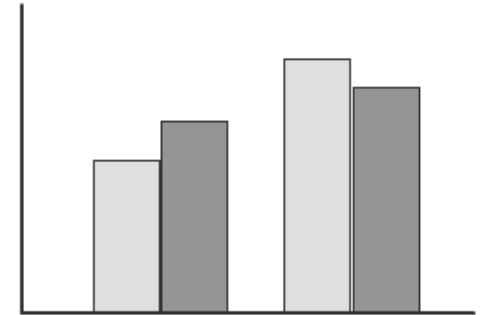
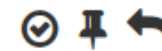
[Redacted text block]



[Redacted text block]



[Redacted text block]



Profiles

- ☐ Twitter
- ☐ Instagram
- ☐ Facebook

Message Types

- ☐ Mentions
- ☐ Direct Messages
- ☐ Retweets
- ☐ Comments

Brand Keywords

- ☐ Keyword 1
- ☐ Company Name

Date Range

// — //

Mark All Items as Complete



http://



Option 7: Add Range to Bulk Modal

schaeffer12 This isn't the time to tinker though, B. You let Jose start until
proves otherwise. You're trying to win, not get your 6 OF prepped.

Smart Inbox

All items within the date range will be
marked as completed.

19 04/08/2017 12:00am — 19 04/08/2017 11:59pm

Note: This applies to all items, across all of your groups!

This action cannot be undone.

cancel

MARK COMPLETE

Retweets

Retweets with Comments

34 minutes ago