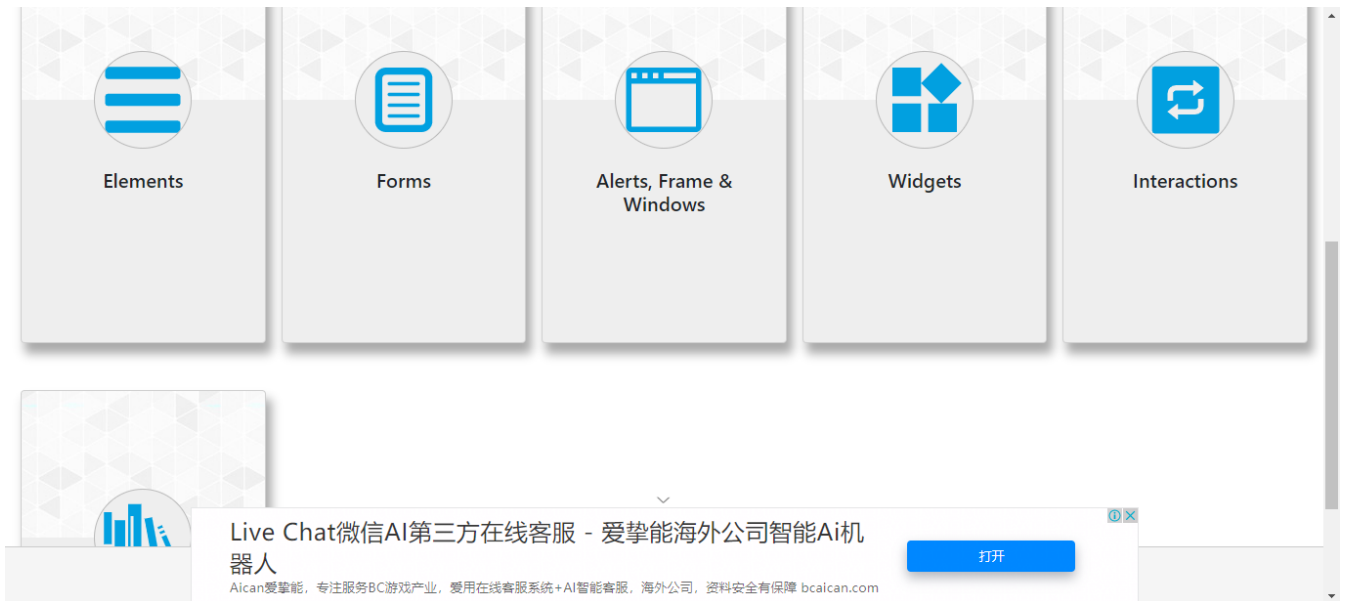


Widget

Fecha inicio: 2022-10-04 12:38:20



Se realiza accion sobre el elemento: By.xpath: //*[text()='Widgets']



Se realiza accion sobre el elemento: By.xpath: //span[text()='Date Picker']



Se realiza accion sobre el elemento: By.id: datePickerMonthYearInput

TOOLSQA

Date Picker

Aspose.Note
Manipulate & Convert OneNote files to multiple formats

Select Date: 10/04/2022

Date And Time: October 4, 2022 12:38 PM

Katalon Academy
Make your apps iPhone 14 ready

BrowserStack
The future isn't 'Far Out'

Live Chat 微信AI第三方在线客服 - 爱挚能海外公司智能Ai机器人
Aican爱挚能, 专注服务BC游戏产业, 爱用在线客服系统+AI智能客服, 海外公司, 资料安全有保障 bcaican.com

打开

Se realiza accion sobre el elemento: By.id: datePickerMonthYearInput

October 2022

October 2022

Su	Mo	Tu	We	Th	Fr	Sa
25	26	27	28	29	30	1
2	3	4	5	6	7	8
9	10	11	12	13	14	15
16	17	18	19	20	21	22
23	24	25	26	27	28	29
30	31	1	2	3	4	5
6	7	8	9	10	11	12

Aspose.N
Manipulate & Conver

Select Date:

Date And Time: October 4, 2022 12:38 PM

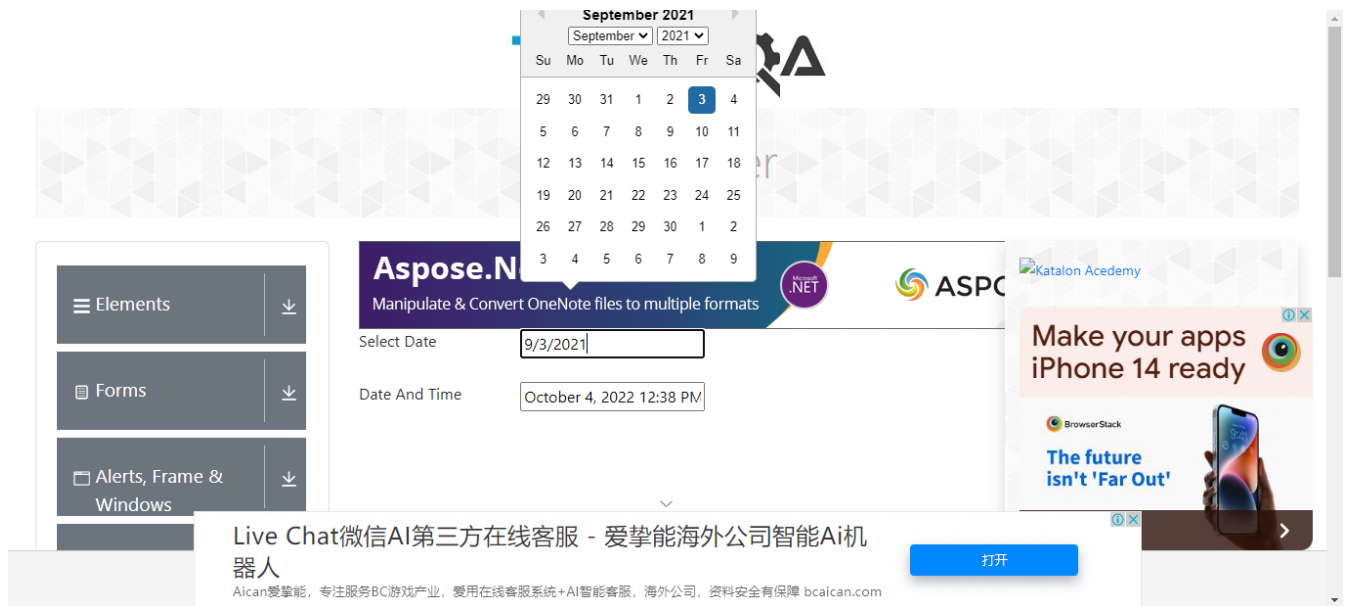
Katalon Academy
Make your apps iPhone 14 ready

BrowserStack
The future isn't 'Far Out'

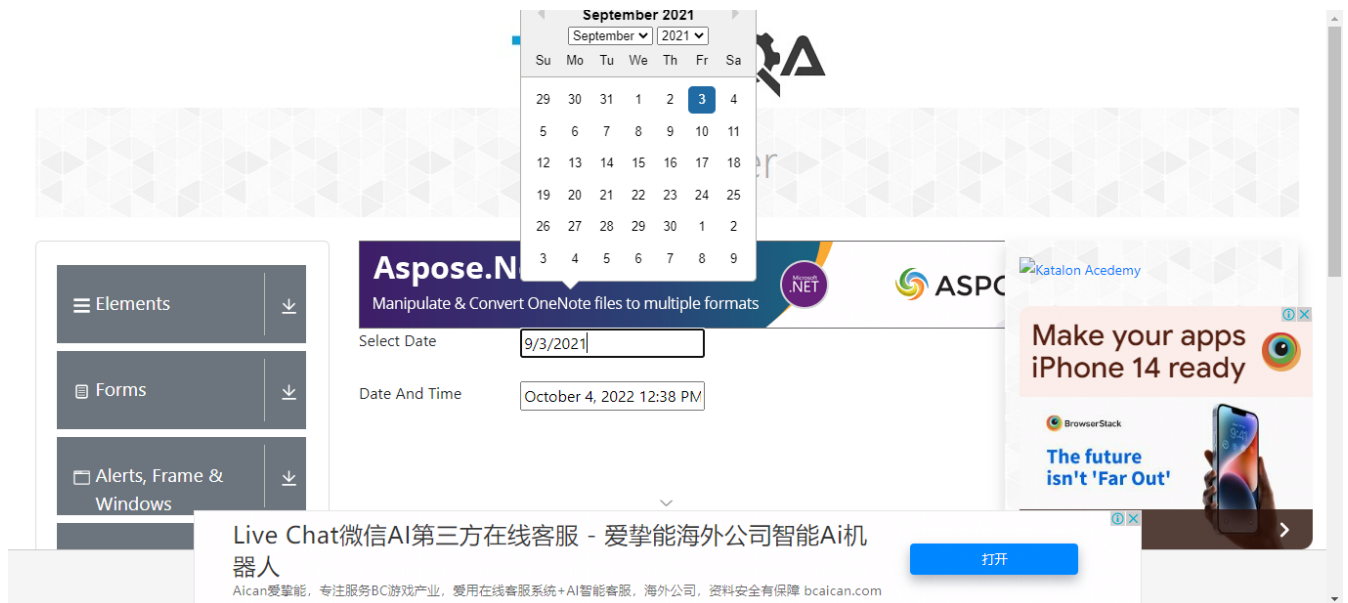
Live Chat 微信AI第三方在线客服 - 爱挚能海外公司智能Ai机器人
Aican爱挚能, 专注服务BC游戏产业, 爱用在线客服系统+AI智能客服, 海外公司, 资料安全有保障 bcaican.com

打开

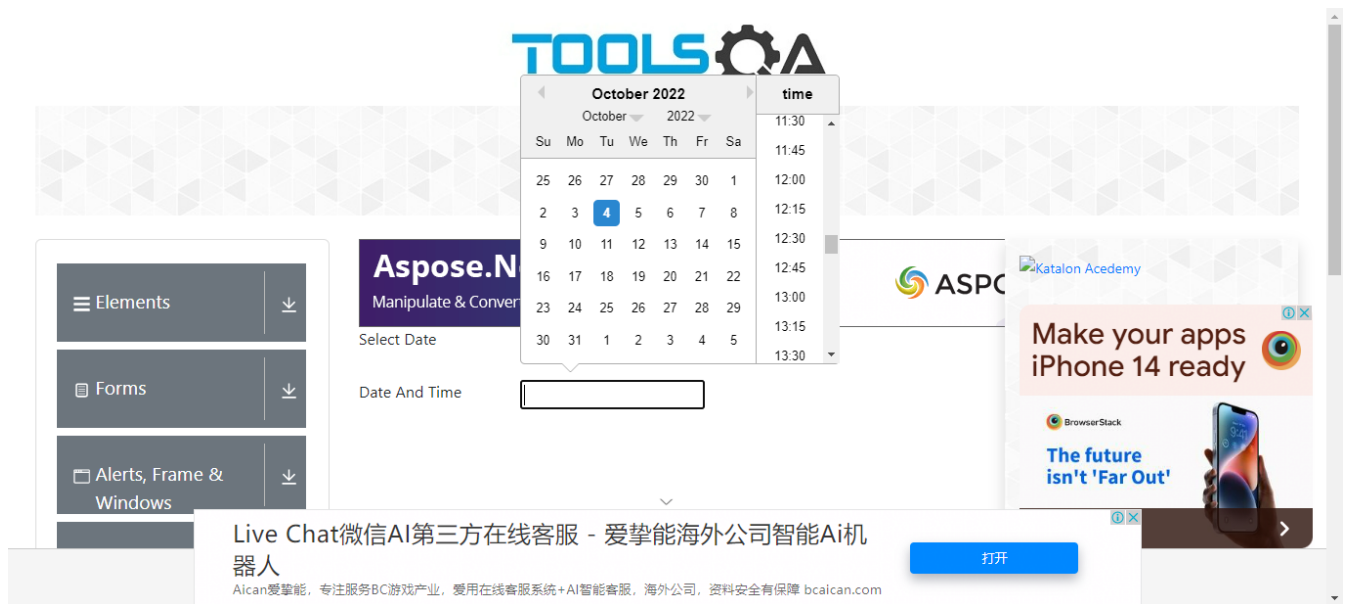
Se realiza accion sobre el elemento: By.id: datePickerMonthYearInput



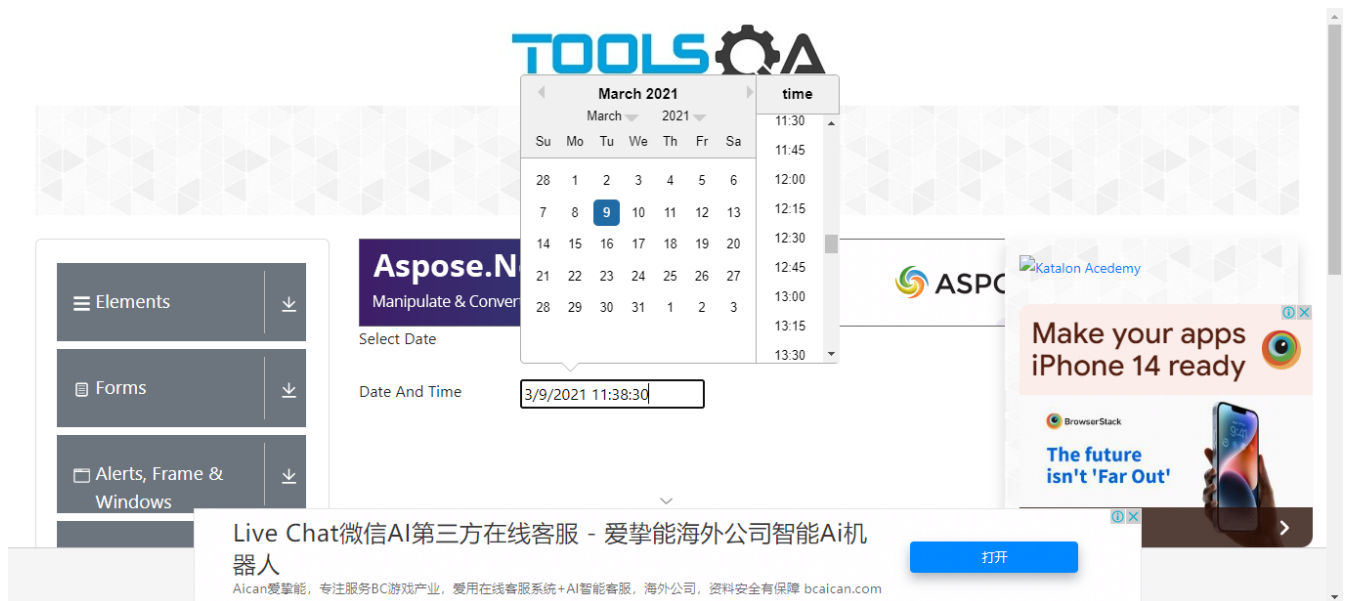
Se realiza accion sobre el elemento: By.id: dateAndTimePickerInput



Se realiza accion sobre el elemento: By.id: dateAndTimePickerInput



Se realiza accion sobre el elemento: By.id: dateAndTimePickerInput



Se realiza accion sobre el elemento: By.xpath: //div[@class='left-pannel']

The screenshot shows a web application interface. At the top, there is a logo that says "TOOLS" with a gear icon. Below the logo, there is a date and time picker overlay. The date picker shows "March 2021" and a calendar grid. The time picker shows a list of times from 11:30 to 13:30. The date and time selected is "3/9/2021 11:38:30".

On the left side, there is a sidebar with the following menu items:

- Elements
- Forms
- Alerts, Frame & Windows

In the center, there is a section titled "Aspose.N" with the subtitle "Manipulate & Conver". Below this, there is a "Select Date" button and a "Date And Time" input field containing the selected date and time.

On the right side, there is a section titled "Katalon Acedemy" with the text "Make your apps iPhone 14 ready". Below this, there is a section titled "BrowserStack" with the text "The future isn't 'Far Out'".

At the bottom, there is a live chat widget with the text "Live Chat微信AI第三方在线客服 - 爱挚能海外公司智能Ai机器人" and a "打开" (Open) button.

Fecha inicio: 2022-10-04 12:38:20

Fecha fFin: 2022-10-04 12:38:42