

View/Print Label

1. **Ensure there are no other shipping or tracking labels attached to your parcel.** Select the Print button on the dialogue box that appears. Note: If your browser does not support this function, select Print from the File menu to print the label.
2. **Fold the printed label at the solid line below.** Place the label in a UPS Shipping Pouch. If you do not have a pouch, affix the folded label using clear plastic shipping tape over the entire label.
3. **GETTING YOUR SHIPMENT TO UPS**

Customers without a scheduled collection
 - Ground, 3 Day Select, and Standard to Canada shipments must be dropped off at an authorised UPS location, or handed to a UPS driver. Collection service is not available for these services. To find the nearest UPS location, visit UPS.com.
 - To Schedule a collection or find a UPS location, visit UPS.com

Customers with a scheduled Collection
 - Your driver will collect your shipment(s) as usual.

UPS Access Point™ CELL 2 SELL	UPS Access Point™ Q MARKET	UPS Access Point™ QUICK SMOKE & VARIETY DIXIE RD
1616 MATHESON BLVD MISSISSAUGA ON L4W1R9	1891 RATHBURN RD E MISSISSAUGA ON L4W3Z3	3615 DIXIE RD MISSISSAUGA ON L4Y4H4
FOLD HERE		


SARANRAJ
4162097592
INFOSYS LTD
5800 EXPLORER DR
MISSISSAUGA ON L4W5K9

SHIP TO:
SARANRAJ
4162097592
INFOSYS LTD
300
5800 EXPLORER DR
MISSISSAUGA ON L4W5K9


8 LBS

1 OF 1

SHP#: XA45 36T8 J3L
SHP WT: 8 LBS
SHP DWT: 8 LBS
DWT: 10,10,10




CAN 479 9-00




UPS STANDARD

TRACKING #: 1Z XA4 536 20 9199 6971



BILLING: P/P



XOL 23.04.33 NV45 17.0A 04/2023*