



## Formação Power BI Analyst

Desafio de Projeto da DIO

# Sales Report

Selecione a data

01/09/2013

01/12/2014

\$118,73 Mi

Total de Vendas

1,13 Mi

Unidade Vendidas

9,21 Mi

Soma de Discounts

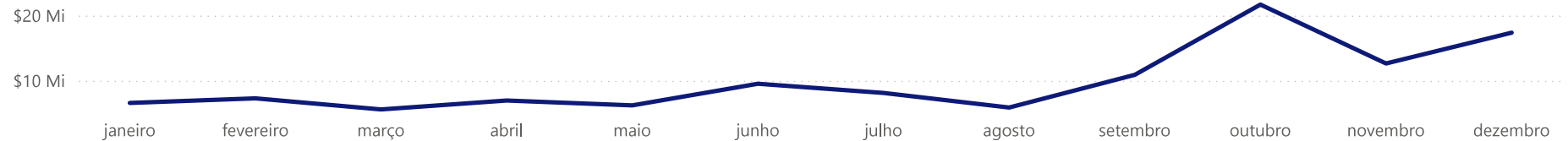
9,21 Mi

Soma de Discounts

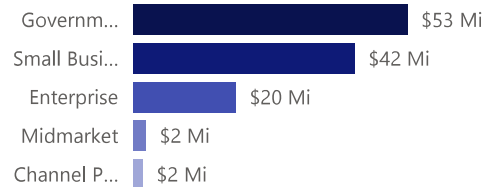
101,83 Mi

Soma de COGS

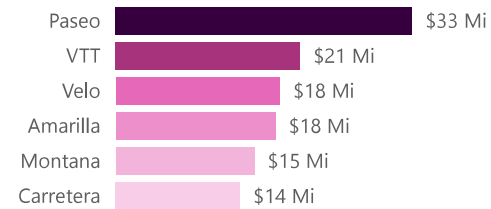
### Soma de Sales por Mês




### Soma de Sales por Segment



### Soma de Sales por Product



### Soma de Sales por Country

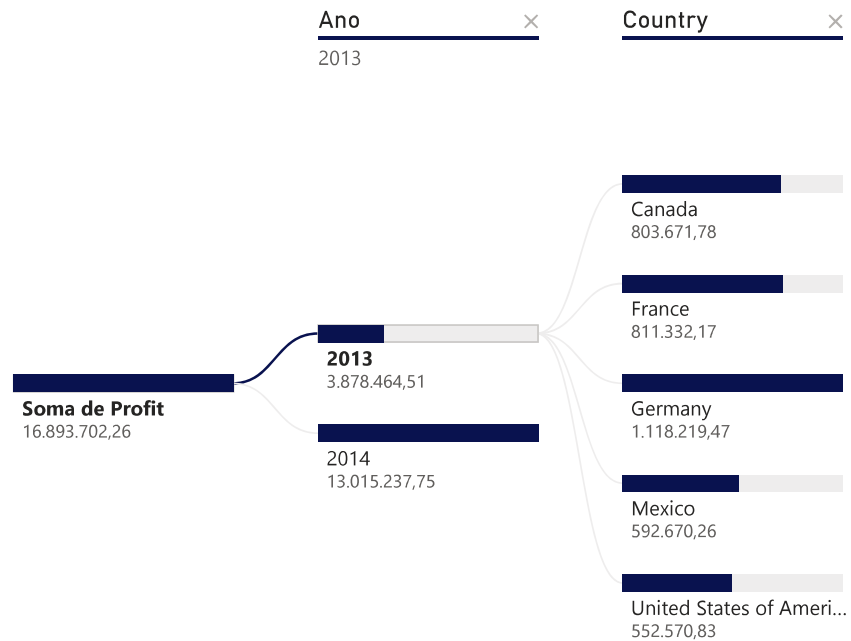




## Formação Power BI Analyst

Desafio de Projeto da DIO

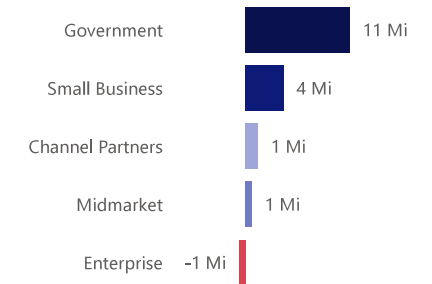
# Report de Lucro Detalhado



2013	2014
------	------

Product	Soma de Profit
Paseo	4.797.437,95
VTT	3.034.608,02
Amarilla	2.814.104,06
Velo	2.305.992,47
Montana	2.114.754,88
Carretera	1.826.804,89
<b>Total</b>	<b>16.893.702,26</b>

### Soma de Profit por Segment



### Soma de Profit por Trimestre

