

OUTPUT :

Form1

251


CLEAR =

1	2	3	-
4	5	6	*
7	8	9	/
0	+		

OUTPUT :

Form1

ENTER THE VALUE





FIBONACCI

SUM OF NUM

CLEAR

OUTPUT :



OUTPUT :

Form1

Drive Name

c:

File Directory

- C:\
- Users
- LAB1_A5
- Documents
- GTA Vice City L

File Name

DIYAVARGHESE.CCF
plsql.pptx
richtext.txt
richtext1.txt
RichtextBox Prgm 4.d

LOAD

SAVE

EXIT


Hello this is a text file
in RichTextBox field
You can edit or view the file

OUTPUT :

The image shows a screenshot of a Windows application window titled "Form1". The window has a standard Windows-style title bar with minimize, maximize, and close buttons. On the left side of the window, there are three buttons stacked vertically: "OPEN", "SAVE", and "EXIT". To the right of these buttons is a large text area containing the following text:

This is a sample file
Editing using Common Dialog
Controls
Now you can edit the text file

OUTPUT :



OUTPUT :

Form1

- □ ×

ENTER A VALUE :

10

BINARY VALUE

1010

BINARY

OCTAL

HEXA

CLEAR

EXIT