





17:07


Devices




Device 1




Device 2




Device 3



Device 4



Device 5

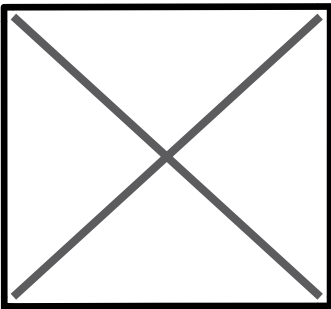


Device 6

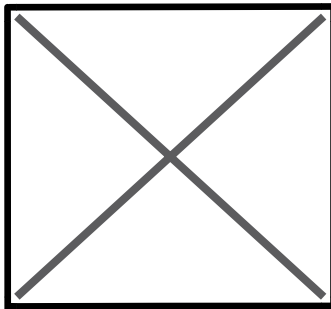





Available




Available 1




Available 2




Available 3



Available 4



Available 5




Available 6






Device 1




Gesture 1

Handwritten text for Gesture 1, consisting of three lines of cursive script.




Gesture 2

Handwritten text for Gesture 2, consisting of three lines of cursive script.



Gesture 3

Handwritten text for Gesture 3, consisting of three lines of cursive script.



Gesture 4

Handwritten text for Gesture 4, consisting of three lines of cursive script.

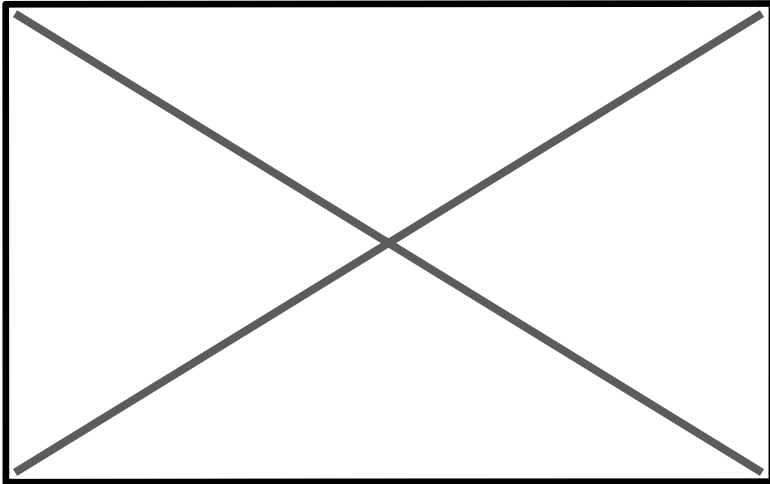




Device 1



Gesture 1



Description

When you see the red dot, immediately
move your finger to the red dot and
touch it. This is the first gesture.
You can see the red dot in the top right
corner of the screen. It is a small red dot.
You can see it in the top right corner of the
screen. It is a small red dot. You can see it
in the top right corner of the screen. It is a
small red dot. You can see it in the top right
corner of the screen. It is a small red dot.





Device 1

Modify gesture 1

