



Data Analytics

supermarket\_sales - Shee...

Search

## Tables

Branch  
City  
Customer type  
Date  
Gender  
Invoice ID  
Payment  
Product line  
Time  
Measure Names  
Cogs  
Gross Income  
Gross Margin Percentage  
Quantity  
Rating  
Tax 5%  
Total  
Unit price  
Latitude (generated)  
Longitude (generated)  
supermarket\_sales - Sheet...  
Measure Values

Pages

Filters

Marks

Pie

Color Size Label

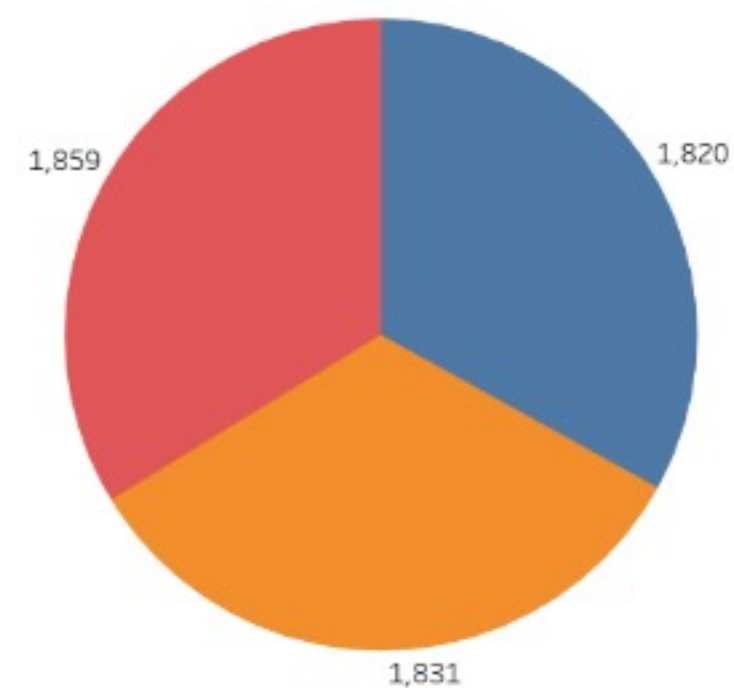
Detail Tooltip Angle

City  
SUM(Quantity)  
SUM(Quantity)

Columns

Rows

PIE CHART



For symbol maps try

1 geo @ Dimension

0 or more Dimensions

0 to 2 Measures

May use spatial measure in place of geo dimension

Data Source

BAR CHART

BUBBLE CHART

PIE CHART

STACKED BAR CHART

LINE CHART

3 marks

1 row by 1 column SUM(Quantity): 5.510

Data Analytics

supermarket\_sales - Shee...

Search

## Tables

Branch  
City  
Customer type  
Date  
Gender  
Invoice ID  
Payment  
Product line  
Time  
Measure Names  
Cogs  
Gross Income  
Gross Margin Percentage  
Quantity  
Rating  
Tax 5%  
Total  
Unit price  
Latitude (generated)  
Longitude (generated)  
supermarket\_sales - Sheet...  
Measure Values

Pages

Filters

Marks

Automatic

Color Size Label

Detail Tooltip

Branch

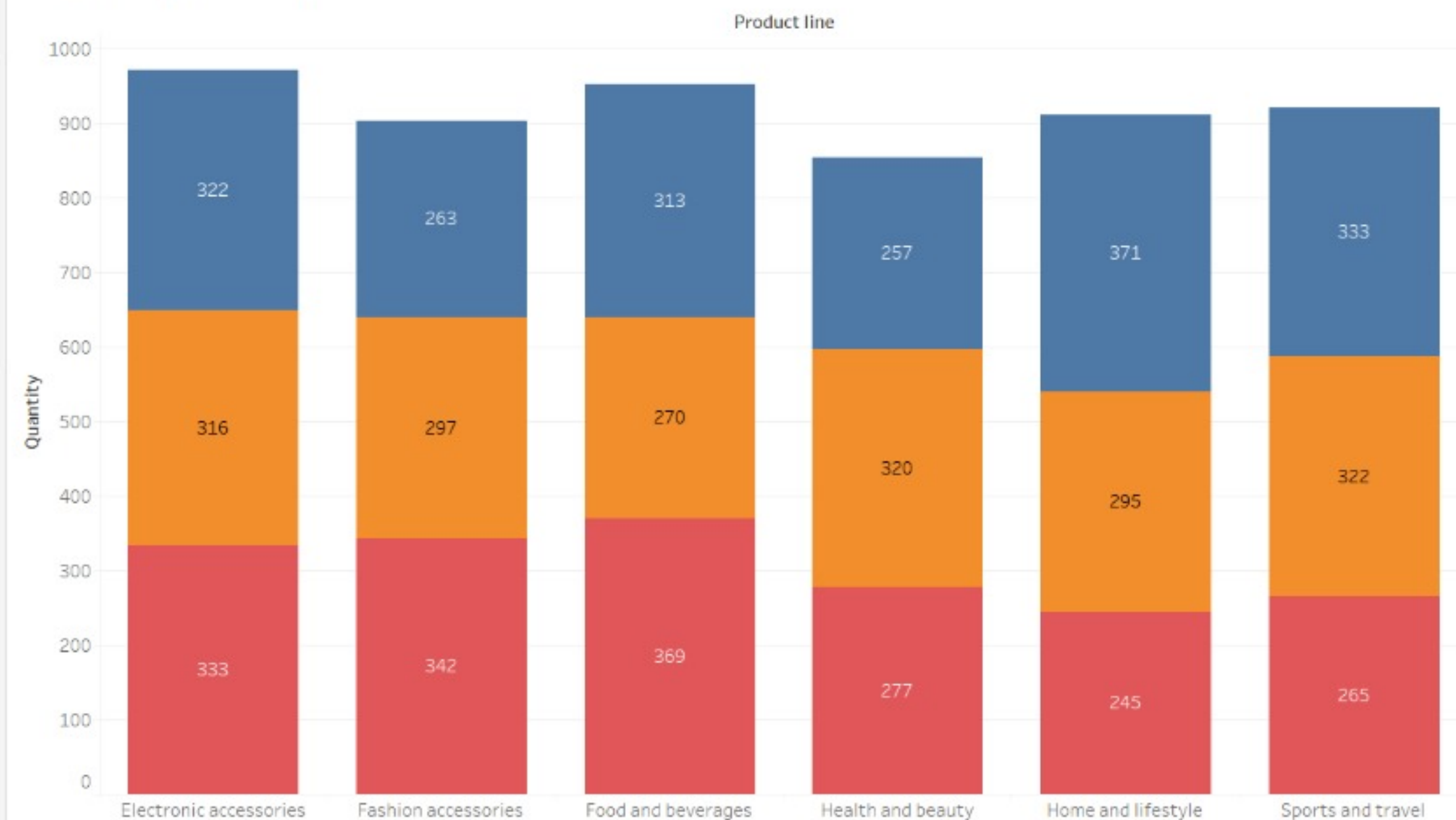
Columns

Product line

Rows

SUM(Quantity)

## STACKED BAR CHART



Branch

A  
B  
C



Data Analytics <  
supermarket\_sales - Shee...Search   

## Tables

Abc Branch  
City  
Abc Customer type  
Date  
Abc Gender  
Abc Invoice ID  
Abc Payment  
Abc Product line  
Time  
Abc Measure Names

# Cogs  
# Gross Income  
# Gross Margin Percentage  
# Quantity  
# Rating  
# Tax 5%  
# Total  
# Unit price  
# Latitude (generated)  
# Longitude (generated)  
# supermarket\_sales - Sheet...  
# Measure Values

Pages

Filters

HOUR(Time)

Payment

Marks

Automatic

Color Size Label  
Detail Tooltip Path

Payment

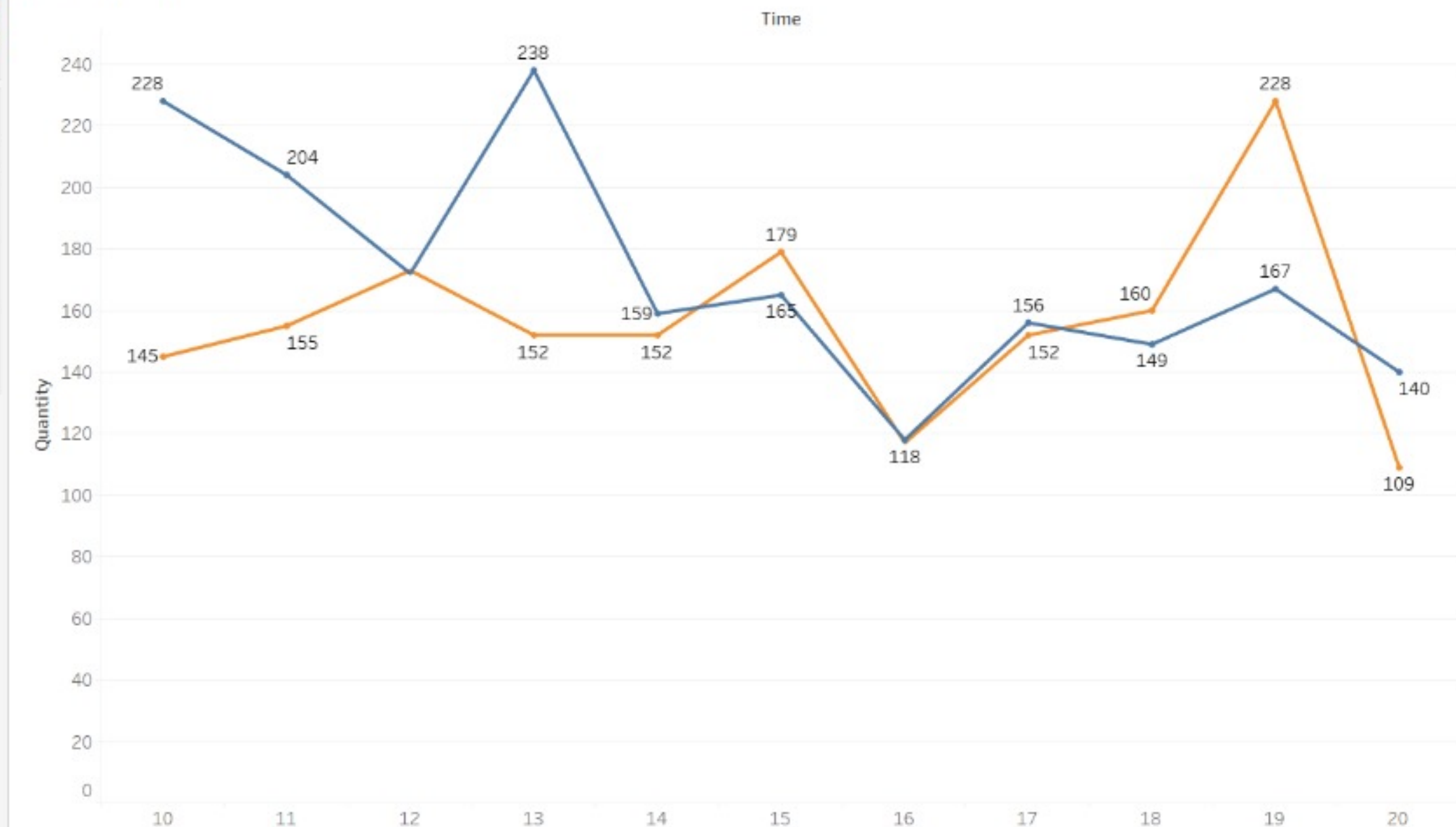
Columns

HOUR(Time)

Rows

SUM(Quantity)

## LINE CHART



Payment

Cash

Credit card



Data Analytics <

supermarket\_sales - Shee...

Search

### Tables

Branch

City

Customer type

Date

Gender

Invoice ID

Payment

Product line

Time

Measure Names

Cogs

Gross Income

Gross Margin Percentage

Quantity

Rating

Tax 5%

Total

Unit price

Latitude (generated)

Longitude (generated)

supermarket\_sales - Sheet...

Measure Values

Pages

Filters

Marks

Circle

Color

Size

Label

Detail

Tooltip

Product line

SUM(Unit price)

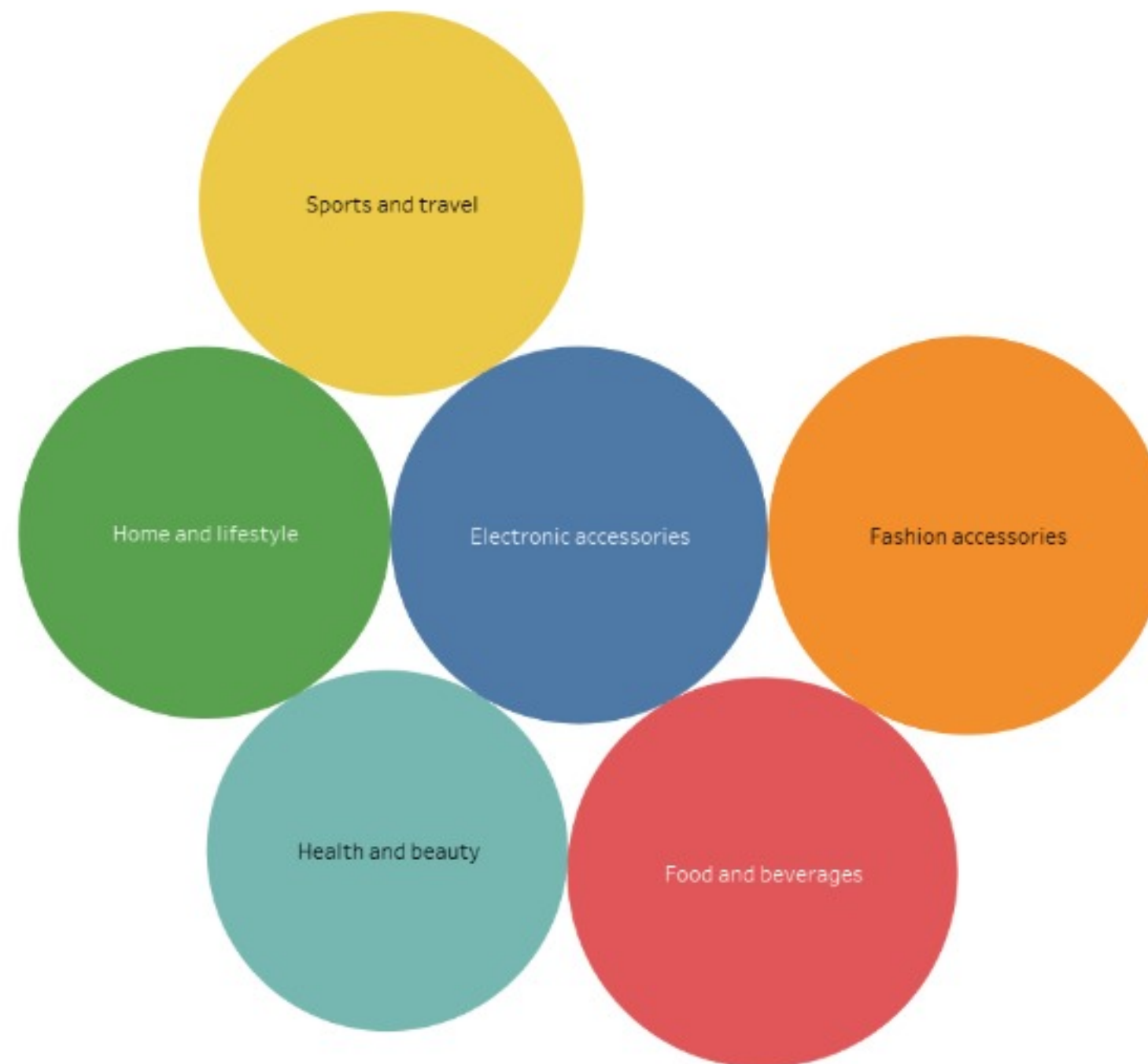
Product line

Title

BUBBLE CHART

Columns

Rows



For horizontal bars try

0 or more Dimensions

1 or more Measures