

Supply Chain Analytics Report

Analyst : Nidhi Jethva

Analysis Date : December 2025

Dataset : Function Dashboards | Regions | 104 Products | 12 Suppliers



Smart Retail Pvt. Ltd.

Overview

Inventory

Suppliers

Transportation

Product

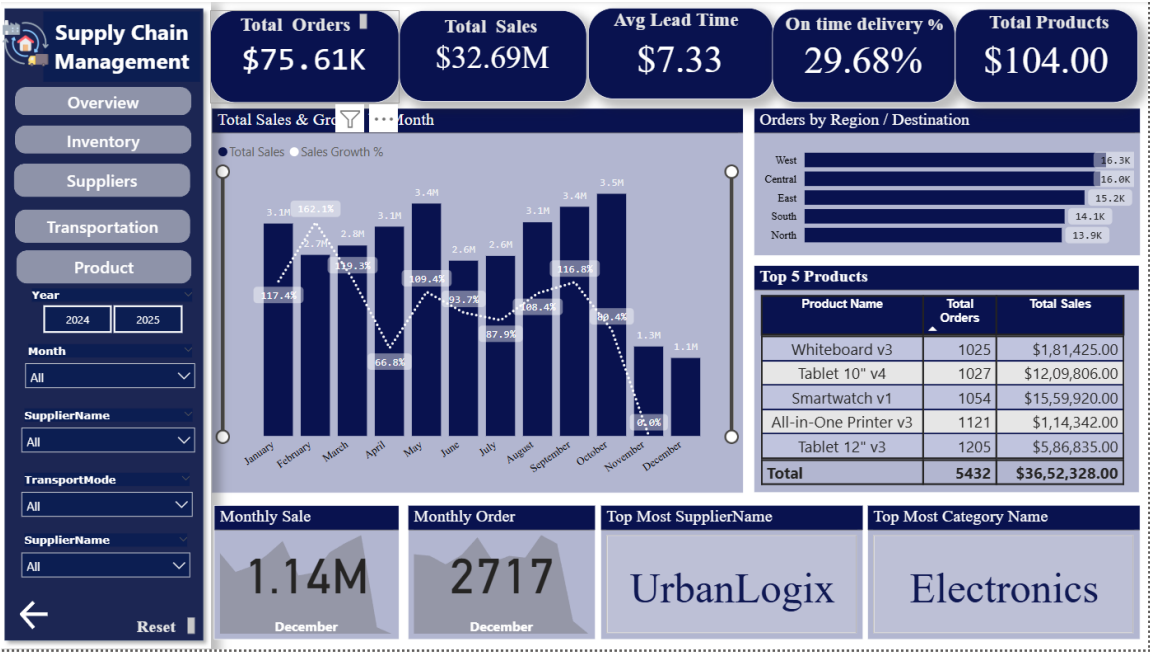


Table of Contents – Supply Chain Analytics Report

- 1. Executive Summary**
- 2. Introduction**
- 3. Supply Chain Overview Dashboard**
- 4. Inventory & Warehouse Analysis**
- 5. Product Details Analysis**
- 6. Transportation & Freight Cost Analysis**
- 7. Supplier Performance Analysis**
- 8. Cross-Functional Insights**
- 9. Key Findings**
- 10. Strategic Recommendations**
- 11. Conclusion**

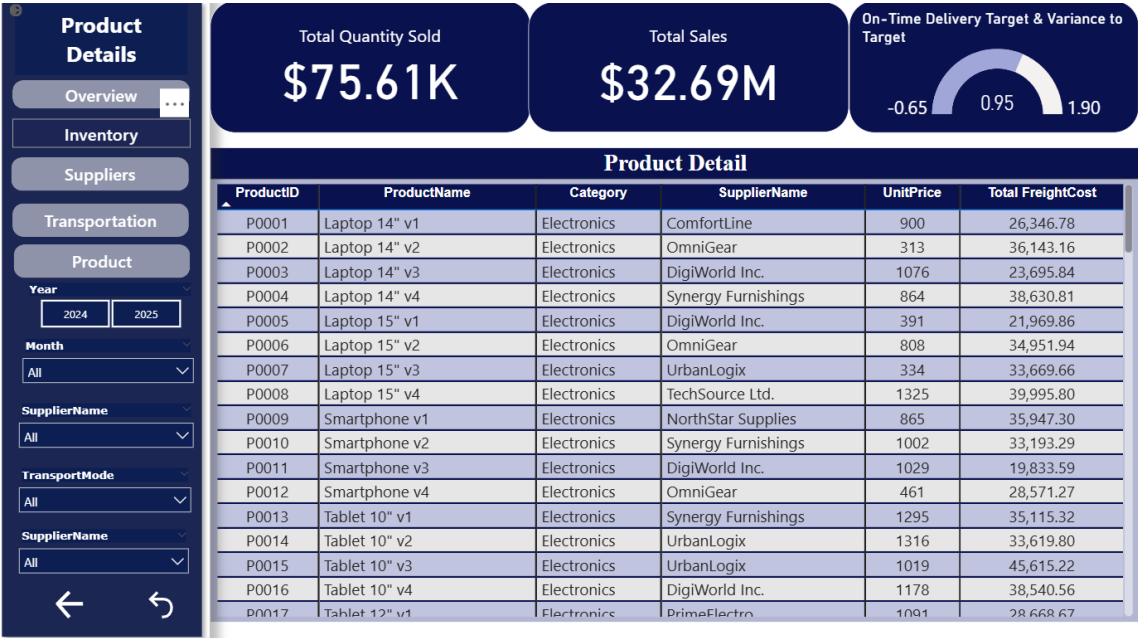
1. Supply Chain Overview

This section summarizes total orders, sales, average lead time, on-time delivery %, and top products.



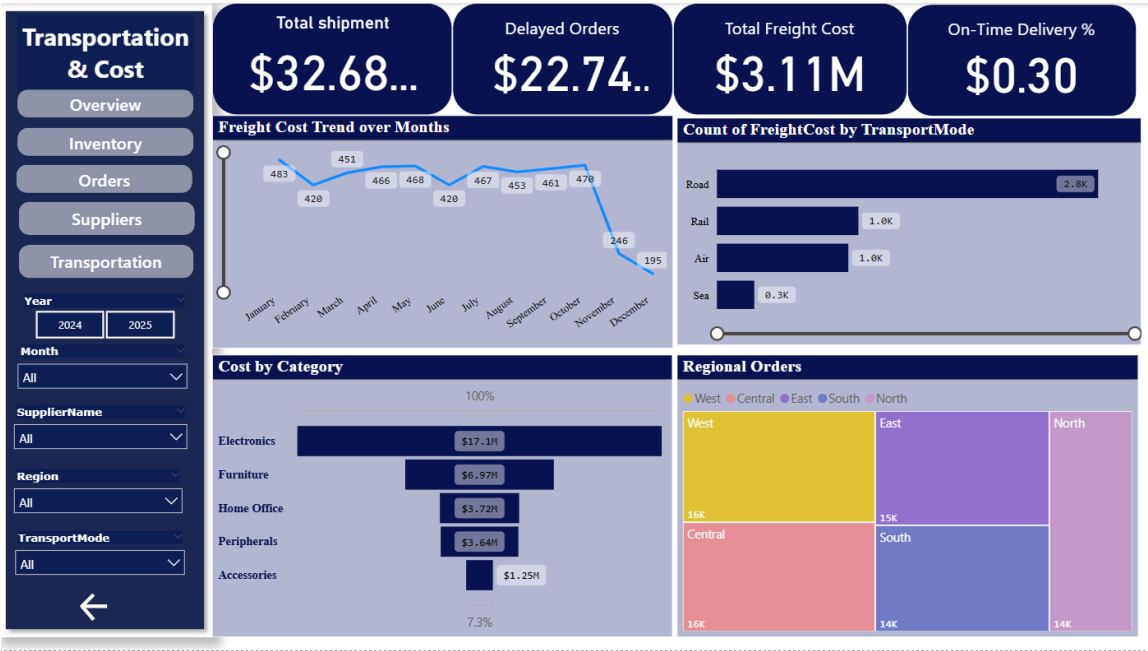
3. Product Details Dashboard

Shows product-level metrics including quantity sold, sales, unit price, freight cost, and supplier details.



4. Transportation & Freight Cost Analysis

Includes shipment volume, delayed orders, freight cost trends, cost by category, and regional distribution.



5. Supplier Performance Analysis

Evaluates lead times, on-time %, supplier scores, and order distribution across suppliers.



