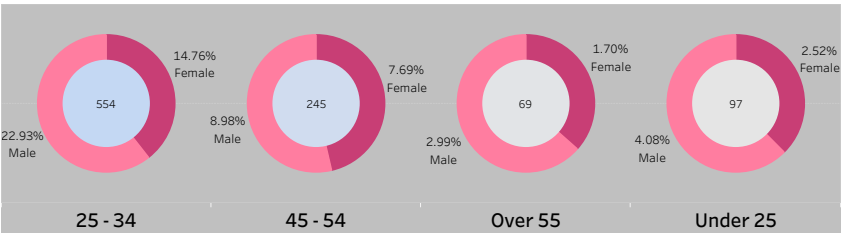


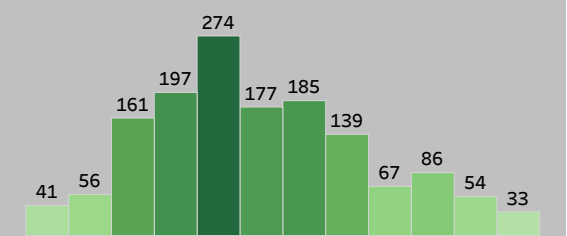
HR ANALYTICS DASBOARD

Employee Count	Attrition count	Attrition Rate	Active Employees	Avg. Age	Attrition by Gender
1,470	1,233	83.88%	237	37	<div><div></div><div></div></div>

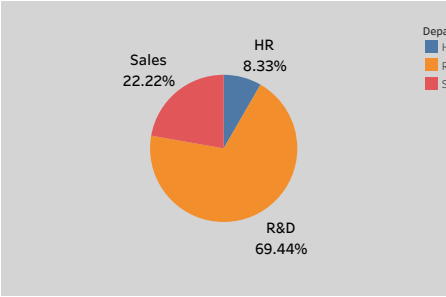
Attrition Rate by Gender for diferent age group



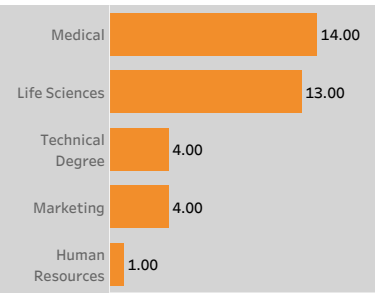
No. of employees by Age Group



Department wise Attrition



Education Fields wise Attrition



Job Satisfaction Rating

Job Role	Job Satisfaction				Grand Total
	1	2	3	4	
Healthcare Represe..	26	19	43	43	131
Human Resources	10	16	13	13	52
Laboratory Technici..	56	48	75	80	259
Manager	21	21	27	33	102
Manufacturing Direc..	26	32	49	38	145
Research Director	15	16	27	22	80
Research Scientist	54	53	60	45	292
Sales Executive	69	54	91	112	326
Sales Representative	12	21	27	23	83
Grand Total	289	280	442	459	1,470