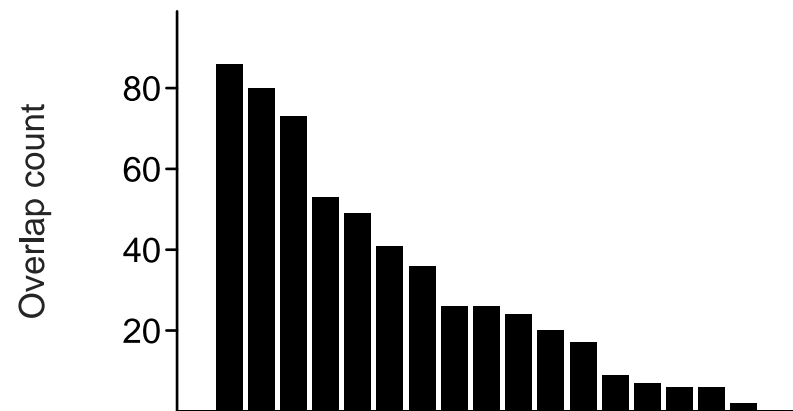



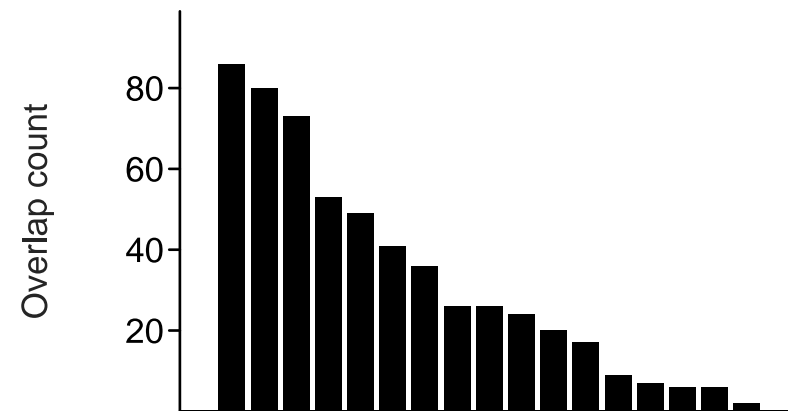
### Samples overlap



- (A) <=50
- (B) 50-100
- (C) 100-150
- (D) 150-200
- (E) 200-250
- (F) 250-300
- (G) 300-350
- (H) 350-400
- (I) 400-450
- (J) 450-500
- (K) 500-550
- (L) 550-600
- (M) 600-650
- (N) 650-700
- (O) 700-750
- (P) 750-800
- (Q) >800



### Patients overlap



- (A) <=50
- (B) 50-100
- (C) 100-150
- (D) 150-200
- (E) 200-250
- (F) 250-300
- (G) 300-350
- (H) 350-400
- (I) 400-450
- (J) 450-500
- (K) 500-550
- (L) 550-600
- (M) 600-650
- (N) 650-700
- (O) 700-750
- (P) 750-800
- (Q) >800

