



SALES DASHBOARD

2019



City

All

REVENUE

34.49M

SALES QTY

209.08K

Profit Margin

58.83%

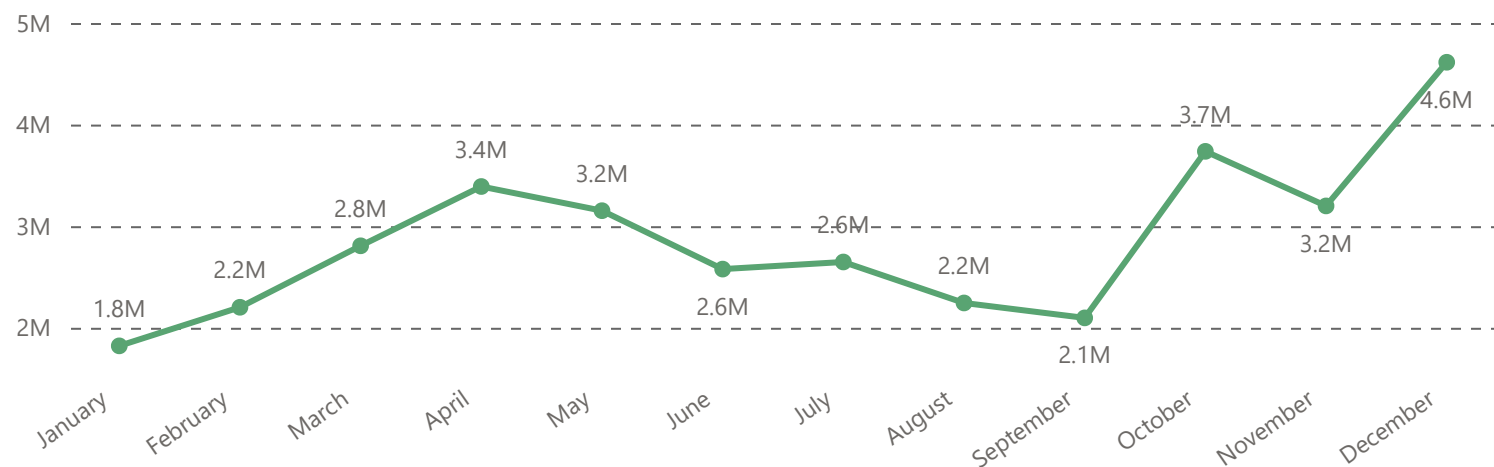
Product

All

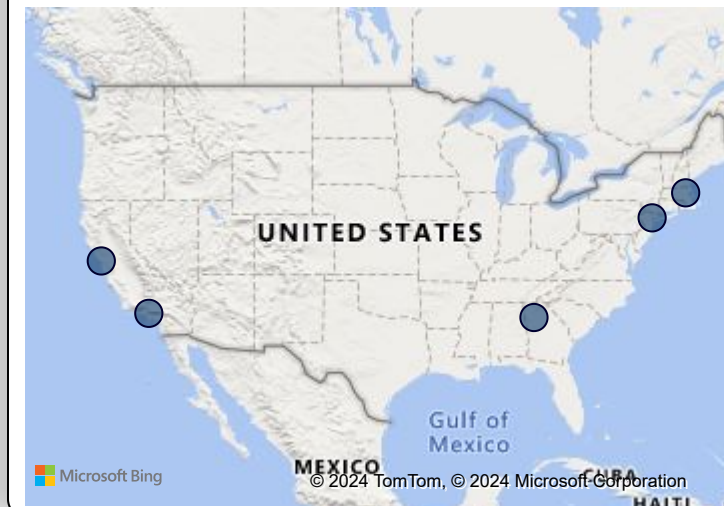
Month

- ☐ January
- ☐ February
- ☐ March
- ☐ April
- ☐ May
- ☐ June
- ☐ July
- ☐ August
- ☐ September

Sales in Various Month



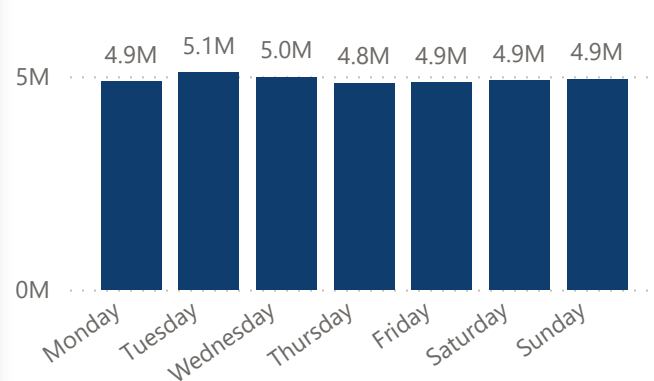
Top-5 City by Sales




Weekday

- ☐ Monday
- ☐ Tuesday
- ☐ Wednesday
- ☐ Thursday
- ☐ Friday
- ☐ Saturday
- ☐ Sunday

Sales Overview (Weekday)



Top-5 Sold Product



Quantity Ordered of Top-5 Product

