



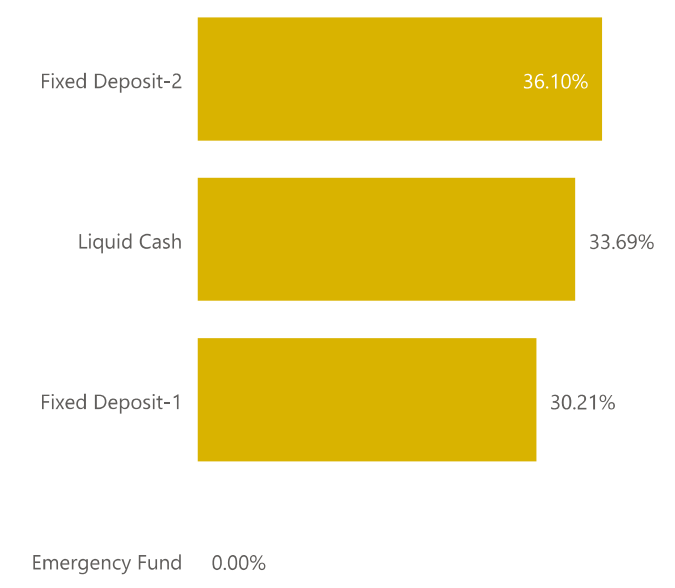
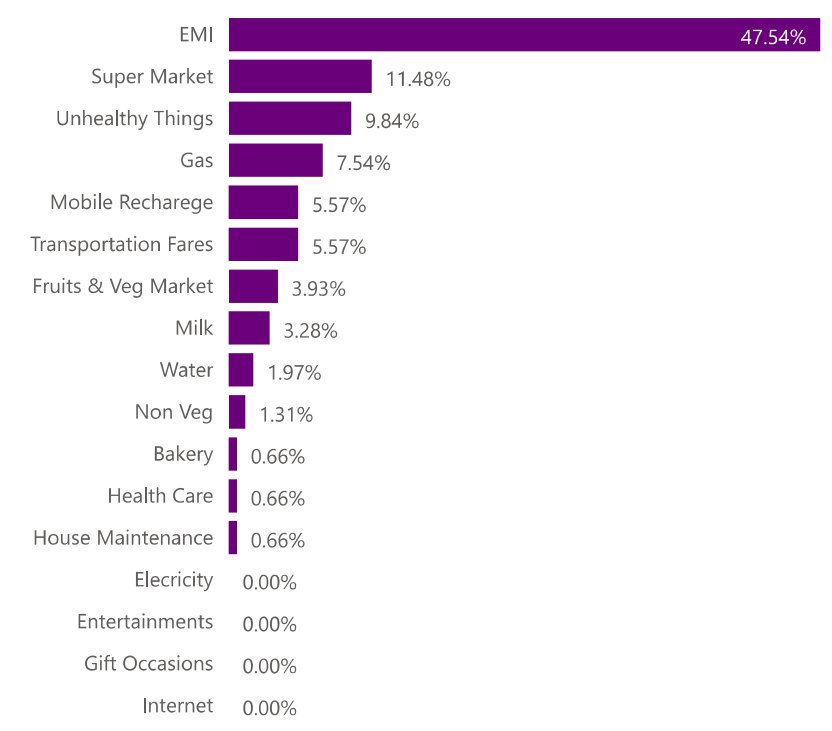
Family Finance Dashboard

31K 98.39% 67.02% 21K

Total Income Expense % Saving % Total Saving

31K 98.39% 67.02% 21K

Total Income Expense % Saving % Total Saving



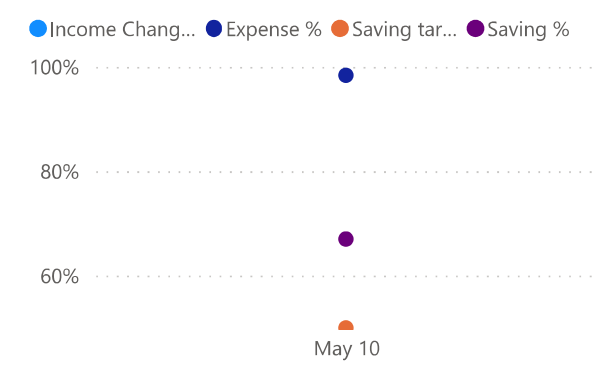
Year ▼

2022 2022

Year

Year and Date

Date ● May 22



Year	2022	Total	
Components	May 22	Total	
Bakery	200	200	200
Electricity	0	0	0
Emergency Fund	0	0	0
EMI	14500	14500	14500
Entertainments	0	0	0
Extra Source	5000	5000	5000
Fixed Deposit-1	6277	6277	6277
Fixed Deposit-2	7500	7500	7500
Total	82277	82277	82277