

# Sales Transactions Overview

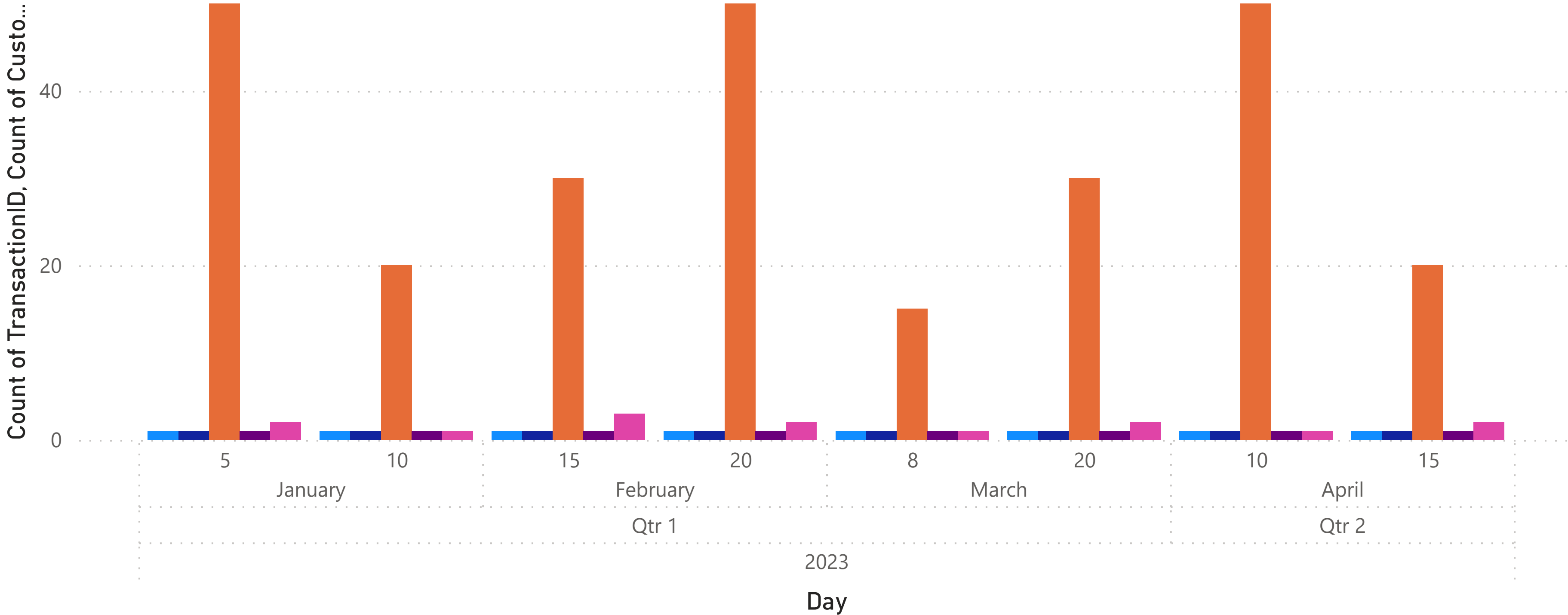
Key insights into sales transactions and revenue.

## Filters

Year, Quarter, Month, Day, CustomerID

- ☒ 2023
- ☒ Qtr 1
- ☒ Qtr 2
- ☒ Qtr 3
- ☒ Qtr 4

Count of TransactionID Count of CustomerID Sum of Price Count of ProductID Sum of Quantity



### Total Transactions

8

Count of TransactionID

### Total Revenue

265

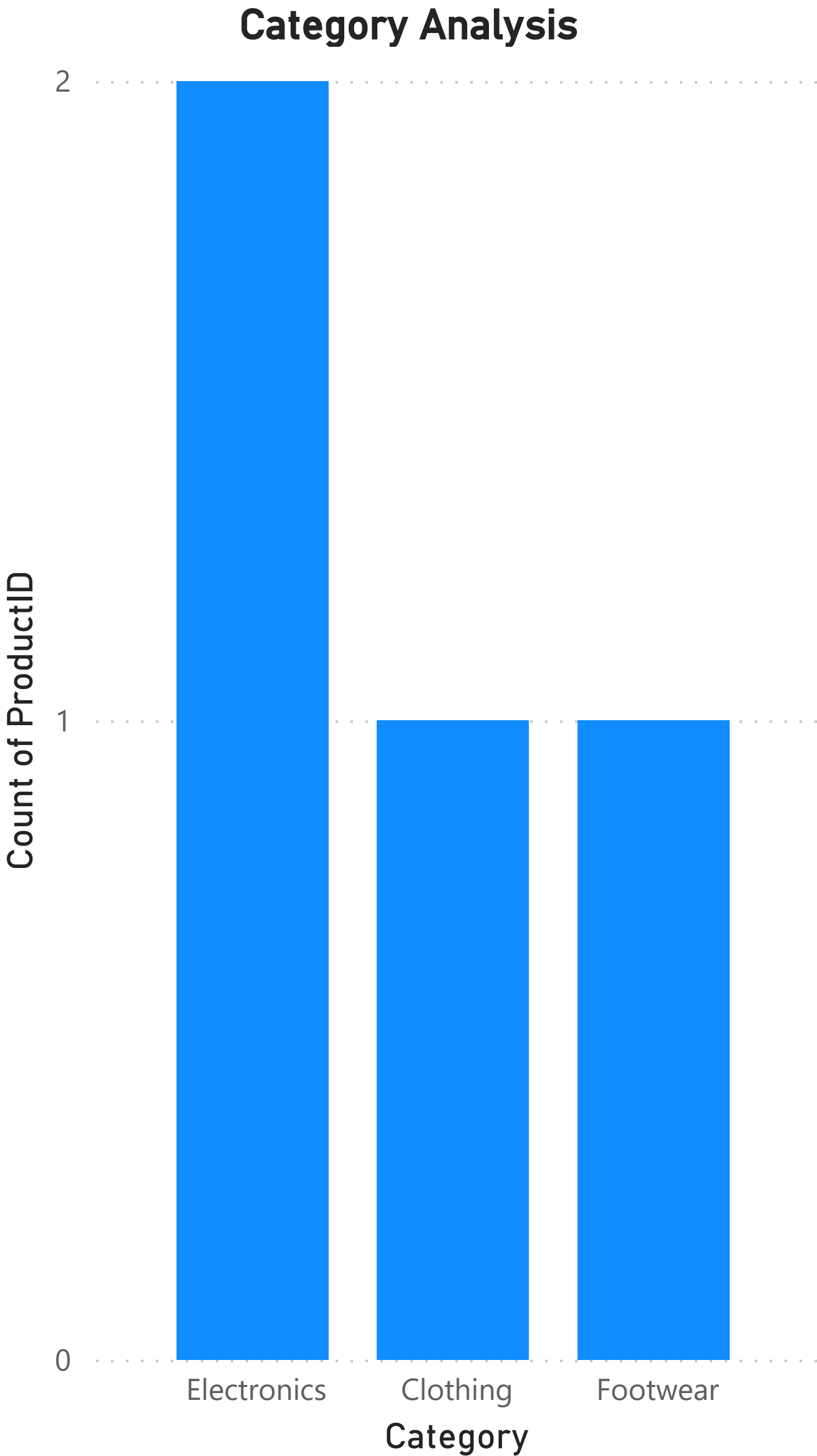
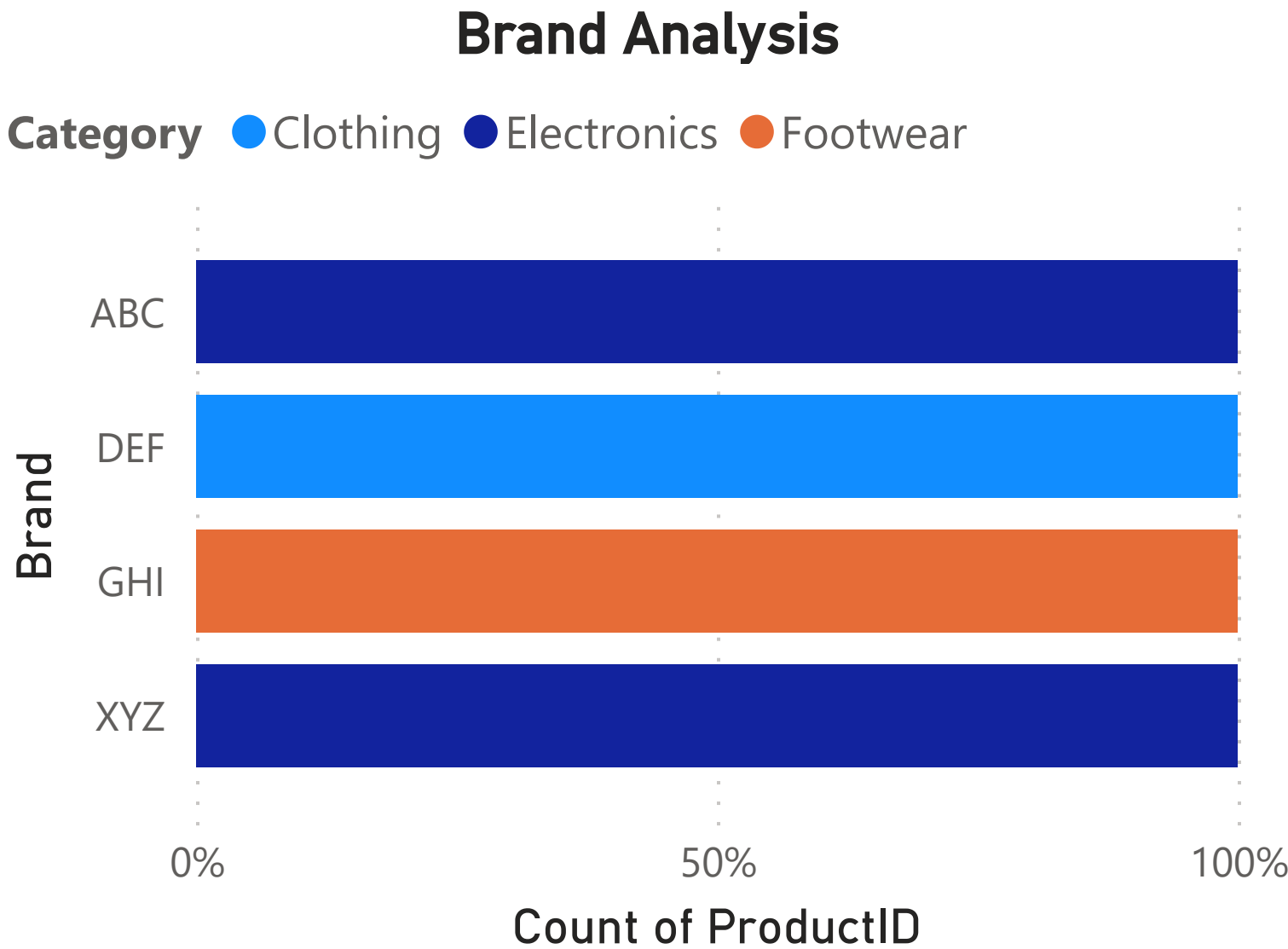
Sum of Price

14

Sum of Quantity

# Product Sales Analysis

Key insights into product performance.



### Product Analysis

Brand	Count of ProductID	ProductName	Category
ABC	1	Laptop	Electronics
DEF	1	T-shirt	Clothing
GHI	1	Shoes	Footwear
XYZ	1	Smartphone	Electronics
Total	4		

### Filters

Category

☐ Clothing

☐ Electronics

☐ Footwear

Customers

Customer Details

Count of CustomerID	Email	FirstName	LastName
1	david.brown@example.com	David	Brown
1	jane.smith@example.com	Jane	Smith
1	john.doe@example.com	John	Doe
1	michael.johnson@example.com	Michael	Johnson
1	susan.williams@example.com	Susan	Williams
5			

Customer Comparison

Email	David	Jane	John	Michael	Susan	Total
+ susan.williams@example.com					1	1
+ michael.johnson@example.com				1		1
+ john.doe@example.com			1			1
+ jane.smith@example.com		1				1
+ david.brown@example.com	1					1
Total	1	1	1	1	1	5

Summarized Customer Details

Brown	David	david.brown@exa...	1
LastName	FirstName	Email	Count of CustomerID
Doe	John	john.doe@example...	1
LastName	FirstName	Email	Count of CustomerID
Johnson	Michael	michael.johnson@e...	1
LastName	FirstName	Email	Count of CustomerID
Smith	Jane	jane.smith@exampl...	1
LastName	FirstName	Email	Count of CustomerID
Williams	Susan	susan.williams@exa...	1
LastName	FirstName	Email	Count of CustomerID

Customer ID

5

Count of CustomerID

Email

5

Count of Email

First Name

5

Count of FirstName

Last Name

5

Count of LastName