

Cucumber Report

Feb 6, 2022 6:22:08 PM

Start : Feb 06, 6:21:41.238 PM

End : Feb 06, 6:22:06.185 PM

Duration : 24.947 s

Features

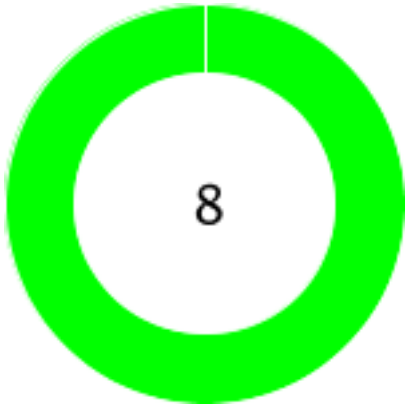
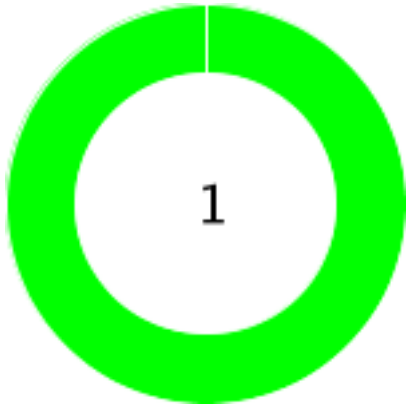
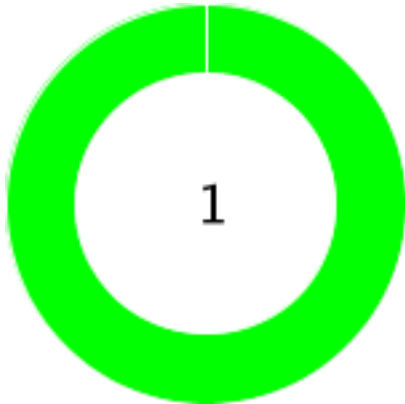
Scenarios

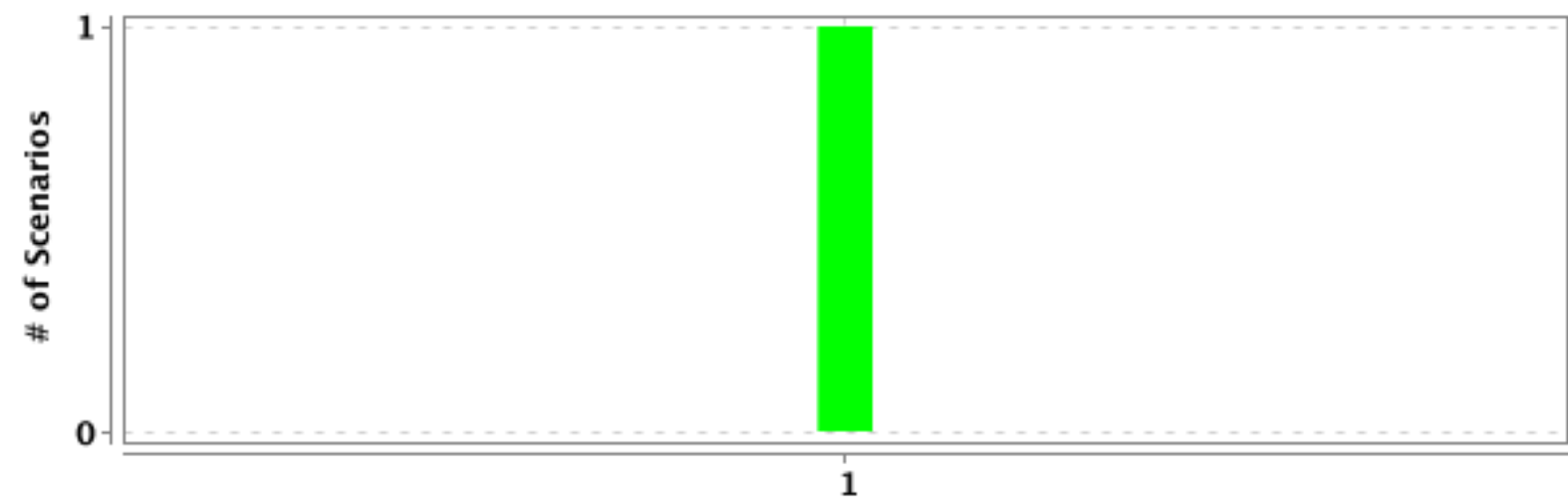
Steps

PASSED - 1
FAILED - 0
SKIPPED - 0

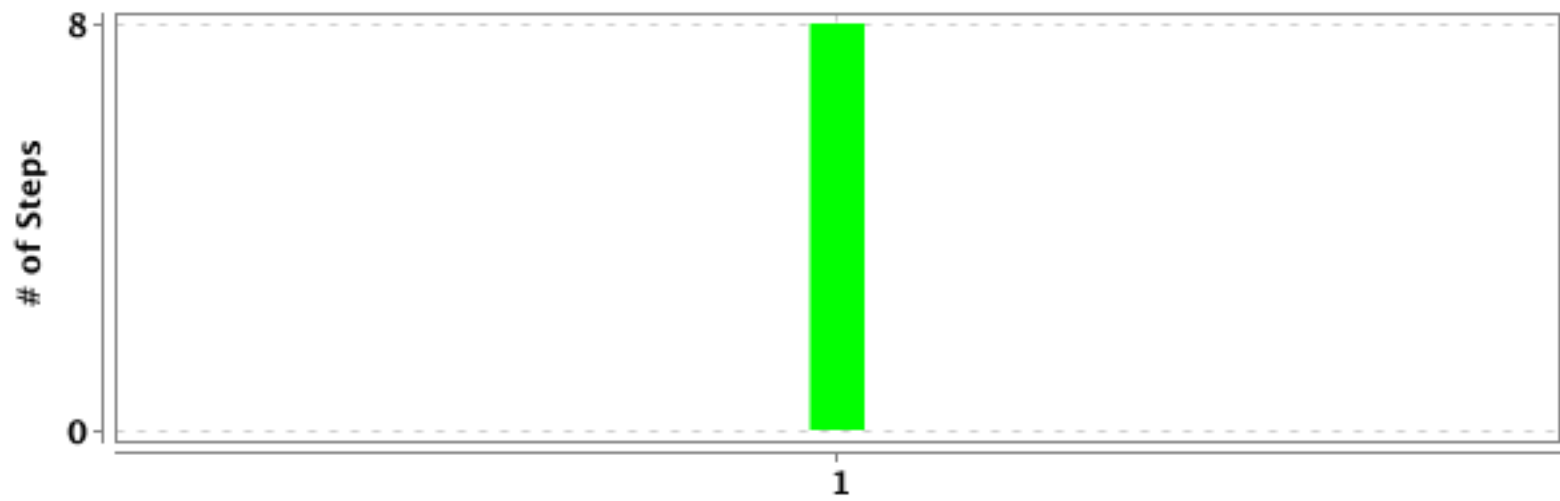
PASSED - 1
FAILED - 0
SKIPPED - 0

PASSED - 8
FAILED - 0
SKIPPED - 0



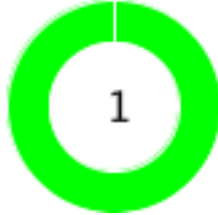



#	Feature Name	T	P	F	S	Duration
1	Customer Page feature	1	1	0	0	24.947 s

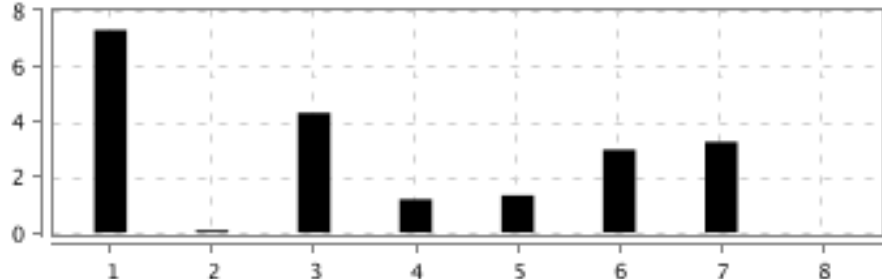



#	Feature Name	Scenario Name	T	P	F	S	Duration
1	<u>Customer Page feature</u>	<u>Customer Added Successfully</u>	8	8	0	0	24.928 s

(F)- Customer Page feature

PASSED	DURATION - 24.947 s	Scenarios		Steps	
/ 6:21:41.238 PM // 6:22:06.185 PM /		Total - 1		Total - 8	
		Pass - 1		Pass - 8	
		Fail - 0		Fail - 0	
		Skip - 0		Skip - 0	

(S)- Customer Added Successfully

<div>PASSED</div> <div>DURATION - 24.928 s</div>		<div></div>	<div>Steps</div> <div>Total - 8</div> <div>Pass - 8</div> <div>Fail - 0</div> <div>Skip - 0</div>	<div></div>
<div>/ 6:21:41.257 PM // 6:22:06.185 PM /</div>				
<div>Customer Page feature</div>				
<div>@sanity</div>				

#	Step / Hook Details	Status	Duration	
1	Given user has already logged in to application	PASSED	7.279 s	
	username			password
	admin@yourstore.com			admin
2	And user is on Admin page	PASSED	0.079 s	
3	When user gets Customers section and clicks on Customers dropdown and clicks on Customers on the menu item	PASSED	4.307 s	
4	And user clicks on AddNew button	PASSED	1.195 s	
5	Then "Add a new customer" form is displayed	PASSED	1.342 s	
6	When user fills the form using excel sheet using "customerpage" and rownumber 0	PASSED	2.974 s	
7	And clicks on Save button	PASSED	3.259 s	
8	Then "The new customer has been added successfully." message is displayed	PASSED	0.001 s	