

Cucumber Report

Feb 5, 2022 9:21:15 PM

Start : Feb 05, 9:20:46.824 PM

End : Feb 05, 9:21:14.200 PM

Duration : 27.376 s

Features

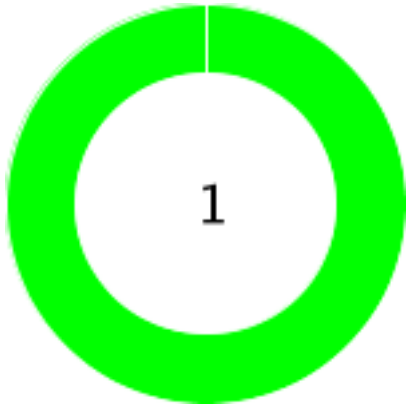
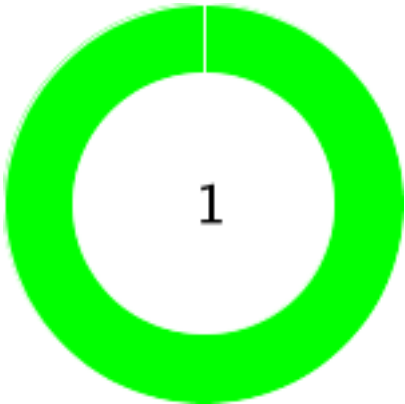
Scenarios

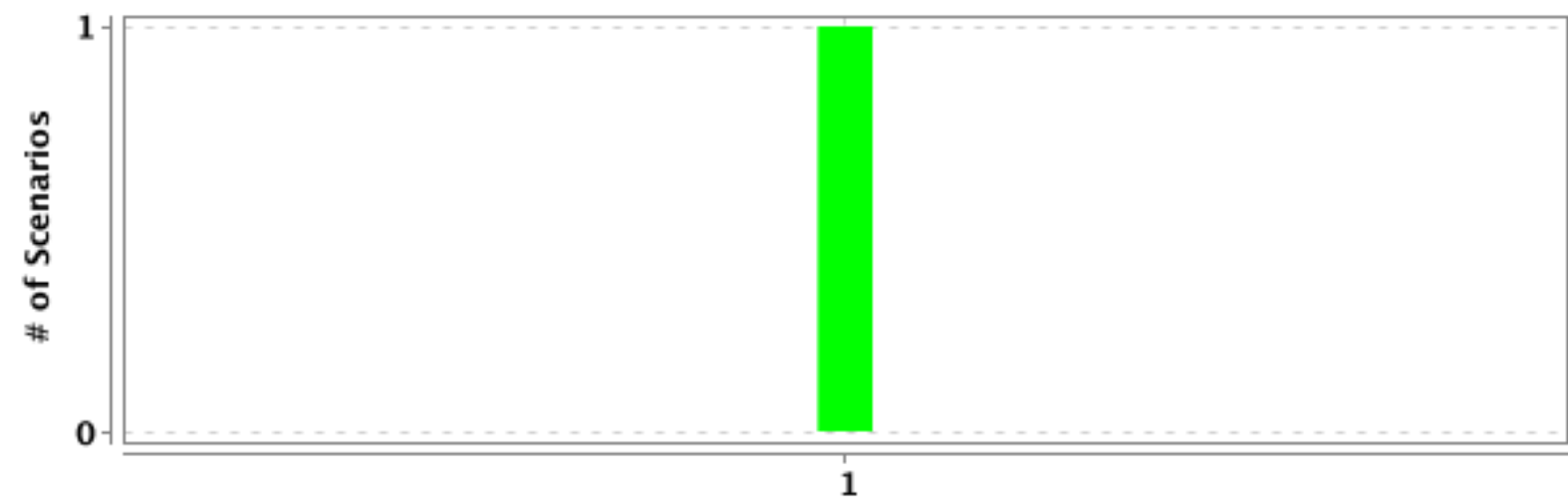
Steps

PASSED - 1
FAILED - 0
SKIPPED - 0

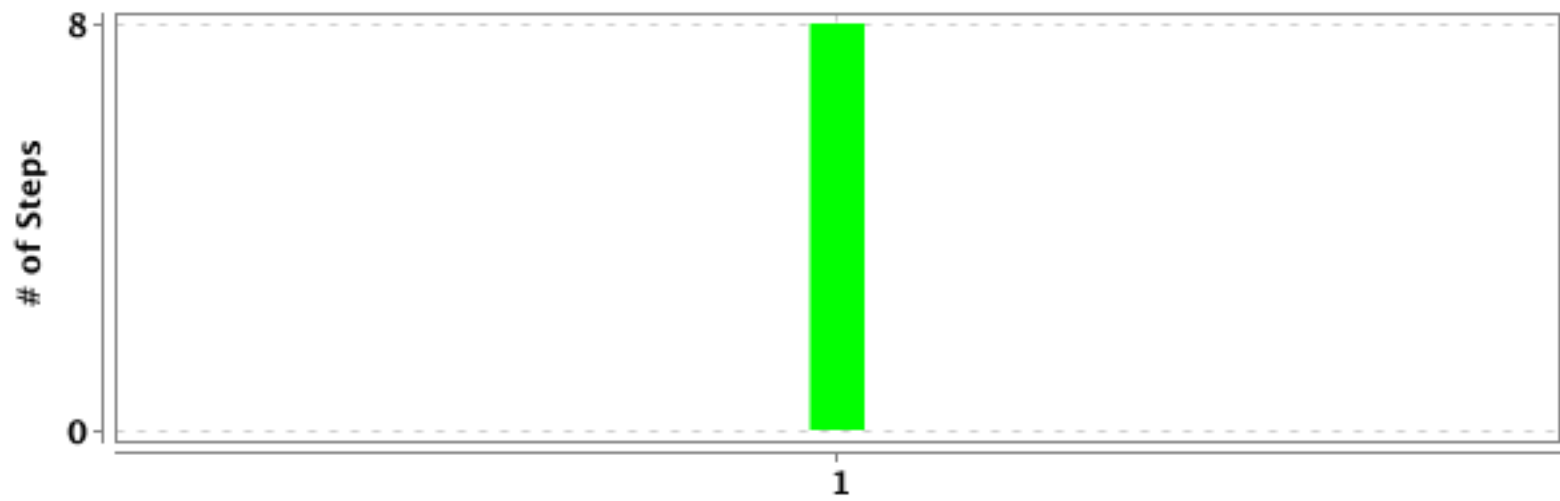
PASSED - 1
FAILED - 0
SKIPPED - 0

PASSED - 8
FAILED - 0
SKIPPED - 0



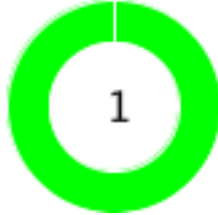



#	Feature Name	T	P	F	S	Duration
1	Customer Page feature	1	1	0	0	27.376 s

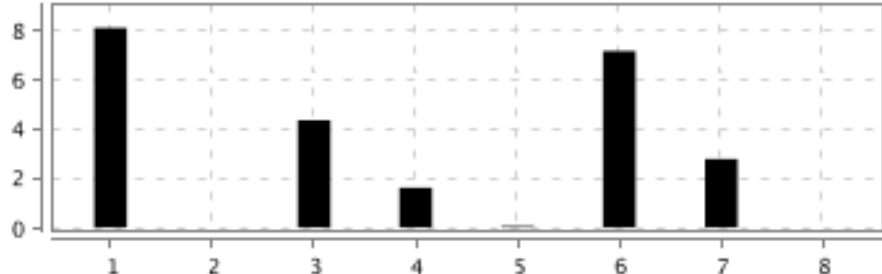



#	Feature Name	Scenario Name	T	P	F	S	Duration
1	<u>Customer Page feature</u>	<u>Customer Added Successfully</u>	8	8	0	0	27.368 s

(F)- Customer Page feature

PASSED	DURATION - 27.376 s	Scenarios		Steps	
/ 9:20:46.824 PM // 9:21:14.200 PM /		Total - 1		Total - 8	
		Pass - 1		Pass - 8	
		Fail - 0		Fail - 0	
		Skip - 0		Skip - 0	

(S)- Customer Added Successfully

<div>PASSED</div> <div>DURATION - 27.368 s</div>			<div>Steps</div> <div>Total - 8</div> <div>Pass - 8</div> <div>Fail - 0</div> <div>Skip - 0</div>	
/ 9:20:46.832 PM // 9:21:14.200 PM /				
Customer Page feature				

#	Step / Hook Details	Status	Duration	
1	Given user has already logged in to application	PASSED	8.076 s	
	username			password
	admin@yourstore.com			admin
2	And user is on Admin page	PASSED	0.007 s	
3	When user gets Customers section and clicks on Customers dropdown and clicks on Customers on the menu item	PASSED	4.345 s	
4	And user clicks on AddNew button	PASSED	1.609 s	
5	Then "Add a new customer" form is displayed	PASSED	0.057 s	
6	When user fills the form using excel sheet using "customerpage" and rownumber 0	PASSED	7.144 s	
7	And clicks on Save button	PASSED	2.776 s	
8	Then "The new customer has been added successfully." message is displayed	PASSED	0.001 s	