

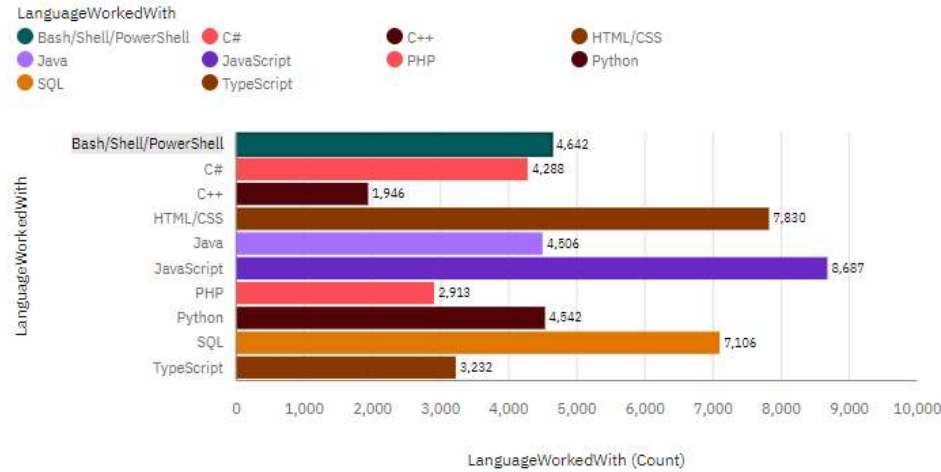
Current Technology Usage

Future Technology Trend

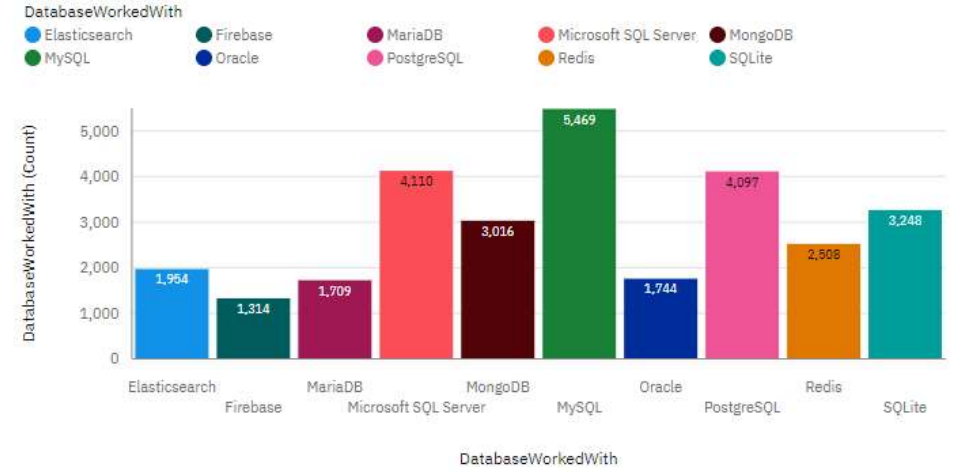
Demographics

+

Top 10 Languages Worked With



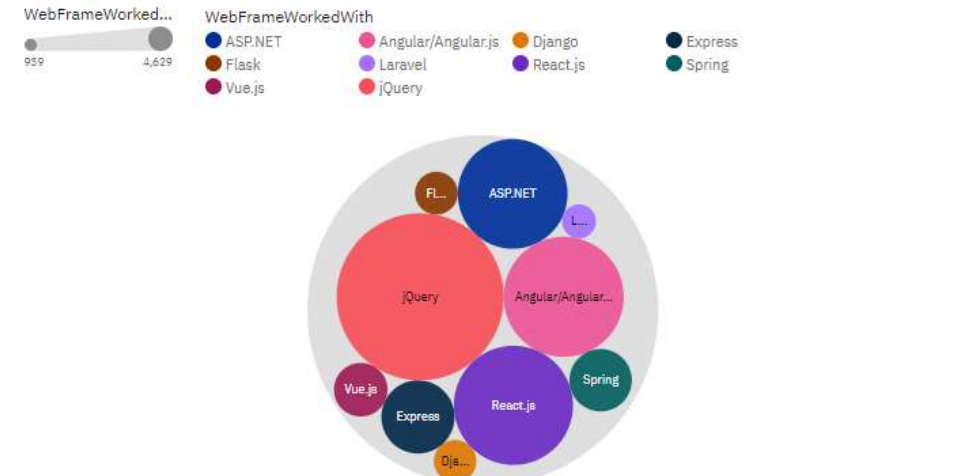
Top 10 Databases Worked With



Platform Worked With



Top 10 Web Frameworks Worked With



Current Technology Usage

Future Technology Trend

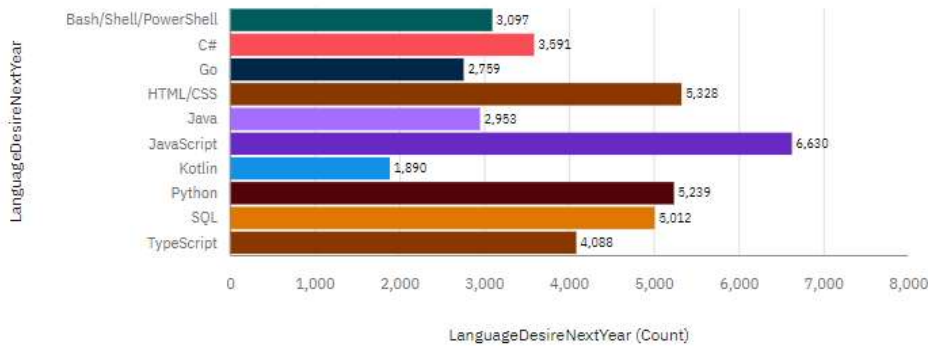
Demographics

+

Top 10 Language Desire Next Year



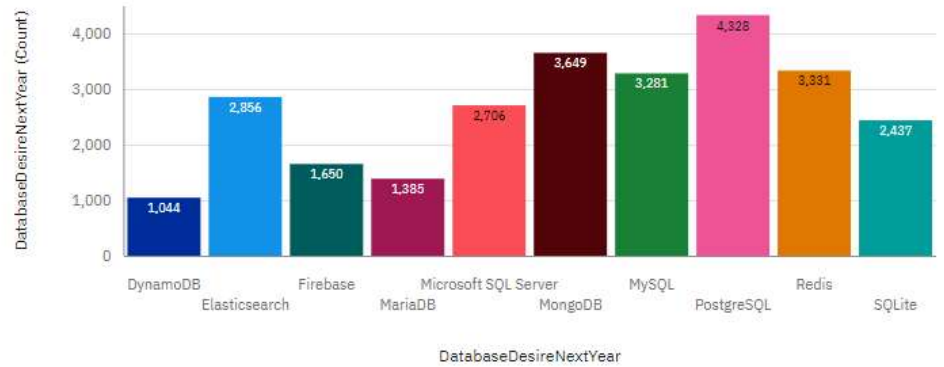
LanguageDesireNextYear





Top 10 Database Desire Next Year



DatabaseDesireNextYear



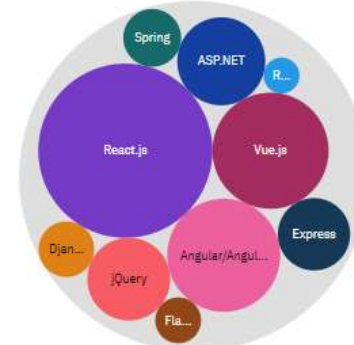
PlatformDesireNextYear hierarchy colored by PlatformDesireNextYear and sized by PlatformDesireNextYear



Top 10 WebFrame Desire Next Year



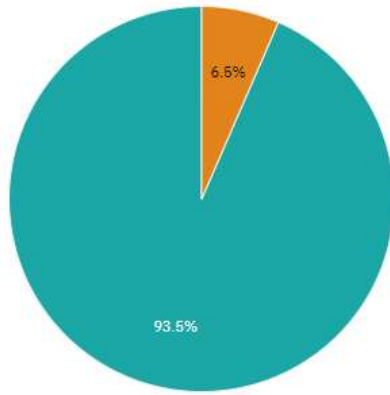
WebFrameDesireNextYear



Respondent by Gender

Gender

Woman Man



Respondent Count by Country



Country - Respondent

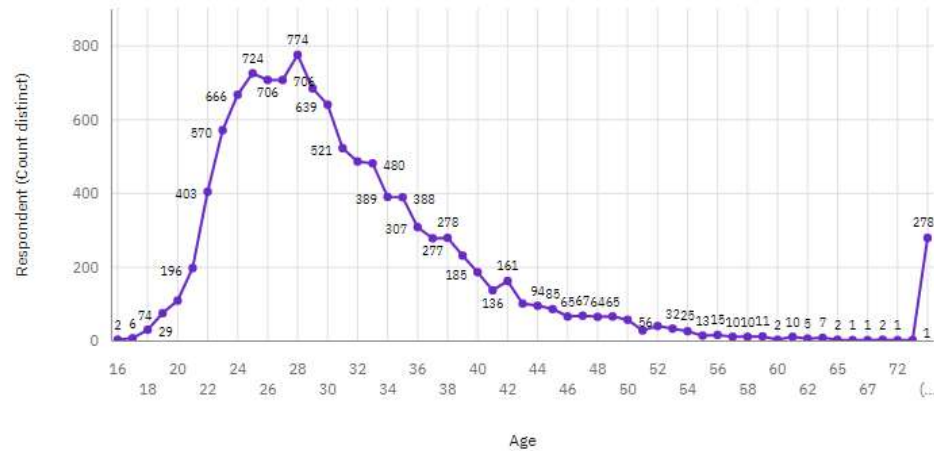
Country	Respondent Count
United Kingdom	16
Israel	24
United States	61
India	104
Argentina	147
Brazil	19
United States	39
Netherlands	62
Sweden	115
South Africa	159
United States	22
China	56
Philippines	71
Spain	116
Germany	173
United States	23
France	57
India	83
United States	126
United Arab Emirates	190



Respondent by Age



Respondent Count by Gender, classified by Formal Education Level



EdLevel

EdLevel	Count
(no value)	357
I never completed any formal edu...	412
Primary/elementary school	357
Some college/university study wit...	357
Associate degree	357
Master's degree (MA, MS, M.Eng.,...	357
Professional degree (JD, MD, etc.)	357
Bachelor's degree (BA, BS, B.Eng.,...	357
Other doctoral degree (Ph.D., Ed.D.,...	357
Secondary school (e.g. American ...	357

