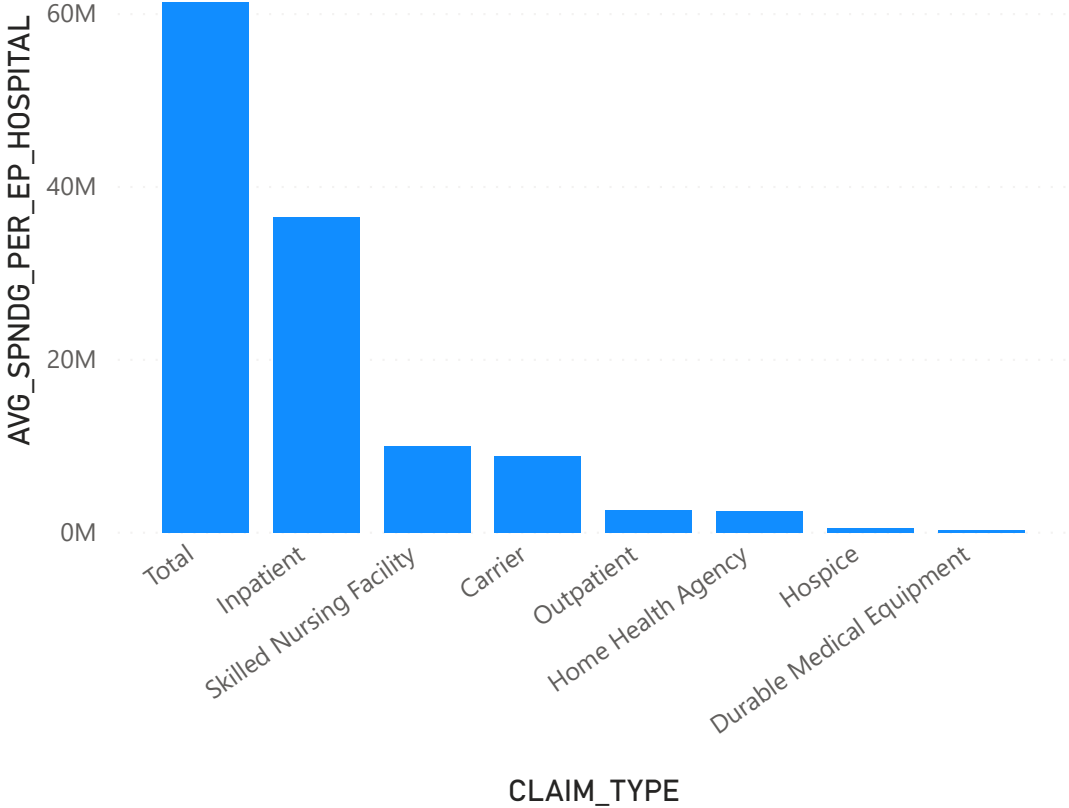
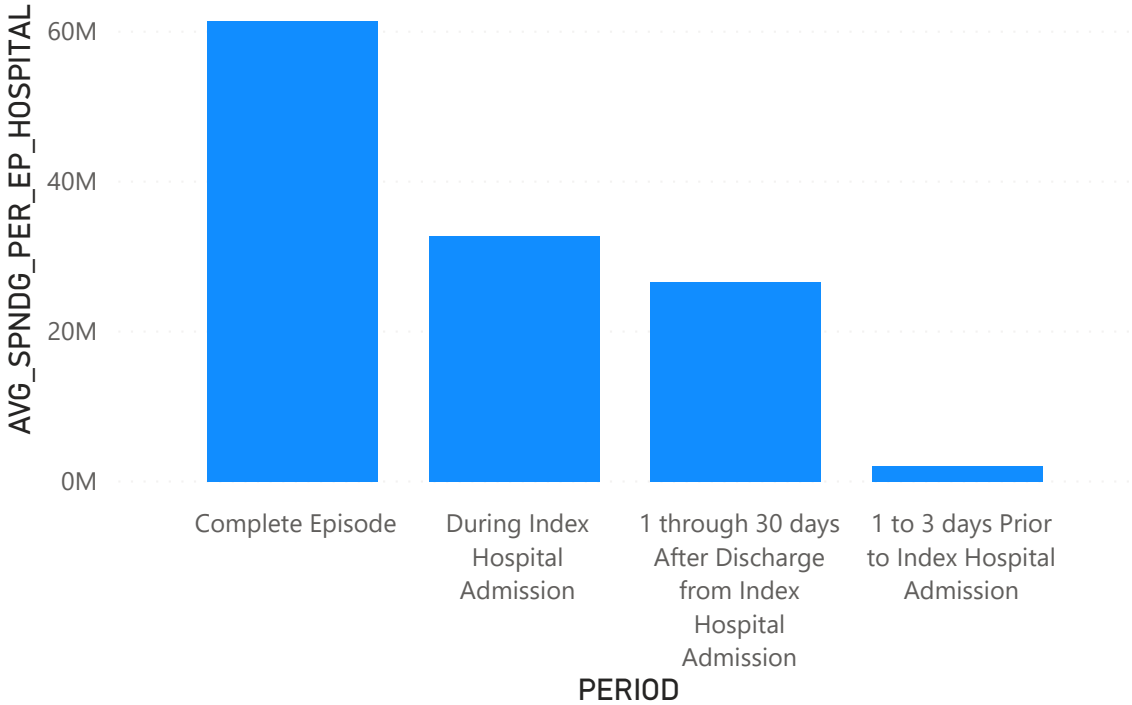


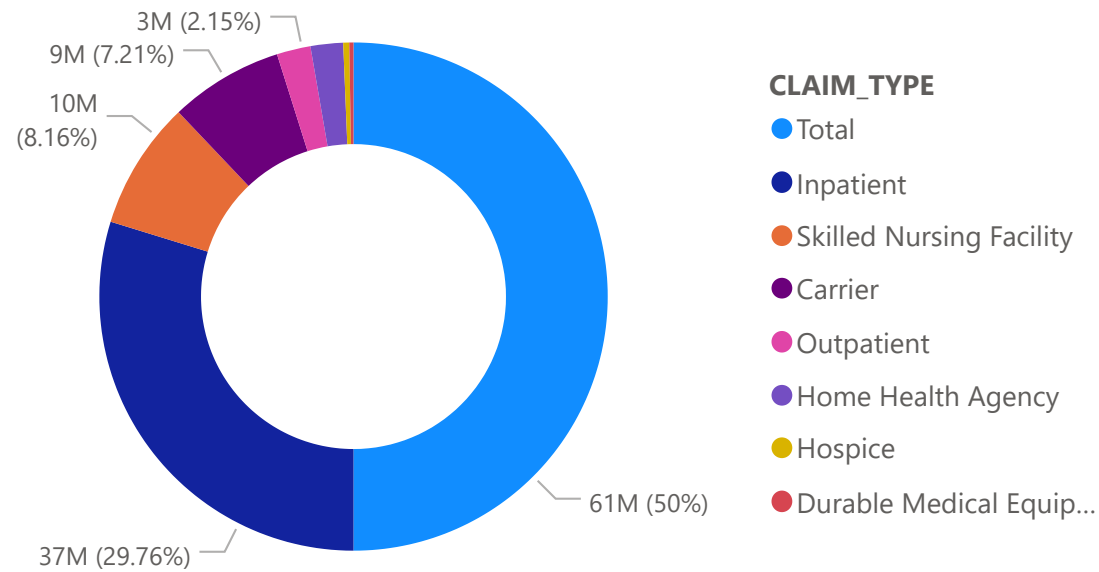
AVG\_SPNDG\_PER\_EP\_HOSPITAL by CLAIM\_TYPE



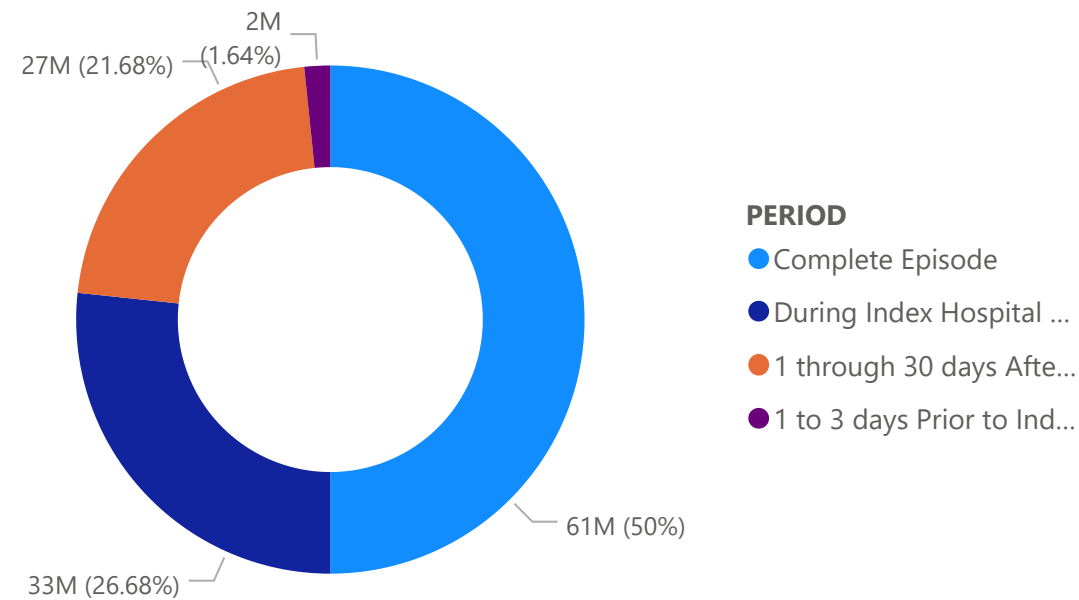
AVG\_SPNDG\_PER\_EP\_HOSPITAL by PERIOD



AVG\_SPNDG\_PER\_EP\_HOSPITAL by CLAIM\_TYPE



AVG\_SPNDG\_PER\_EP\_HOSPITAL by PERIOD



UNITED STATES

[Terms](#)

© 2019 HERE, © 2019 Microsoft Corporation

STATE	AVG_SPNDG_PER_EP_HO.
CA	~12M
NY	~11M
FL	~7M
TX	~6M
IL	~5M
PA	~4M
OH	~3.5M
IN	~3.2M
MI	~3.1M
VA	~3.0M
NC	~2.9M
SC	~2.8M
GA	~2.7M
LA	~2.6M
CO	~2.5M
UT	~2.4M
NM	~2.3M
WY	~2.2M
MT	~2.1M
ND	~2.0M
SD	~1.9M
NE	~1.8M
KS	~1.7M
OK	~1.6M
MO	~1.5M
WV	~1.4M
DE	~1.3M
MD	~1.2M
VA	~1.1M
NC	~1.0M
SC	~0.9M
GA	~0.8M
LA	~0.7M
CA	~0.6M
TX	~0.5M
IL	~0.4M
PA	~0.3M
OH	~0.2M
IN	~0.1M
MI	~0.05M
VA	~0.02M
NC	~0.01M
SC	~0.005M
GA	~0.002M
LA	~0.001M