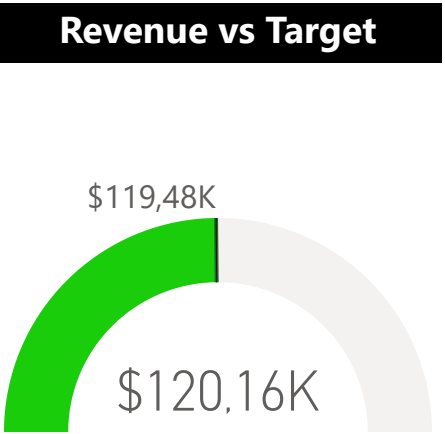
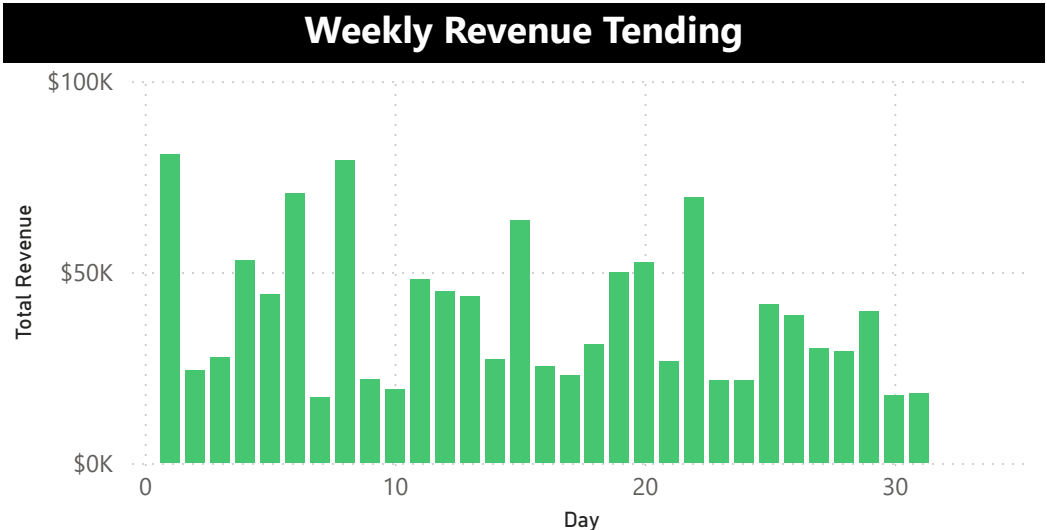
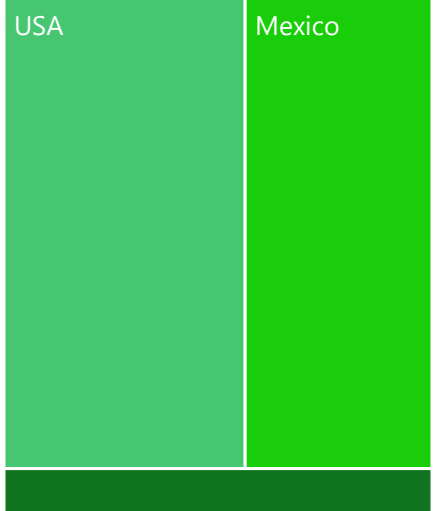
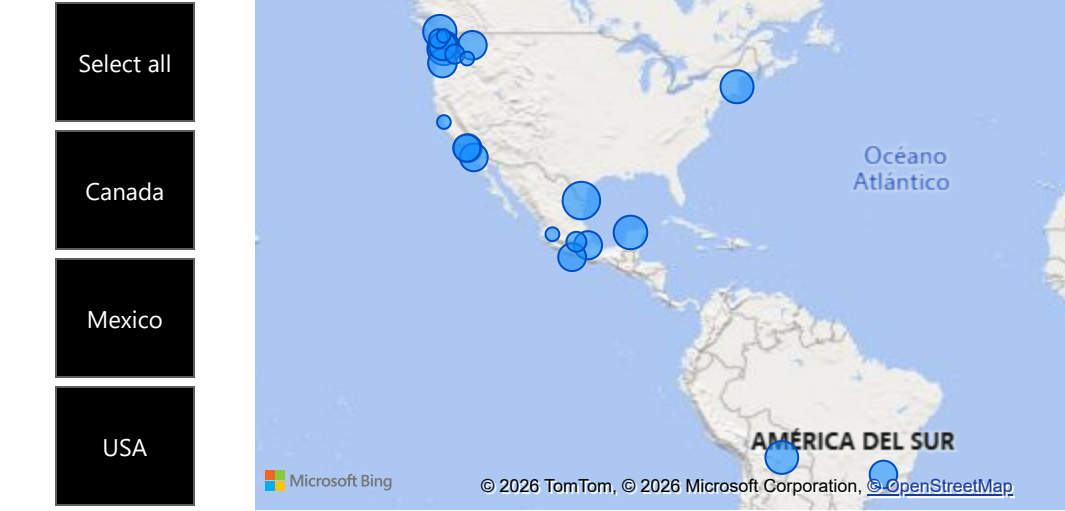



Product Brand	Total Transactions	Total Profit	Profit Margin	Return Rate
Better	2823	\$9.179,320	61,15 %	1,07 %
Just Right	2558	\$9.283,250	59,54 %	0,83 %
Pleasant	2564	\$10.186,880	60,18 %	0,92 %
Carlson	2564	\$10.533,970	61,20 %	0,97 %
Landslide	3270	\$10.646,930	58,65 %	0,98 %
Bravo	2484	\$11.026,630	59,15 %	0,82 %
PigTail	3467	\$11.617,250	60,68 %	1,04 %
CDR	3078	\$12.062,130	58,98 %	1,11 %
Plato	3352	\$12.748,370	63,55 %	1,06 %
BBB Best	3514	\$12.991,340	62,12 %	0,80 %
Golden	3550	\$13.255,620	58,72 %	0,88 %
Super	3618	\$13.868,070	60,59 %	0,96 %
Sunset	3953	\$14.018,030	60,45 %	1,03 %
Carrington	3891	\$14.882,970	59,52 %	0,78 %
Imagine	3634	\$15.102,460	61,40 %	1,06 %
Big Time	3816	\$15.560,090	60,20 %	1,05 %
Cormorant	3744	\$15.749,360	61,60 %	0,87 %
Fort West	4108	\$15.834,210	59,80 %	0,97 %
Red Wing	3870	\$15.869,530	59,36 %	1,06 %
Denny	3584	\$16.015,190	58,02 %	0,99 %
High Quality	3577	\$16.138,930	59,98 %	1,13 %
Fast	4097	\$16.468,760	61,03 %	1,07 %
Horatio	4195	\$17.736,810	58,42 %	1,26 %
Best Choice	4218	\$18.354,530	60,64 %	0,81 %
Nationeel	4408	\$18.616,820	60,44 %	1,18 %
Total	113668	\$449.626,650	59,94 %	1,00 %





 Portland hits 1000 sales in December!