

Analysis of HDB Prices

Filter HDB Resale Prices by Regions

Region:

Type to search in list

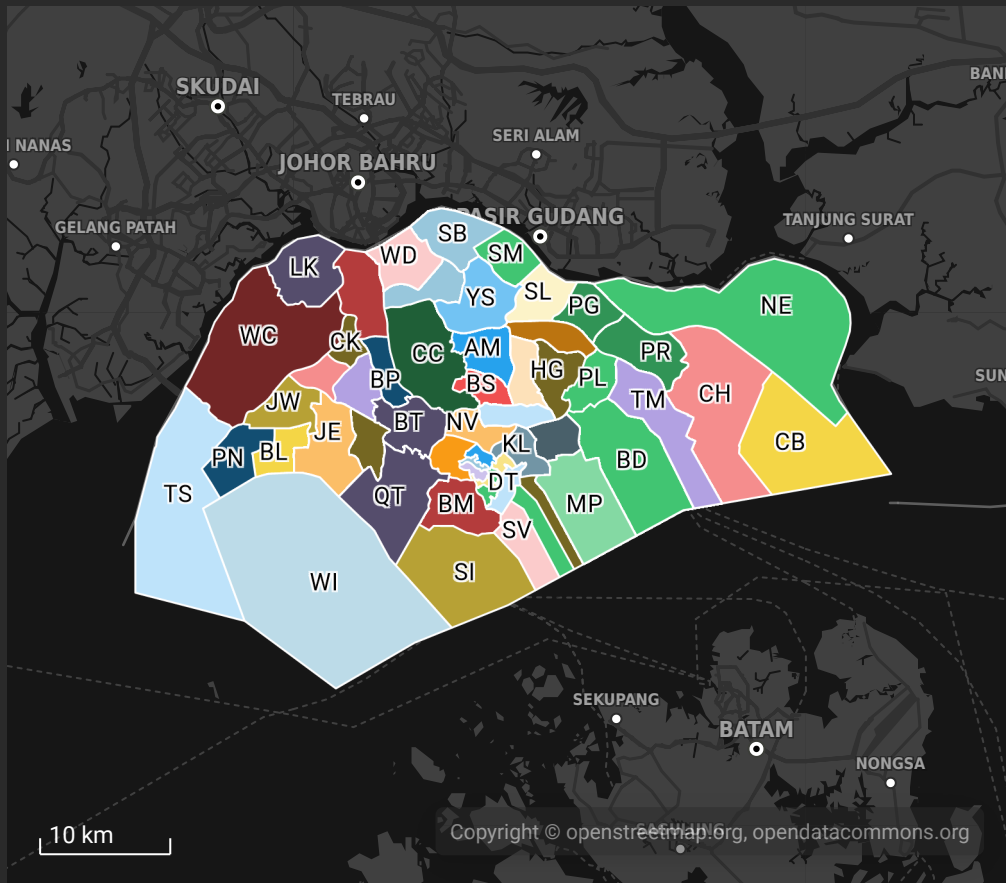


(All) 55 values

ANG MO KIO

BEDOK

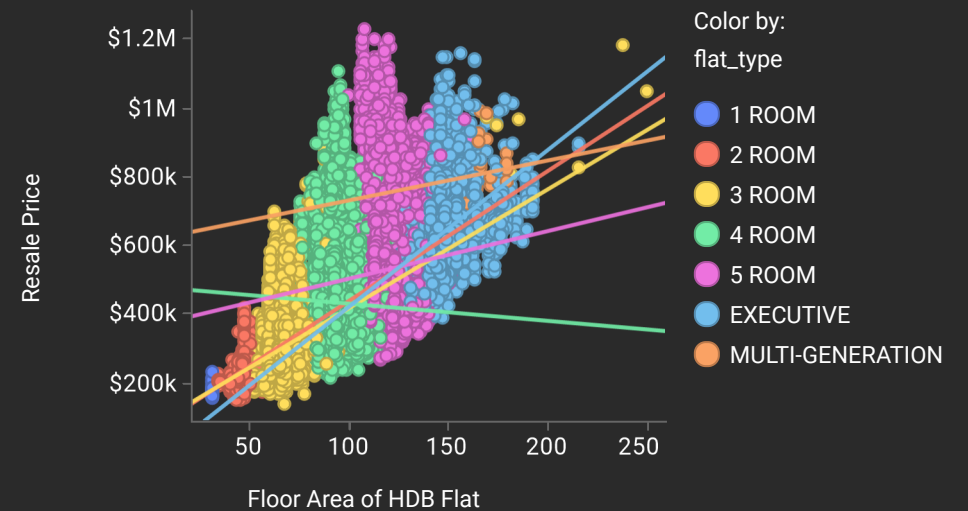
HDB Flat Regions



HDB Flat Resale Prices Table

| month | town | flat_type | resale_price | floor_area_sq. |
|---------|--------------|-----------|--------------|----------------|
| 2020-03 | DOWNTOWN ... | 5 ROOM | 1232000 | 10 |
| 2019-07 | KALLANG | 5 ROOM | 1205000 | 11 |
| 2019-08 | DOWNTOWN ... | 5 ROOM | 1200000 | 10 |
| 2019-04 | BUKIT MERAH | 5 ROOM | 1200000 | 11 |
| 2019-06 | DOWNTOWN ... | 5 ROOM | 1188000 | 10 |
| 2019-01 | KALLANG | 5 ROOM | 1185000 | 11 |
| 2018-09 | KALLANG | 3 ROOM | 1185000 | 23 |
| 2017-02 | BISHAN | 5 ROOM | 1180000 | 12 |
| 2019-05 | QUEENSTOWN | 5 ROOM | 1170000 | 11 |
| 2018-10 | DOWNTOWN ... | 5 ROOM | 1168000 | 10 |
| 2018-08 | TOA PAYOH | 5 ROOM | 1160888 | 11 |
| 2017-07 | QUEENSTOWN | EXECUTIVE | 1160000 | 15 |
| 2018-12 | BUKIT MERAH | 5 ROOM | 1150000 | 11 |
| 2018-12 | TOA PAYOH | 5 ROOM | 1150000 | 11 |


HDB Flat Resale Prices Trend



Analysis of HDB Prices

Valuation of Resal...

2007



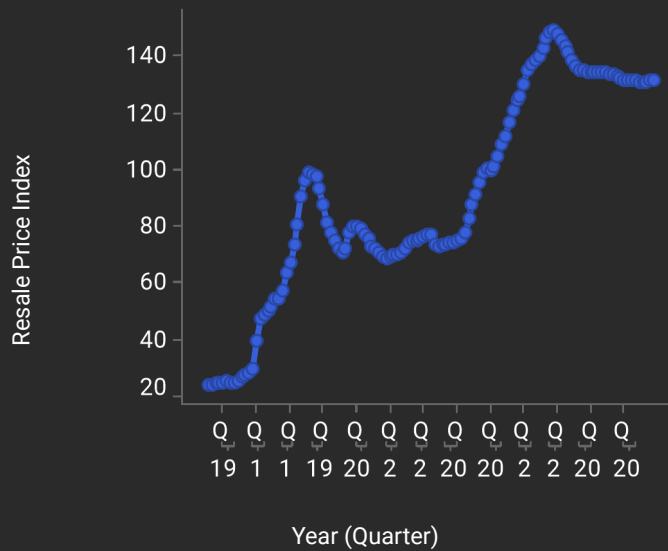
Type to search in list

(All) 12 values

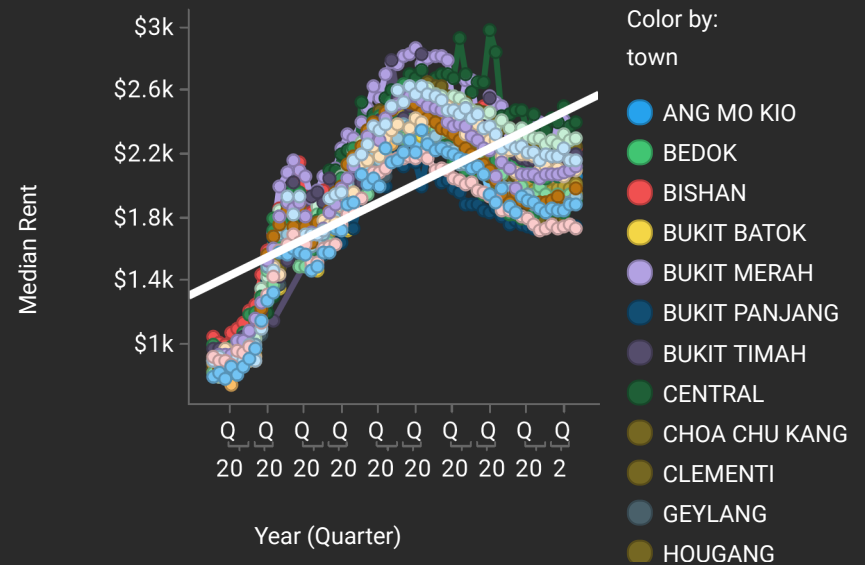
1-room
1-ROOM
2-room
2-ROOM
3-room
3-ROOM

- ☒ 2-room
☒ 3-room
☒ 4-room
☒ 5-room

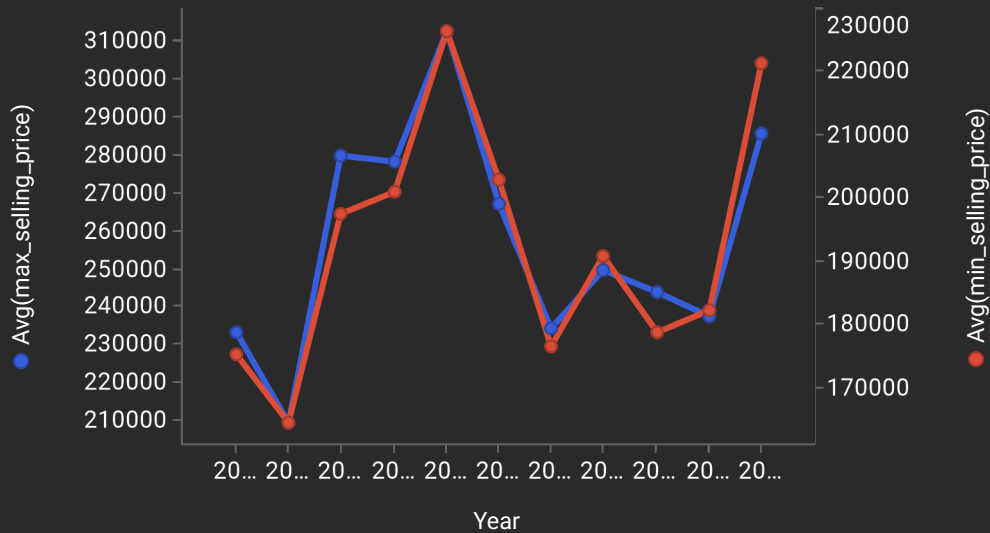
Resale Price Index by Year (Quarter)



Median Rent – Year (Quarter)



Prices of BTO Flats by Year



Median Resale Prices by Year (Quarter)

