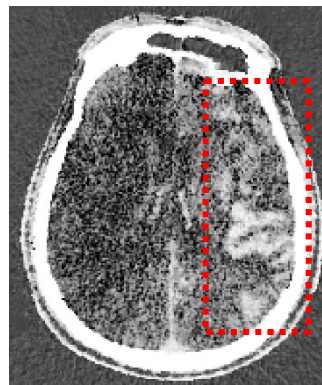
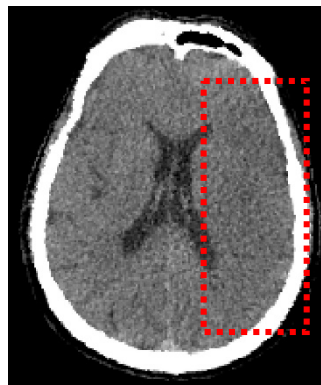
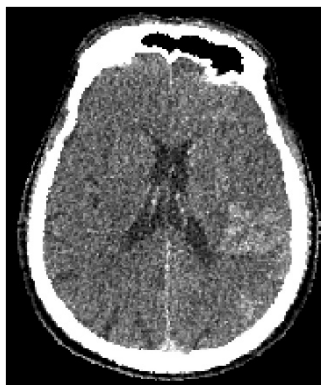


**Contrast  
extravasation**



**Hemorrhage**



120 kV

80 kV

140 kV

mixed 120 kV

VNC

IOM

**SECT**

**DECT**