

In this exam, the candidate is required to create your own eWallet Application in 3-5 days. You can:

- Use any programming language
- Use any database
- Use any UI / Front-End Framework
- Use any design and development patterns or any best practices with scalability in mind
- You can use dummy images and dummy OTP during onboarding
- Design is only a plus. No need to create the UI the same with the sample screens below.

The program shall have the following features:

- As a user, I want to be able to signup on the application. **(Onboarding)**
- As a user, I want to be able to login using the registered details nominated during onboarding. **(Authentication)**
- As a user, I want to be able to see the dashboard of my eWallet after successfully logging in. **(Dashboard)**

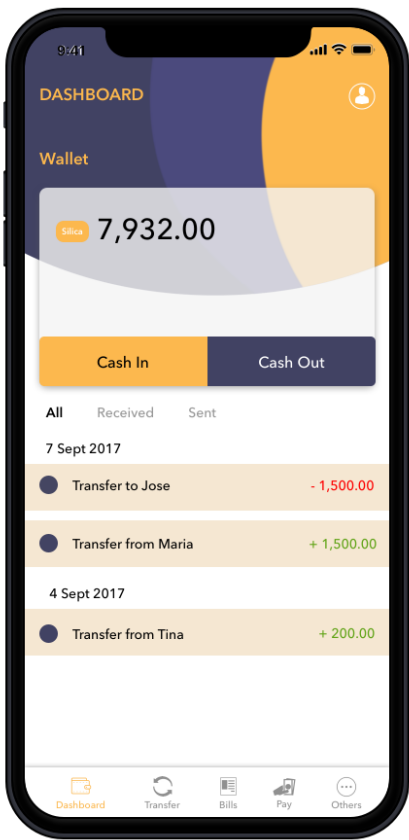
Guide

Sample Screens

Login Page



Dashboard



Onboarding

9:41

GETTING TO KNOW YOU

Please check if we get everything right.
If we missed some, kindly correct and
add its necessary.

First Name

Middle Name

Last Name

Date of Birth

Place of Birth

Submit

9:41

GETTING TO KNOW YOU

We also need to know your address
as part of the banking requirements.

PLEASE PROVIDE INFO BELOW

Street Address

Barangay

City/Town

Province

Zip Code

Country
Philippines

☐ Same as permanent address

Submit

9:41

HOW DO YOU EARN YOUR MONEY?

We're required to ask this from you.
Please indicate your source of funds.
Don't worry we'll keep this
confidential too.

Nature of work

TIN

SSS/GSIS

Submit

9:41

LET'S SEE YOUR ID!

We need to put a name to the
face. Please take a photo of your Valid Id.
Make sure the ID fits in the
outline.

[See the full list of Valid Ids](#)



Here you go

9:41

LET'S TAKE A SELFIE!

We need your photo to properly
identify you. Align your face into the
square and insure that there is
adequate lighting on your face
(dont blink).





Photo Snapped!

9:41

WELCOME TO



Glad you decided to Join Us.
To get you started, we just need you
to fill out some stuff.

Email Address

*Please make sure you input you correct email address. You will
use this to login when you're verified.*

Mobile Number

*Please make sure you input you correct mobile number
because we'll send you all the notifis about your account to this
number.*

Password

*Must include letter
Must include number
Must be 8-15 characters*

Confirm Password

Submit

9:41

<

VERIFY YOUR MOBILE NUMBER

We need ti make sure that this is your mobile number. You'll get an OTP via SMS. Please that below.

Didn't received your OTP?

9:41

<

ALMOST DONE!

Kindly check if we got everything right. You can go back if you want to change anything.

DRIVER LICENSE

First Name

Middle Name

Last Name

Date of Birth

9:41

TIN

SSS/GSIS

Street Address

Barangay

City/Town

Province

Zip Code

111222

Country

Philippines

Source of Income

Employer Name

Confirm