

Florence-2: Advancing a Unified Representation for a Variety of Vision Tasks

Bin Xiao[†] Haiping Wu^{*} Weijian Xu^{*} Xiyang Dai Houdong Hu
Yumao Lu Michael Zeng Ce Liu[‡] Lu Yuan[‡]

[†]project lead ^{*}equal contribution [‡]directional lead

Azure AI, Microsoft

Abstract

We introduce Florence-2, a novel vision foundation model with a unified, prompt-based representation for a variety of computer vision and vision-language tasks. While existing large vision models excel in transfer learning, they struggle to perform a diversity of tasks with simple instructions, a capability that implies handling the complexity of various spatial hierarchy and semantic granularity. Florence-2 was designed to take text-prompt as task instructions and generate desirable results in text forms, whether it be captioning, object detection, grounding or segmentation. This multi-task learning setup demands large-scale, high-quality annotated data. To this end, we co-developed FLD-5B that consists of 5.4 billion comprehensive visual annotations on 126 million images, using an iterative strategy of automated image annotation and model refinement. We adopted a sequence-to-sequence structure to train Florence-2 to perform versatile and comprehensive vision tasks. Extensive evaluations on numerous tasks demonstrated Florence-2 to be a strong vision foundation model contender with unprecedented zero-shot and fine-tuning capabilities.

1. Introduction

In the realm of Artificial General Intelligence (AGI) systems, there has been a notable shift towards utilizing pre-trained, versatile representations, acknowledged for task-agnostic benefits across diverse applications. This trend is evident in natural language processing (NLP), where advanced models [5, 6, 19, 43, 65, 66] show adaptability with comprehensive knowledge spanning various domains and tasks with simple instructions. The success of NLP motivates a parallel approach in computer vision.

Universal representation for diverse vision-related tasks presents unique challenges, notably the need for comprehensive perceptual abilities. Unlike NLP, which deals

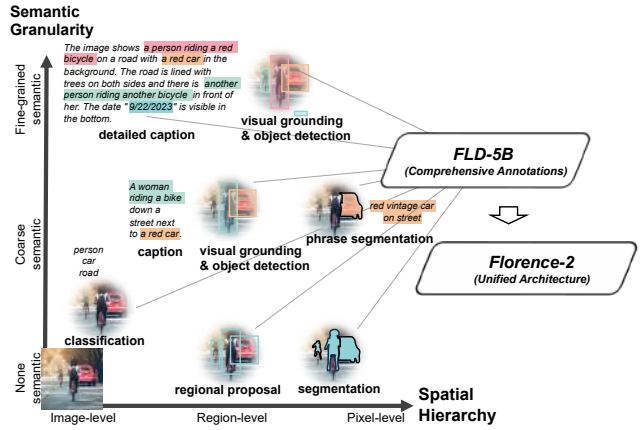


Figure 1. We aim to build a vision foundation model to enable extensive perception capabilities including spatial hierarchy and semantic granularity. To achieve this, a single unified model **Florence-2** is pre-trained on our **FLD-5B** dataset encompassing a total of 5.4B comprehensive annotations across 126M images, which are collected by our Florence data engine.

mainly with text, computer vision requires handling intricate visual data like object location, masked contours, and attributes. Attaining universal representation in computer vision demands adept management of a spectrum of complex tasks, organized two-dimensionally as illustrated in Figure 1:

- **Spatial Hierarchy:** The model must discern spatial details across varying scales, understanding image-level concepts and fine-grained pixel specifics. Accommodating the intricate spatial hierarchy within vision demands the model’s proficiency in handling diverse levels of granularity.
- **Semantic Granularity:** Universal representation in computer vision should span a spectrum of semantic granularity. The model transitions from high-level captions to nuanced descriptions, enabling versatile understanding for diverse applications.

This pursuit is characterized by distinctiveness and substantial challenges. A key hurdle is the scarcity of *comprehensive visual annotations*, hindering the development of a foundational model capable of capturing the intricate nuances of spatial hierarchy and semantic granularity. Existing datasets, such as ImageNet [18], COCO [48], and Flickr30k Entities [61], tailored for specialized applications, are extensively labeled by humans. To overcome this constraint, it is imperative to generate extensive annotations for each image on a larger scale.

Another challenge is the absence of a *unified pre-training framework with a singular network architecture* that seamlessly integrates spatial hierarchy and semantic granularity in computer vision. Traditional models excel in tasks like object detection [26, 97], semantic segmentation [16, 82], and image captioning [45, 78] with task-specific design. However, it is essential to develop a comprehensive, unified model that is capable of adapting across various vision tasks in a task-agnostic manner, even accommodating new tasks with minimal or no task-specific fine-tuning.

The model *Florence* [95] pioneers the integration of spatial, temporal, and multi-modal aspects in computer vision through unified pre-training and network architecture. The first evolutionary version [95] excels in transfer learning via pre-training with noisy text-image pairs and task-specific fine-tuning using specialized adapters. However, it relies on large task-specific datasets and adapters, leaving gaps in addressing the above dual key challenges.

In this paper, we introduce *Florence-2*, a universal backbone achieved through multitask learning with extensive visual annotations. This results in a unified, prompt-based representation for diverse vision tasks, effectively addressing the challenges of limited comprehensive data and the absence of a unified architecture.

Multitask learning necessitates large-scale, high-quality annotated data. Our data engine, instead of relying on labor-intensive manual annotation, autonomously generates a comprehensive visual dataset called *FLD-5B*, encompassing a total of 5.4B annotations for 126M images. This engine consists of two efficient processing modules. The first module uses specialized models to collaboratively and autonomously annotate images, moving away from the traditional single and manual annotation approach. Multiple models work together to reach a consensus, reminiscent of the wisdom of crowds concept [33, 80, 89], ensuring a more reliable and unbiased image understanding. The second module iteratively refines and filters these automated annotations using well-trained foundational models.

By utilizing this extensive dataset, our model employs a sequence-to-sequence (seq2seq) architecture [17, 19, 66, 76], which integrates an image encoder and a multi-modality encoder-decoder. This design accommodates a spectrum of

vision tasks without the need for task-specific architectural modifications, aligning with the ethos of the NLP community for versatile model development with a consistent underlying structure. All annotations in the dataset *FLD-5B*, are uniformly standardized into textual outputs, facilitating a unified multi-task learning approach with consistent optimization with the same loss function as the objective. The outcome is a versatile vision foundation model, *Florence-2*, capable of performing a variety of tasks, such as object detection, captioning, and grounding, all within a single model governed by a uniform set of parameters. Task activation is achieved through textual prompts, reflecting the approach used by Large Language Models (LLMs) [65].

Our approach attains a universal representation, demonstrating broad applicability across various visual tasks. Key results include:

- As a versatile vision foundation model, *Florence-2* achieves new state-of-the-art zero-shot performance in tasks such as captioning on COCO [48], visual grounding on Flickr30k [61], and referring expression comprehension on RefCOCO+/g [31, 56, 93].
- After fine-tuning with public human-annotated data, *Florence-2*, despite its compact size, competes with larger specialist models. Notably, the fine-tuned *Florence-2* establishes new state-of-the-art results on the benchmarks on RefCOCO+/g.
- The pre-trained *Florence-2* backbone enhances performance on downstream tasks, *e.g.* COCO object detection and instance segmentation, and ADE20K semantic segmentation, surpassing both supervised and self-supervised models. Compared to pre-trained models on ImageNet, ours improves training efficiency by 4× and achieves substantial improvements of 6.9, 5.5, and 5.9 points on COCO [48] and ADE20K [98] datasets, using Mask-RCNN [26], DINO [97], and UperNet [82] frameworks respectively.

2. Rethinking Vision Model Pre-training

In pursuit of a versatile vision foundation model, we revisit three predominant pre-training paradigms: supervised (*e.g.*, ImageNet classification [18]), self-supervised (*e.g.*, SimCLR [9], MoCo [25], BEiT [4], MAE [24]), and weakly supervised (*e.g.*, CLIP [64], Florence [95], SAM [32]). Each paradigm captures unique aspects of visual data but is inherently limited by the constraints of single-task learning frameworks. Supervised pre-training excels in object recognition but lacks adaptability [38]; self-supervised algorithms reveal intricate features but may overemphasize certain attributes [8]; weakly supervised methods leverage unstructured textual annotations but yield only image-level understanding [64]. To build a unified vision foundation model suitable for various applications, we must explore

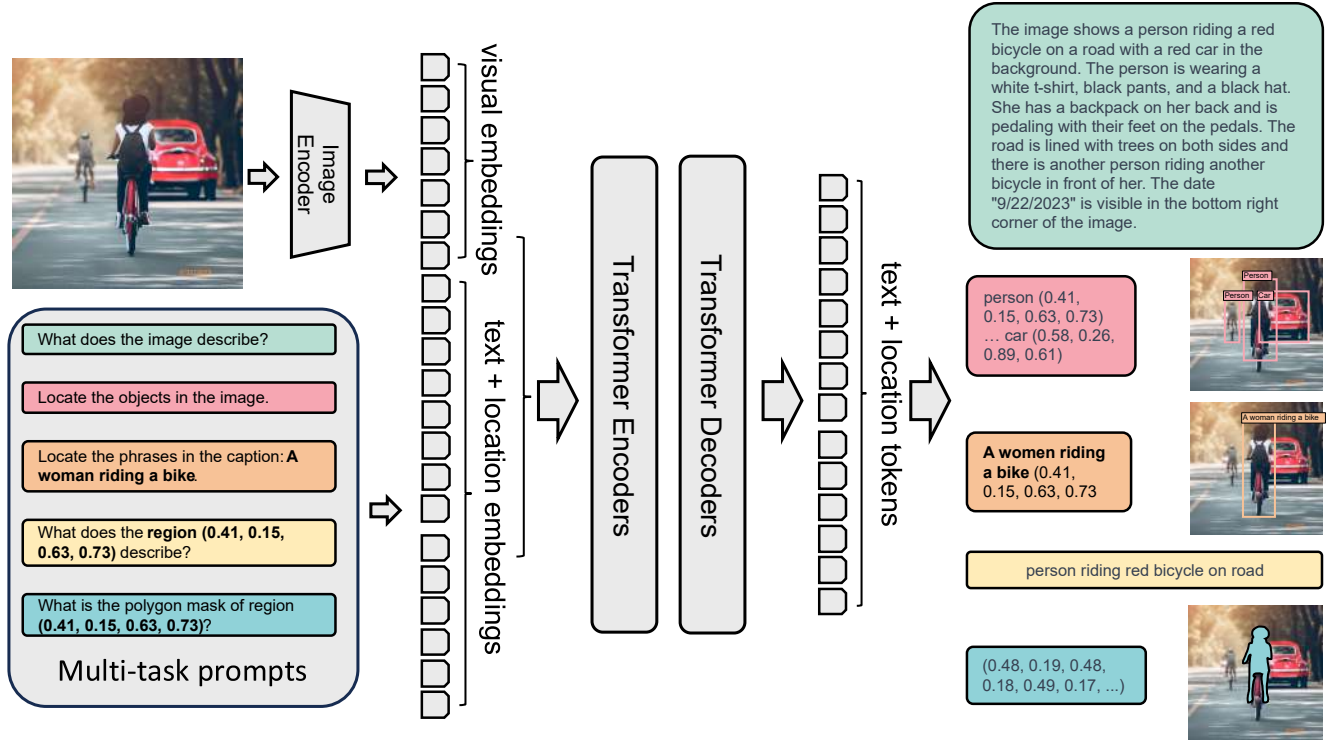


Figure 2. *Florence-2* consists of an image encoder and standard multi-modality encoder-decoder. We train *Florence-2* on our *FLD-5B* data in a unified multitask learning paradigm, resulting in a generalist vision foundation model, which can perform various vision tasks.

innovative pre-training strategies that overcome single-task limitations and integrate both textual and visual semantics.

Image understanding necessitates capturing multiple levels of granularity, from global semantics to local details, and comprehending spatial relationships between objects and entities in their semantic context. To address these core aspects of image understanding, our approach incorporates a diverse set of annotations, effectively capturing visual understanding nuances and bridging the gap between vision and language understanding.

2.1. Comprehensive Multitask Learning

To develop a versatile vision foundation model, we formulate a range of multitask learning objectives, each tailored to address specific aspects of visual comprehension. These objectives align with our predefined criteria: spatial hierarchy and semantic granularity, inspired by recent research on multitask learning [2, 12, 14, 15, 55, 79]. Our multitask learning approach incorporates three distinct learning objectives, each addressing a different level of granularity and semantic understanding:

- **Image-level understanding** tasks capture high-level semantics and foster a comprehensive understanding of images through linguistic descriptions [13, 18, 34, 91]. They enable the model to comprehend the overall

context of an image and grasp semantic relationships and contextual nuances in the language domain. Exemplar tasks include image classification, captioning, and visual question answering.

- **Region/pixel-level recognition** tasks facilitate detailed object and entity localization within images, capturing relationships between objects and their spatial context. Tasks include object detection, segmentation, and referring expression comprehension.
- **Fine-grained visual-semantic alignment** tasks require fine-grained understanding of both text and image. It involves locating the image regions that correspond to the text phrases, such as objects, attributes, or relations. These tasks challenge the ability to capture the local details of visual entities and their semantic contexts, as well as the interactions between textual and visual elements.

By combining these three learning objectives in a multitask learning framework, our foundation model learns to handle different levels of detail and semantic understanding. This strategic alignment enables our model to deal with various spatial details, distinguish levels of detail in understanding, and go beyond surface-level recognition—ultimately learning a universal representation for vision understanding.

3. Model

We present the foundation model *Florence-2*, designed for universal representation learning, capable of handling various vision tasks with a single set of weights and a unified architecture. As depicted in Figure 2, *Florence-2* employs a sequence-to-sequence learning paradigm [77], integrating all tasks, described in Section 2, under a common language modeling objective. The model takes images coupled with task-prompt as task instructions, and generates the desirable results in text forms. It uses a vision encoder to convert images into visual token embeddings, which are then concatenated with text embeddings and processed by a transformer-based multi-modal encoder-decoder to generate the response. In the following sections, we will provide a detailed explanation of each model component.

Task formulation. We adopt a sequence-to-sequence framework [10, 15, 55, 77] to address various vision tasks in a unified manner. As shown in Table 13, we formulate each task as a translation problem: Given an input image and a task-specific prompt, we generate the corresponding output response. Depending on the task, the prompt and response can be either text or region:

- **Text:** When the prompt or answer is plain text without special formatting, we maintain it in our final sequence-to-sequence format.
- **Region:** For region-specific tasks, we add location tokens to the tokenizer’s vocabulary list, representing quantized coordinates. We create 1,000 bins, similar to [10, 11, 55, 79], and represent regions using formats tailored to task requirements:
 - **Box representation** (x_0, y_0, x_1, y_1) : Utilized in tasks such as object detection and dense region captioning, with location tokens corresponding to the box coordinates. The location tokens are the coordinates of the top-left and bottom-right corners of the box.
 - **Quad box representation** $(x_0, y_0, \dots, x_3, y_3)$: For text detection and recognition tasks, using location tokens for each coordinate of the quadrilateral enclosing the text. The location tokens are the coordinates of each corner of the quad box, starting from the top-left and going clockwise.
 - **Polygon Representation** $(x_0, y_0, \dots, x_n, y_n)$: For referring segmentation tasks, with location tokens representing the vertices of the polygon. The location tokens are the coordinates of the vertices of the polygon, in clockwise order.

By extending the tokenizer’s vocabulary to include location tokens, we enable the model to process region-specific

information in a unified learning format. This eliminates the need to design task-specific heads for different tasks and allows for a more data-centric approach.

Vision encoder. We employ DaViT [20] as the vision encoder. It processes an input image $\mathbf{I} \in \mathbb{R}^{H \times W \times 3}$ (with H and W denoting height and width, respectively) into flattened visual token embeddings $\mathbf{V} \in \mathbb{R}^{N_v \times D_v}$, where N_v and D_v represent the number and dimensionality of vision tokens, respectively.

Multi-modality encoder decoder. We use a standard encoder-decoder transformer architecture to process visual and language token embeddings. We first obtain prompt text embeddings $\mathbf{T}_{prompt} \in \mathbb{R}^{N_t \times D}$ using our extended language tokenizer and word embedding layer [43]. Then, we concatenate vision token embeddings with prompt embeddings to form the multi-modality encoder module input, $\mathbf{X} = [\mathbf{V}', \mathbf{T}_{prompt}]$, where $\mathbf{V}' \in \mathbb{R}^{N_v \times D}$ is obtained by applying a linear projection and LayerNorm layer [3] to \mathbf{V} for dimensionality alignment.

Optimization objective. Given the input x combined from the image and the prompt, and the target y , we use the standard language modeling with cross-entropy loss for all the tasks.

$$\mathcal{L} = - \sum_{i=1}^{|y|} \log P_{\theta}(y_i | y_{<i}, x), \quad (1)$$

where θ are the network parameters, $|y|$ is the number of target tokens.

4. Data Engine

To train our *Florence-2* model, we require a comprehensive, large-scale, high-quality multitask dataset encompassing various image data aspects. Given the scarcity of such data, we have developed a new multitask image dataset. This dataset *FLD-5B* includes **126M** images, **500M** text annotations, and **1.3B** text-region annotations, and **3.6B** text-phrase-region annotations across different tasks. We extensively explain our data collection and annotation procedures, encompassing adaptations for various annotation types. The data engine pipeline, shown in Figure 3, will be discussed in subsequent sections.

4.1. Image Collection

We construct our data by gathering a diverse collection of images from various sources. We begin with the identification of three key tasks that act as primary sources for our image corpus: image classification, object detection, and image captioning. Consequently, we curate and combine five distinct datasets originating from the aforementioned tasks: ImageNet-22k [18], Object 365 [70], Open Images [40], Conceptual Captions [71], and LAION [68]

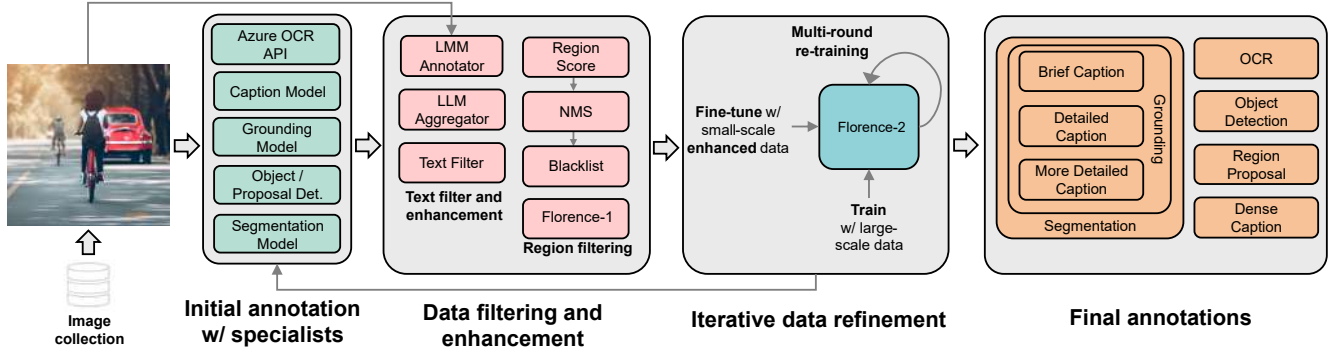


Figure 3. **Florence-2 data engine** consists of three essential phrases: (1) initial annotation employing specialist models, (2) data filtering to correct errors and remove irrelevant annotations, and (3) an iterative process for data refinement. Our final dataset (**FLD-5B**) of over **5B** annotations contains **126M** images, **500M** text annotations, **1.3B** region-text annotations, and **3.6B** text-phrase-region annotations.

filtered by [45]. This combination results in a dataset of 126 million images in total.

4.2. Data Annotation

Our primary objective is to generate comprehensive annotations that can support multitask learning effectively. Accordingly, our annotation endeavors span a comprehensive range of tasks, encapsulated within three discrete annotation categories: *text*, *region-text* pairs, and *text-phrase-region* triplets, which is illustrated in Figure 4. The data annotation workflow consists of three essential phases, each of which ensures the accuracy and quality of the annotations: (1) initial annotation employing specialist models, (2) data filtering to correct errors and remove irrelevant annotations, and (3) an iterative process for data refinement.

Initial annotation with specialist models. To initiate the annotation process for each annotation type, we employ synthetic labels obtained from specialist models. These specialist models are a combination of offline models trained on a diverse range of publicly available datasets and online services hosted on cloud platforms. They are specifically tailored to excel in annotating their respective annotation types.

It is worth noting that certain image datasets may already contain partial annotations for some annotation types. For instance, the Object 365 [70] dataset already includes human-annotated bounding boxes and corresponding categories as region-text annotations. In such cases, we merge the pre-existing annotations with the synthetic labels generated by the specialist models. This approach enhances the coverage and diversity of the annotations.

Moreover, specific annotations, such as detailed descriptions in the text annotation type, are represented by datasets of a considerably small size. This inherently poses challenges in obtaining high-performance specialist models. Consequently, we opt to omit these tasks during the initial annotation phase. Annotations for these tasks are generated

later during the iterative data refinement process.

In summation, through the rigorous initial annotation procedures, we ensure that the aggregated dataset of 126 million images is comprehensively labeled across the majority of annotation types.

Data filtering and enhancement. The initial annotations obtained from the specialist models, while comprehensive, are susceptible to noise and imprecision. In response to this challenge, we have implemented a multifaceted filtering process to refine and eliminate undesired annotations. Our general filtering protocol mainly focuses on two data types in the annotations: text and region data.

First, pertaining to textual annotations, we are inspired by DiHT [63] and develop a parsing tool based on SpaCy [28] to extract objects, attributes, and actions. We filter out texts containing excessive objects, as they tend to introduce noise and may not accurately reflect the actual content in the corresponding images. Additionally, we assess the complexity of the actions and objects by measuring their degree of node in the dependency parsing tree. We retain texts with a certain minimum action and object complexity to ensure the richness of visual concepts in the images.

Second, in relation to the region annotations, specifically bounding boxes, we remove the noisy boxes under a confidence score threshold. Complementing this, we also employ non-maximum suppression to reduce redundant or overlapping bounding boxes.

Iterative data refinement. Using our filtered initial annotations, we trained a multitask model that processes sequences of data. Upon evaluating this model against our training images, we discerned a marked enhancement in its predictions, particularly in instances where original labels were marred by inaccuracies or extraneous noise, such as in alt-texts. Motivated by these findings, we integrated these updated annotations with our original ones and subjected the model to another training iteration. This cyclical re-

finement process incrementally improves the quality of our training dataset.

In the case of tasks we initially bypassed due to insufficient data for the training of a robust specialist model, we leveraged the iteratively trained model for pre-training purposes. Subsequent fine-tuning of this pre-trained model with the sparse dataset showcased superior performance compared to a model trained from scratch on the same data. Thus, we harness the fine-tuned model as a specialist for annotating our expansive dataset comprising 126 million images, ensuring comprehensive annotation coverage.

4.3. Annotation-specific Variations

In Section 4.2, we introduce our general annotation workflow. This section delves into each annotation type and the corresponding variations of the annotation procedure.

Text. Text annotations categorize images using three types of granularities: brief, detailed, and more detailed. The brief text includes only one sentence that demonstrates the most salient objects and activities, which is similar to COCO caption [13]. In contrast, the detailed text and more detailed text contain multiple sentences that describe the image with richer objects, attributes, and actions.

For the brief text, a *Florence-2* model is trained as the specialist on publicly available image caption and image-text datasets, creating an image-to-text model for initial annotations. Iterative refinement is used to minimize noise in these texts. For the detailed text, prompts including existing image annotations like the brief text and region-text annotations, are fed to large language models (LLMs) or large multimodal models (LMMs) to generate comprehensive descriptions. Due to the high cost of the large models, only a small set of detailed text and more detailed text are generated. These are used to fine-tune the caption specialist, developing a detailed description specialist for further annotations.

Region-text pairs. The region-text pairs provide descriptive textual annotation for semantic regions in the image. Semantic regions include regions of visual objects as well as text regions. The region is represented by a tight bounding box surrounds the region. Moreover, each region can be annotated with varying degrees of granularity, including phrases and sentences, that contribute to a richer understanding of the region.

Region-text pairs are annotated differently for text regions and visual object regions. Text regions are labeled using Azure AI Services’ OCR API [1], while visual objects are initially annotated with a DINO object detector [97] trained on public datasets. Data filtering, including confidence thresholding and non-maximum suppression, removes noisy boxes. Textual annotations for the visual object regions are further enriched by brief text generated from an image-to-text model with cropped image regions. Each

region then receives three textual annotations: phrase from object category, brief text, and noun phrase chunks from the brief text. The Florence-1 [95] model determines the most similar textual annotation to each image region.

Text-phrase-region triplets. Text-phrase-region triplets consist of a descriptive text of the image, noun phrases in this text related to image objects, and region annotations for these objects. The text includes brief, detailed, and more detailed text generated earlier. For each text, the Grounding DINO model [50] identifies noun phrases and creates bounding boxes for them. Additionally, the SAM model [32] generates segmentation masks for each box, offering more precise object localization. During data filtering, a confidence score threshold is applied to both noun phrases and bounding boxes to ensure relevance. A blacklist is also used to exclude irrelevant noun phrases like pronouns and abstract concepts.

5. Dataset

This section introduces the statistics and analysis of *FLD-5B* that we built using the data engine in Section 4. We begin with an overview of the dataset and compare it with the recent works. We then show further analyses of detailed annotation statistics, semantic coverage and spatial coverage in the established dataset.

5.1. Overview

Following the data engine, we build a large-scale training set (*FLD-5B*) of 126M images, more than **500M** text annotations, **1.3B** region-text annotations, and **3.6B** text-phrase-region annotations. Each image is annotated with text, region-text pairs, and text-phrase-region triplets and each annotation type has multiple instances varying in diverse granularity. An illustrative example of an image and its corresponding annotations can be found in Figure 4.

We provide a comparison between our data set and the existing data sets that are commonly used for training foundation models in Table 1. Our data set has several advantages over the previous ones, such as having more annotations in total and per image. Moreover, the annotations in our data set span multiple levels of spatial and semantic granularity, which allows for more diverse and comprehensive visual understanding tasks.

5.2. Data Analysis

Annotation statistics. The statistics for each annotation type within our dataset are presented in Table 2.

Firstly, we have around **500M** text annotations, including brief, detailed, and more detailed texts with different lengths. It is noteworthy that our detailed and more detailed text has 4x and 9x number of tokens compared with the brief text that is similar to COCO captions [13]. These lengthy



Figure 4. An illustrative example of an image and its corresponding annotations in *FLD-5B* dataset. Each image in *FLD-5B* is annotated with text, region-text pairs, and text-phrase-region triplets by Florence data engine, which covers multiple spatial hierarchies, brief-to-detailed progressive granularity, and a wide semantics spectrum, enabling more comprehensive visual understanding from diverse perspectives.

Dataset	Rep. Model	#Images	#Annotations	Spatial hierarchy	Semantics granularity
JFT300M [21]	ViT	300M	300M	Image-level	Coarse
WIT [64]	CLIP	400M	400M	Image-level	Coarse
SA-1B [32]	SAM	11M	1B	Region-level	Non-semantic
GrIT [60]	Kosmos-2	91M	137M	Image & Region-level	Fine-grained
M3W [2]	Flamingo	185M	43.3M*	Multi-image-level	Fine-grained
<i>FLD-5B</i> (ours)	<i>Florence-2</i> (ours)	126M	5B	Image & Region-level	Coarse to fine-grained

Table 1. Comparison with datasets in vision foundation model training. *Flamingo’s annotations are counted in the number of documents, where each document may have multiple images.

annotations provide much richer information for comprehensive visual understanding.

In addition, our dataset has around **1.3B** region-text annotations, which is more than 30x larger than the academic object detection datasets such as OpenImages [40] and Object 365 [70]. On average, each image has around 5 regions, and each region is annotated with either a phrase or a relatively longer brief text. Note that the regional brief text (2.55 avg tokens) is shorter than typical brief text annotation (7.95 avg tokens), as the regional brief text annotation actually includes a mixture of phrase, noun chunks, and brief

text based on the Florence-1 score. More details can be found from Section 4.3 - region-text pairs.

Moreover, we collect text-phrase-region annotations that include more than **3.6B** phrase-region pairs for the **500M** text annotations. Specifically, the brief text annotation has 4.27 average phrase-region pairs, while detailed and more detailed text annotation has more than 10 pairs, indicating that the richer text annotation covers more objects and their corresponding phrases in the text.

Semantic coverage. Our text annotations comprise various text types, addressing different levels of detail. To assess

Annotation Type	Text Type	#Image Annotations	#Avg Tokens	#Regions	#Avg Regions	#Avg Regional Tokens
Text	Brief	235M	7.95	-	-	-
	Detailed	126M	31.65	-	-	-
	More detailed	126M	70.53	-	-	-
Region-Text	Phrase	126M	-	681M	5.42	1.19
	Brief	126M	-	681M	5.42	2.55
Text-Phrase-Region	Brief	235M	7.95	1007M	4.27	1.93
	Detailed	126M	31.65	1289M	10.25	1.49
	More detailed	126M	70.53	1278M	10.17	1.35

Table 2. Annotation statistics of *FLD-5B* dataset.

semantic coverage, we employ SpaCy [28] for tokenization and parsing, inspired by DiHT [63]. This process yields part-of-speech (POS) tags and the dependency parsing tree among tokens. We establish heuristic rules based on POS tags, categorizing tokens into semantic element types, *e.g.*, objects, attributes, actions, and proper nouns. Additionally, we introduce the concept of *token complexity*, measured by the total degrees of the token in the dependency parsing tree when treated as an undirected graph. This complexity reflects the richness of semantic connections. In our study, we focus on measuring the complexity of objects and actions.

Table 3 presents the statistics on the average number of semantic elements and their corresponding complexity. The results indicate that all measurements increase with the inclusion of more details in text annotations. Notably, average actions experience the most significant boost, with detailed and more detailed text exhibiting $7\times$ and $15\times$ increases, respectively, compared to brief text. This highlights the limitations of traditional brief text annotations in describing image actions. Conversely, the increment in proper nouns is relatively low, potentially because specialists often describe objects more generally than using specific proper nouns. In terms of complexity measurements, both objects and actions show more semantic connections in detailed text annotations. The complexity of actions exhibits a higher improvement, aligning with our observation of the increasing number of actions.

Spatial coverage. Our region-text and text-phrase-region annotations, represented by bounding boxes and masks, capture the location of visual concepts within images. The distribution of box areas, as shown in Figure 5a, reveals more small boxes in region-text pairs and a uniform box size distribution in text-phrase-region triplets. This difference stems from the divergent origins of these boxes: object detectors for region-text pairs and a grounding model for text-phrase-region triplets, which aligns boxes to textual phrases representing both localized and overarching

Text Type	Brief	Detailed	More detailed
#Image Annotations	235M	126M	126M
#Avg Tokens	7.95	31.65	70.53
#Avg Objects	3.23	13.31	28.06
#Avg Attributes	2.80	7.27	16.25
#Avg Actions	0.58	4.21	8.76
#Proper Nouns	1.10	2.40	2.41
Avg Object Complexity	2.80	4.00	4.02
Avg Action Complexity	1.14	3.63	4.38

Table 3. Statistics of the average number of semantic elements and corresponding complexity in *FLD-5B* dataset.

image concepts. In Figure 5b, the log-format distribution of aspect ratios is illustrated. Region-text pairs and text-phrase-region triplets exhibit similar symmetric distributions, covering a wide range of aspect ratios. Heatmaps of the box center for each annotation type, shown in Figures 5c and 5d, indicate a center bias, with region-text pairs displaying a more uniform distribution than text-phrase-region triplets.

6. Experiments

Our *Florence-2* models are trained on *FLD-5B* to learn a universal image representation. We conduct our experiments in three main parts: (1) We evaluate the *zero-shot* performance of our method on various tasks to show its inherent ability to handle multiple tasks without any extra fine-tuning on task-specific data using *one single generalist* model. (2) We show the adaptability of our method by further training *one single generalist* model with additional supervised data on a wide range of tasks, achieving competitive state-of-the-art performance. (3) We examine the performance of the learned visual representation on the downstream tasks as the backbone to show the superiority of our pre-training method over previous approaches.

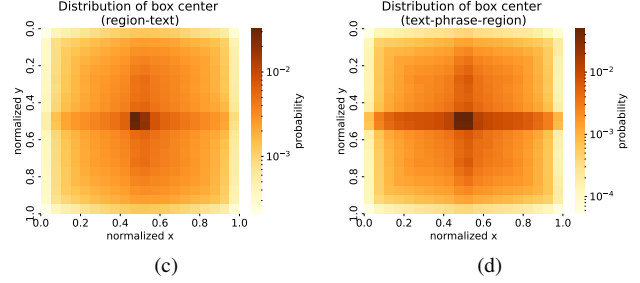
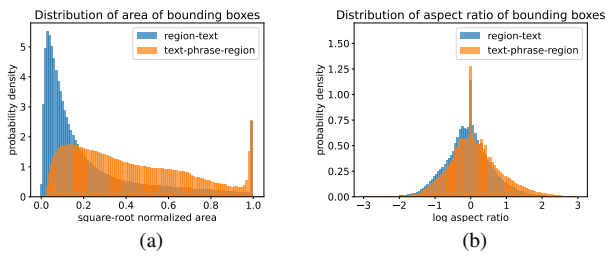


Figure 5. Distributions of bounding boxes in *FLD-5B* dataset.

6.1. Setup

We investigate two model variants with different sizes: *Florence-2-B* model with 232 million parameters and *Florence-2-L* model with 771 million parameters. The detailed architectures of each model are given in Table 15. We initialize the weights of the image encoder and multi-modality encoder-decoder from UniCL [87] and BART [43], respectively.

We adopt AdamW [54] with cosine learning rate decay [53] for training our models. We leverage DeepSpeed [67] and mixed precision to improve the training efficiency. The maximum learning rate is set at $1e-4$ for the base model and $1e-5$ for the large model. A linear warm-up to the maximum learning rate is applied during the first 5,000 optimization steps.

We train our models with a mini-batch size of 2048/3072 (base/large) and an image size of 384×384 until reaching 3 billion effective training samples. Similar to [15, 29, 64, 92, 95], we further conduct high-resolution tuning with an image size of 768×768 for 0.5 billion samples for the base model and 0.1 billion samples for the large model.

6.2. Zero-shot Evaluation Across Tasks

We present a powerful vision foundation model that does not require task-specific supervised annotations for fine-tuning. The **zero-shot** performance of our model is shown in Table 4. For image-level tasks, *Florence-2-L* achieves a 135.6 CIDEr score on the COCO caption benchmark [48], utilizing less than 1% of the parameters compared to the 80B Flamingo [2] model (which has an 84.3 CIDEr score). For region-level grounding and referring expression comprehension tasks, *Florence-2-L* establishes a new record in zero-shot performance achieving a 5.7 improvement in Flickr30k [61] Recall@1, and approximately 4%, 8%, and 8% absolute improvements on Refcoco, Refcoco+, and Refcog [94], respectively, compared to the Kosmos-2 [60] model, which has 1.6B parameters. Additionally, our pre-trained model attains a 35.8% mIOU in the Refcoco referring expression segmentation (RES) [94] task, a capability not supported by prior foundation models.

6.3. Generalist Model with Public Supervised Data

We demonstrate the versatility and effectiveness of our model as a vision foundation that can be transferred to various downstream tasks. We fine-tune *Florence-2* models by adding a collection of public datasets that cover image-level, region-level, pixel-level tasks, yielding *one* generalist model for various vision tasks. The details of the dataset collection are provided in Appendix B. Tables 5 and 6 compare our model with other state-of-the-art models. Our key findings are:

Simple design for strong performance. *Florence-2* demonstrates *strong* performance with *standard* multi-modality Transformer encoder-decoder without special designs, particularly for region-level and pixel-level tasks. For example, *Florence-2-L* outperforms PolyFormer [49] on both RefCOCO REC task and RES task by 3.0 Accuracy@0.5 and 3.54 mIOU respectively, where PolyFormer [49] adapts specifically designed regression-based prediction head for coordinates. *Florence-2-L* also outperforms previous SOTA method UNINEXT [84] on RefCOCO by 0.8 Accuracy@0.5, where UNINEXT [84] is based on advanced object detector Deformable DETR [100] and DINO [97].

Competitive performance with fewer parameters. *Florence-2-L* achieves competitive performance without the need for LLMs, showcasing efficiency in handling diverse tasks while maintaining a compact size. For instance, *Florence-2-L* attains a CIDEr score of 140.0 on the COCO Caption karpathy test split [30], outperforming models with significantly more parameters, such as Flamingo (80B parameters, 138.1 CIDEr score).

Adaptable generalization across task levels. *Florence-2* demonstrates competitive performance across image-level, pixel-level, and region-level tasks, emphasizing its adaptability and effectiveness in addressing various challenges in computer vision and natural language processing. For example, in the TextVQA task, *Florence-2-L* sets a new state-of-the-art performance with an accuracy of 81.5 without any external OCR token input, surpassing previous SOTA meth-

Method	#params	COCO Cap.	NoCaps	TextCaps	COCO Det.	Flickr30k	Refcoco			Refcoco+			Refcocog		Refcoco RES
		test CIDEr	val CIDEr	val CIDEr	val2017 mAP	test R@1	val	test-A Accuracy	test-B Accuracy	val	test-A Accuracy	test-B Accuracy	val	test Accuracy	val mIoU
Flamingo [2]	80B	84.3	-	-	-	-	-	-	-	-	-	-	-	-	-
Kosmos-2 [60]	1.6B	-	-	-	-	78.7	52.3	57.4	47.3	45.5	50.7	42.2	60.6	61.7	-
<i>Florence-2-B</i>	0.23B	133.0	118.7	70.1	34.7	83.6	53.9	58.4	49.7	51.5	56.4	47.9	66.3	65.1	34.6
<i>Florence-2-L</i>	0.77B	135.6	120.8	72.8	37.5	84.4	56.3	61.6	51.4	53.6	57.9	49.9	68.0	67.0	35.8

Table 4. **Zero-shot** performance of generalist vision foundation models. The models do not see the training data of the evaluation tasks during training. *Florence-2* models are pre-trained on *FLD-5B* dataset. Karpathy test split is used for COCO caption evaluation.

Method	#params	COCO Caption Karpathy test CIDEr	NoCaps val CIDEr	TextCaps val CIDEr	VQAv2 test-dev Acc	TextVQA test-dev Acc	VizWiz VQA test-dev Acc
<i>Specialist Models</i>							
CoCa [92]	2.1B	143.6	122.4	-	82.3	-	-
BLIP-2 [44]	7.8B	144.5	121.6	-	82.2	-	-
GIT2 [78]	5.1B	145	126.9	148.6	81.7	67.3	71.0
Flamingo [2]	80B	138.1	-	-	82.0	54.1	65.7
PaLI [15]	17B	149.1	127.0	160.0 [△]	84.3	58.8 / 73.1 [△]	71.6 / 74.4 [△]
PaLI-X [12]	55B	149.2	126.3	147 / 163.7 [△]	86.0	71.4 / 80.8 [△]	70.9 / 74.6 [△]
<i>Generalist Models</i>							
Unified-IO [55]	2.9B	-	100	-	77.9	-	57.4
<i>Florence-2-B</i>	0.23B	140.0	116.7	143.9	79.7	63.6	63.6
<i>Florence-2-L</i>	0.77B	143.3	124.9	151.1	81.7	73.5	72.6

Table 5. Performance of specialist and generalist models on captioning and VQA tasks. **Specialist Models** refer to those that are fine-tuned specifically for each task, while **Generalist Models** denote a single model fine-tuned in a task-agnostic manner, applicable across all tasks. [△] indicates usage of external OCR as input.

ods [12, 15].

These achievements emphasize *Florence-2*’s efficiency in handling diverse tasks while maintaining a compact size, making it a unique and valuable asset in the ever-evolving landscape of AI research and applications.

6.4. Downstream Tasks Fine-tuning

In this section, we investigate the performance of our single model fine-tuning on downstream tasks. This experiment highlights the superiority of *Florence-2* pre-training over previous approaches, as it demonstrates the effectiveness of the learned universal image representation. We use the base size model with about 80M parameters in our experiments to ensure fair comparison with other methods.

Object detection and segmentation. We conduct COCO object detection and instance segmentation [48] experiments with Mask R-CNN [26], and COCO object detection [48] experiments with DINO [97] to further demon-

strate the effectiveness of *Florence-2* pre-training. We train on the *train2017* split and evaluate on the *val2017* split.

For Mask R-CNN [26] experiments, we follow the common setup used in [51, 97], we use the standard $1\times$ (12 epochs) schedule with multi-scale training for all experiments. The learning rate is stepped down by a factor of 0.1 at the 67% and 89% of training epochs. We do not use any additional augmentation (such as random crop, mosaic, etc) or optimization techniques (such as EMA, weight normalization) during training to ensure a fair comparison. We do not use any test time augmentation (TTA) either. Thanks to the strong universal representation learned by *Florence-2* pre-training, we do not require longer training epochs, such as 36 epochs in [51, 81, 85, 86], or 100 epochs in [46], to achieve better results.

For DINO [97] experiments, we train DINO-4scale [97] detector for 12 epochs ($1\times$) using the same data augmentation strategy as employed by [7].

Method	#params	COCO Det.	Flickr30k	Refcoco			Refcoco+			Refcocog		Refcoco RES
		val2017 mAP	test R@1	val	test-A	test-B	val	test-A	test-B	val	test	val
Accuracy												
Specialist Models												
SeqTR [99]	-	-	-	83.7	86.5	81.2	71.5	76.3	64.9	74.9	74.2	-
PolyFormer [49]	-	-	-	90.4	92.9	87.2	85.0	89.8	78.0	85.8	85.9	76.9
UNINEXT [84]	0.74B	60.6	-	92.6	94.3	91.5	85.2	89.6	79.8	88.7	89.4	-
Ferret [90]	13B	-	-	89.5	92.4	84.4	82.8	88.1	75.2	85.8	86.3	-
Generalist Models												
UniTAB [88]	-	-	-	88.6	91.1	83.8	81.0	85.4	71.6	84.6	84.7	-
Florence-2-B	0.23B	41.4	84.0	92.6	94.8	91.5	86.8	91.7	82.2	89.8	82.2	78.0
Florence-2-L	0.77B	43.4	85.2	93.4	95.3	92.0	88.3	92.9	83.6	91.2	91.7	80.5

Table 6. Performance of specialist and generalist models on region-level tasks. **Specialist Models** refer to those that are fine-tuned specifically for each task, while **Generalist Models** denote a single model fine-tuned in a task-agnostic manner, applicable across all tasks.

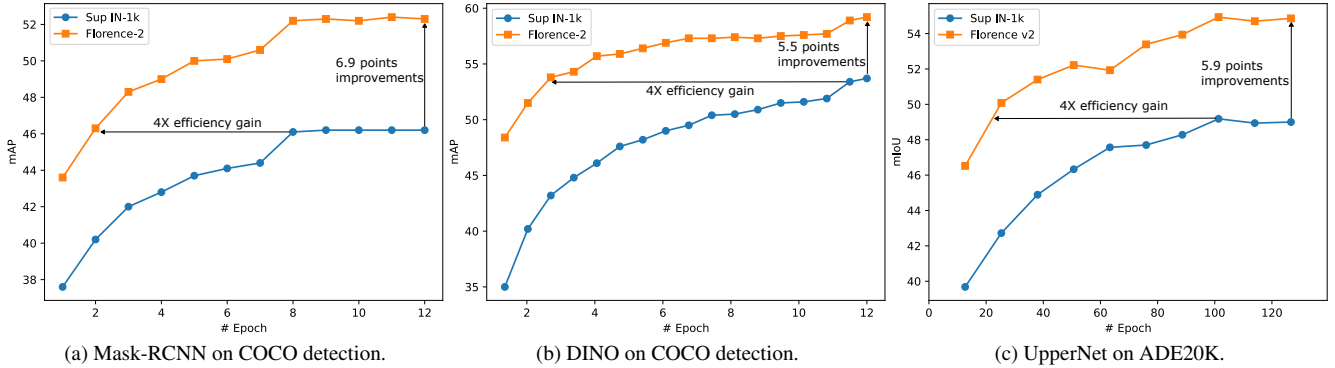


Figure 6. Training efficiency on COCO object detection and segmentation, and ADE20K semantic segmentation tasks.

First, our base model achieves a strong performance improvement compared to other approaches. As shown in Table 7, our DaViT-B model pre-trained by *Florence-2* surpasses previous best base model (ConvNext v2-B), which is pre-trained by FCMAE [81], by 0.7 AP_b using Mask RCNN. Importantly, while ConvNeXt v2-B leverages a $3\times$ schedule (36 epochs), our model efficiently employs a $1\times$ schedule (12 epochs) thanks to our powerful pre-trained universal representation. For DINO framework, our model significantly outperforms the ViT-B, achieving a notable improvement of 4.2 AP.

Second, our pre-training demonstrates higher training efficiency. As shown in Table 8 and Figure 6, compared to the model with supervised ImageNet-1k pre-training, our model with *Florence-2* pre-training achieves 4x efficiency and a significant improvement of 6.9 AP and 5.5 AP with Mask-RCNN and DINO framework, respectively.

Third, our pre-training provides a good generic representation without extensive fine-tuning. Table 8 indicates that the models with *Florence-2* pre-training maintains competitive performances when the first two stages

are frozen with only 0.3 and 0.2 drops for Mask-RCNN and DINO, respectively. Moreover, our approach with completely frozen backbone can outperform the model with supervised ImageNet-1k pre-training by 1.6 and 2.4 for Mask-RCNN and DINO.

Semantic segmentation. We conduct semantic segmentation experiments with UperNet [82] framework on ADE20k [98] dataset. We mostly follow the training and evaluation protocols from Swin [51]. Specifically, we use input size 512×512 and train the model for 40k iterations with a batch size of 64. We adopt the AdamW [54] optimizer with the optimal learning rate searched from $\{8e-4, 4e-4, 2e-4, 1e-4\}$.

Our results show a similar trend to the object detection experiments. As illustrated in Table 9, our base model outperforms the previous SoTA model, which is BEiT pre-trained ViT-B [4], by 1.3 and 1.4 points in single-scale and multi-scale testing protocol, respectively. With the same backbone architecture of DaViT-B [20], *Florence-2* pre-trained model achieves a remarkable improvement of 4.9 points and $4\times$ efficiency compared to the ImageNet-1k pre-

Backbone	Pretrain	Mask R-CNN		DINO
		AP _b	AP _m	AP
ViT-B [46]	MAE, IN-1k	51.6	45.9	55.0
Swin-B [51]	Sup IN-1k	50.2	-	53.4
Swin-B [51]	SimMIM [83]	52.3	-	-
FocalAtt-B [86]	Sup IN-1k	49.0	43.7	-
FocalNet-B [85]	Sup IN-1k	49.8	44.1	54.4
ConvNeXt v1-B [52]	Sup IN-1k	50.3	44.9	52.6
ConvNeXt v2-B [81]	Sup IN-1k	51.0	45.6	-
ConvNeXt v2-B [81]	FCMAE	52.9	46.6	-
DaViT-B [20]	<i>Florence-2</i>	53.6	46.4	59.2

Table 7. **COCO object detection and instance segmentation results** using Mask-RCNN framework, and **COCO object detection results** using DINO-4scale framework. All the entries use a base size model to ensure a fair comparison. For Mask-RCNN experiments, our method utilizes $1 \times$ schedule (12 epochs), ViT-B use 100 epochs, all others use $3 \times$ (36 epochs). For DINO experiments, all the entries use $1 \times$ schedule except for ViT-B which uses 50 epochs.

Pretrain	Frozen stages	Mask R-CNN		DINO	UperNet
		AP _b	AP _m	AP	mIoU
Sup IN1k	n/a	46.7	42.0	53.7	49
UniCL [87]	n/a	50.4	45.0	57.3	53.6
<i>Florence-2</i>	n/a	53.6	46.4	59.2	54.9
<i>Florence-2</i>	[1]	53.6	46.3	59.2	54.1
<i>Florence-2</i>	[1, 2]	53.3	46.1	59.0	54.4
<i>Florence-2</i>	[1, 2, 3]	49.5	42.9	56.7	49.6
<i>Florence-2</i>	[1, 2, 3, 4]	48.3	44.5	56.1	45.9

Table 8. Downstream task fine-tuning on COCO and ADE20K dataset. **COCO object detection** using Mask R-CNN and DINO. **ADE20K semantic segmentation** using UperNet. All entries use DaViT-B with 80M parameters as the backbone and standard $1 \times$ schedule.

trained counterpart as demonstrated in Table 8 and Figure 6.

6.5. Ablation Studies

Multitask transfer. In this study, we aimed to identify the most effective pre-trained model for transfer learning across various downstream tasks in computer vision. We compared three different models, each pre-trained on a different combination of tasks:

- Image-level Model: pre-trained on image-level tasks only
- Image-Region Model: pre-trained on image-level and region-level tasks
- Image-Region-Pixel Model: pre-trained on image-level, region-level, and pixel-level tasks

Backbone	Pretrain	mIoU	ms-mIoU
ViT-B [24]	Sup IN-1k	47.4	-
ViT-B [24]	MAE IN-1k	48.1	-
ViT-B [4]	BEiT	53.6	54.1
ViT-B [59]	BEiTv2 IN-1k	53.1	-
ViT-B [59]	BEiTv2 IN-22k	53.5	-
Swin-B [51]	Sup IN-1k	48.1	49.7
Swin-B [51]	Sup IN-22k	-	51.8
Swin-B [51]	SimMIM [83]	-	52.8
FocalAtt-B [86]	Sup IN-1k	49.0	50.5
FocalNet-B [85]	Sup IN-1k	50.5	51.4
ConvNeXt v1-B [52]	Sup IN-1k	-	49.9
ConvNeXt v2-B [81]	Sup IN-1k	-	50.5
ConvNeXt v2-B [81]	FCMAE	-	52.1
DaViT-B [20]	<i>Florence-2</i>	54.9	55.5

Table 9. **ADE20K semantic segmentation results** using UperNet. The input size is 512×512 for all the entries, except for models with BEiT pre-trained, which use the input size of 640×640 .

For pre-training, we optimize all models for the same number of effective samples (72M) on a subset of our *FLD-5B* dataset.

These models are then transferred to a combined dataset with four downstream tasks, each representing a different level of task granularity: COCO caption (image-level task), COCO object detection (region-level task), Flickr30k grounding (region-level task), RefCOCO referring segmentation (pixel-level task).

The results are shown in Figure 7. The results demonstrate that Image-Region-Pixel Model, pre-trained on all three levels of tasks, consistently demonstrated competitive performance across the four downstream tasks.

For the COCO caption task, Image-Region-Pixel Model initially performs worse than Image-level Model and Image-Region Model but eventually achieve a final performance (133.4 CIDEr) that is only slightly worse than the other models (134.6 CIDEr).

For the COCO object detection task, Image-Region-Pixel Model outperforms Image-level Model by a significant margin (28.3 vs. 0.1) and was only slightly worse than Image-Region Model (29.7).

For the Flickr30k grounding task, Image-Region-Pixel Model shows strong performance (78.1 recall@1), comparable to Image-Region Model (79.1 recall@1) and significantly better than Image-level Model (62.0 recall@1).

For the RefCOCO referring segmentation task, Image-Region-Pixel Model clearly outperforms both Image-level Model and Image-Region Model, achieving the highest performance (31.6 mIoU) compared to the other models (28.4 and 18.2 mIoU).

Our findings suggest that the Image-Region-Pixel Model, which is pre-trained on tasks at the image, region,

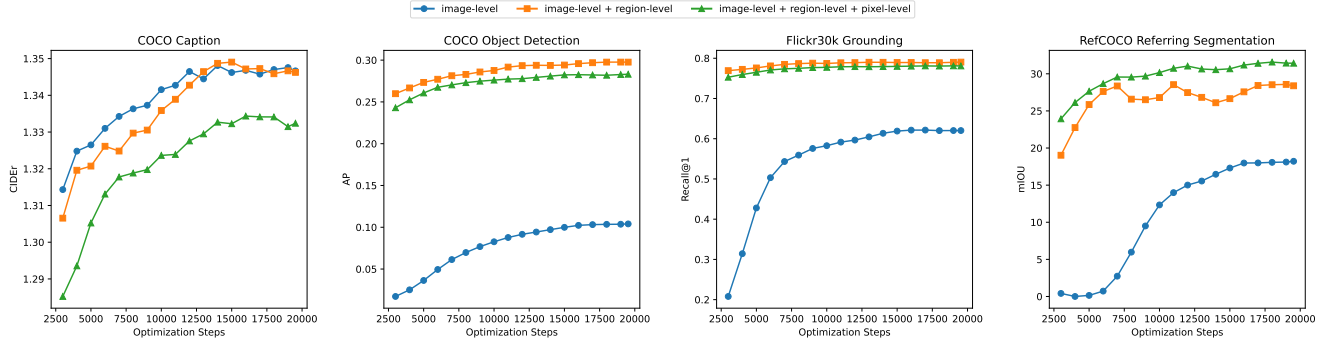


Figure 7. **Multitask transfer.** We conduct experiments with three different versions of *Florence-2* models, each trained on a different level of image annotation: image level, image and region level, and image, region, and pixel level. We then evaluate the transfer learning performance of these models on four downstream tasks: COCO caption, COCO object detection, Flickr30k grounding, and Refcoco referring segmentation.

Model	Caption	Detection	Grounding	RES	
	CIDEr	AP	Recall@1	mIOU	oIOU
Base	118.7	19.7	76.3	18.6	17.8
Large	124.4	22.6	78.2	21.5	19.1

Table 10. **Model scaling.** Zero-shot performance on COCO caption and COCO object detection, Flickr30k grounding, RefCOCO referring expression segmentation(RES).

and pixel levels, is the most effective base model for transfer learning across various computer vision tasks. This model shows strong performance on all four downstream tasks we evaluated, and consistently outperforms the Image-level Model and matches or exceeds the Image-Region Model in performance. By pre-training a model on tasks at different levels of granularity, we can ensure that the base model is better prepared to handle a diverse range of downstream tasks, offering a versatile and robust solution for transfer learning in computer vision.

Model scaling. We aimed to investigate the impact of increasing model capacity on zero-shot performance on various downstream tasks in computer vision. We compared two models: *Florence-2-B* and *Florence-2-L*, which have 232M and 771M parameters, respectively. The model architectures are described in Table 15. We show the zero-shot performance on four downstream tasks in Table 10. The large model clearly outperforms the base model across various downstream tasks.

Data scaling. We conducted experiments to study how zero-shot performance on various computer vision tasks is affected by the scale of pre-training data. We used four different data sizes for pre-training: 0.12M, 0.36M, 1.2M, and 12M images. All models were trained with the same effective sample size (72M) on a subset of *FLD-5B* data.

Table 11 presents the zero-shot performance results on

Data size	Caption	Detection	Grounding	RES	
	CIDEr	AP	Recall@1	mIOU	oIOU
0.12M	102.8	16.1	74.0	15.9	16.6
0.36M	114.3	18.7	75.8	16.6	16.4
1.2M	118.1	18.9	76.3	19.3	18.4
12M	118.7	19.7	76.3	18.6	17.8

Table 11. **Data scaling.** Zero-shot performance on COCO caption, COCO object detection, Flickr30k grounding, COCOCRef referring segmentation.

COCO caption, COCO object detection, Flickr30k grounding, and RefCoco referring segmentation (RES) tasks. We can observe a trend of improved zero-shot performance on the downstream tasks as the pre-training data size increases (except for RES, 1.2M data has slightly better performance compared to 12M).

Our experiments on data scaling demonstrate that larger pre-training data sizes generally lead to improved zero-shot performance across a variety of downstream tasks in computer vision. This finding suggests that investing in larger pre-training datasets can provide a more effective and versatile foundation for handling a wide range of downstream tasks.

Our approach to scaling data is significantly more efficient than relying solely on human annotations, as most of the annotation generation is performed using model inference. By leveraging specialist models to generate annotations, we can substantially reduce the time and cost associated with manual annotation efforts, which often involve labor-intensive processes and may be subject to human errors or inconsistencies.

Furthermore, utilizing model-generated annotations enables us to scale the pre-training datasets more rapidly and efficiently, allowing us to explore the impact of larger data

V	Pre	L	Pre	Caption	Detection	Grounding	RES	
				CIDEr	AP	Recall@1	mIOU	oIOU
<i>Freeze Vision Encoder</i>								
✓	✓			120.0	6.9	66.3	9.9	13.6
<i>Unfreeze Vision Encoder</i>								
	✓			81.3	4.9	69.0	15.3	15.6
✓				117.4	19.6	75.2	21.5	19.3
✓	✓			118.7	19.7	76.3	18.6	17.8

Table 12. **Basic components.** Zero-shot performance on COCO caption, COCO object detection, Flickr30k grounding, and COCORef referring segmentation. V Pre and L Pre indicate that using vision and language pre-training initialization, respectively.

sizes on model performance across various downstream tasks in computer vision. This not only facilitates the development of more effective and versatile foundation models but also ensures that the annotation process remains sustainable and scalable as the need for high-quality labeled data continues to grow.

In summary, our data scaling approach offers a more efficient alternative to traditional human annotation methods by harnessing the power of specialist models for annotation generation. This strategy enables us to accelerate the pre-training process, optimize model performance, and effectively manage the ever-increasing demand for labeled data in the field of computer vision.

Training settings. We analyze the basic model training settings for the two primary components of our model, namely the vision encoder and the multi-modality encoder-decoder. The experiment results are presented in Table 12

We observe that freezing the vision encoders does not affect the performance on tasks that require image-level understanding, but it significantly degrades the performance on tasks that require region-level or pixel-level understanding (e.g., AP on COCO object detection drops from 19.7 to 6.9). Previous methods for pre-training vision foundation models mainly focus on image-level tasks (e.g., image classification [27, 38], image-text contrastive learning [64, 95]), which may not provide them with sufficient region-level and pixel-level skills for downstream tasks. Therefore, it is important to unfreeze the vision backbone, enabling it to learn region-level and pixel-level features for various downstream tasks.

The effect of language pre-training weights on multi-modal encoder-decoder tasks varies depending on the task. Tasks that require more text understanding, such as captioning and grounding, benefit slightly from using language pre-training weights (e.g., COCO caption, Flickr30k grounding). Tasks that are mostly vision-focused, such as object detection and region segmentation, do not gain much from

using language pre-training weights (for COCO object detection, the gain is only 0.1; for RES tasks, which use only localization tokens, the drop is 2.91 mIOU).

We investigate the effects of different training configurations on the performance of a foundation model in region-level and pixel-level tasks. We find that unfreezing the vision backbone is crucial for enhancing the model’s ability to learn from regions and pixels, which is beneficial for transferring to various downstream tasks. Moreover, we observe that using language pre-training weights can help the model in tasks that require text understanding, but have less impact on tasks that are purely vision-based. These results offer useful guidance for choosing the best training settings for different computer vision tasks.

7. Related Works

7.1. Vision-Language Foundation Models

Recent vision-language pre-training models [29, 64, 95] have demonstrated impressive zero-shot transfer abilities to vision-language alignment and image classification tasks, thanks to the alignment of vision and text embeddings extracted from respective encoders through contrastive learning objectives [58, 74]. These models (e.g., [95]), trained on weakly large-scale image-text data, have been further extended to more downstream tasks such as object detection, achieving state-of-the-art performance with task-specific adaptation heads.

In contrast, other studies [2, 45, 78, 92] propose using a multi-modality decoder to predict text in an autoregressive manner with language modeling pre-training objectives. Techniques for fusing vision and language embeddings vary: GIT [78] concatenates vision and text tokens as decoder input and designs a casual attention mask, CoCa [92] uses attentional poolers with learnable queries to select task-specific vision representations which are then cross-attended via the decoder, and Flamingo [2] pools a fixed number of vision tokens with a Perceiver Resampler and adds new learnable cross-attention layers to the decoder while freezing the pre-trained vision encoder and text decoder.

Beyond image captioning pre-training task, some research [15, 55, 79] attempts to formulate more vision tasks in a unified sequence-to-sequence learning paradigm, including object detection and image segmentation. Customized special tokens accommodate representations beyond pure text, such as bounding boxes [10, 55, 79]. This approach uses the same architecture for pre-training and downstream tasks, potentially using the same set of weights for all tasks. Our method, which falls into this category, aims to obtain foundation models that understand dense information beyond simple image-level captions. It shares the same encoder-decoder design as other multi-modality encoder-

decoder models [15, 55] adapted for sequence-to-sequence learning, but uses our built large-scale comprehensive annotation data instead of combining existing sparse annotated data.

7.2. Vision Datasets

Comprehensive annotations. The quest for comprehensive understanding of visual scenes, the holy grail of computer vision [36], has evolved from focusing on individual datasets each targeting a single perspective, *e.g.*, image classification [18], to providing multi-perspective [36, 40, 48], comprehensive annotations for every visual data point. Notable datasets like MS-COCO [13, 48] and Visual Genome [36] integrate various types of annotations, enabling richer understanding in spatial and semantic granularities and better model interactions across annotations. However, due to the high cost of human verification, these annotations are limited in size. Our datasets, while large-scale, maintain comprehensive annotations covering text, region-text pairs, and text-phrase-region triplets, with reduced human involvement.

Scalable annotations. Over the past decade, vision datasets have rapidly scaled up from thousands [37, 42] to billion examples [29, 96] to encompass more visual concepts for better generalization. This shift is evident in recent foundation models that employ massive quantities of data [5]. These large datasets typically collect images from the web and parse noisy annotations from the corresponding metadata, such as category label from query [75, 96], short description from alt-text [29, 64], as well as detailed description from interleaved text [2, 41]. Despite their diversity, these annotations suffer from randomness and limited types (*i.e.*, texts only). Some works [32, 45] attempt to scale up annotations using pseudo-label generation with iteratively trained models, which offer higher quality without significant diversity loss. Our data pipeline extends these large-scale, web-crawled noisy annotations with higher-quality, autonomous annotations generated from multiple specialist models. The pipeline iteratively refines labels and completes missing pieces, resulting in a scalable and comprehensive dataset for learning a unified visual representation.

8. Conclusion

The Florence Project endeavors to develop a foundational vision model endowed with a diverse array of perceptual capabilities, encompassing spatial hierarchy and semantic granularity. To this end, we construct *FLD-5B* dataset containing an extensive collection of 126M images paired with 5B comprehensive annotations, which are collected by the Florence data engine. Subsequently, we pre-train *Florence-2* on this rich dataset through comprehensive multitask learning in a unified manner. *Florence-2* has ex-

hibited remarkable zero-shot capabilities that extend across a wide spectrum of visual tasks, such as captioning, object detection, visual grounding, and referring segmentation, among others. The experimental findings underscore the potency of the universal representation pre-trained by *Florence-2*, revealing its substantial contributions to the enhancement of a multitude of downstream tasks.

Acknowledgment. We would like to express our heartfelt gratitude to all the contributors from the Azure AI team who worked on the Florence project. We sincerely appreciate Misha Bilenko for the invaluable guidance and support. Our thanks are extended to Yi-Ling Chen, Mengchen Liu, Yen-Chun Chen and Dongdong Chen for engaging in helpful discussions and to Yunsheng Li for their assistance with segmentation annotations. Deep appreciation is also expressed to Qingfen Lin, Ryan Menezes, Kuan Lu, Gabe Blanco, Shohei Ono, Ping Jin, Jiahe Zhou, Xiong Qiao, Tong Bai, Xingchao Peng, Pei Guo, Lihang Li for providing valuable feedback in downstream applications discussions. Special thanks to Cha Zhang, Jinyu Li, Min Gao, Christina Sun, Oliver Ernst, Kevin Pan, Mei Gao for their work on data annotation support and insightful discussions in data pipeline. Furthermore, we would like to thank Thomas Soemo, Nguyen Bach for their constructive feedback.

References

- [1] Azure ai services. <https://azure.microsoft.com/en-us/products/ai-services?activetab=pivot:azureopenaiservicetab>. Accessed: 2023-10-13. 6
- [2] Jean-Baptiste Alayrac, Jeff Donahue, Pauline Luc, Antoine Miech, Iain Barr, Yana Hasson, Karel Lenc, Arthur Mensch, Katherine Millican, Malcolm Reynolds, et al. Flamingo: a visual language model for few-shot learning. *Advances in Neural Information Processing Systems*, 35:23716–23736, 2022. 3, 7, 9, 10, 14, 15
- [3] Jimmy Lei Ba, Jamie Ryan Kiros, and Geoffrey E. Hinton. Layer normalization, 2016. 4
- [4] Hangbo Bao, Li Dong, Songhao Piao, and Furu Wei. BEiT: BERT pre-training of image transformers. In *International Conference on Learning Representations*, 2022. 2, 11, 12
- [5] Rishi Bommasani, Drew A Hudson, Ehsan Adeli, Russ Altman, Simran Arora, Sydney von Arx, Michael S Bernstein, Jeannette Bohg, Antoine Bosselut, Emma Brunskill, et al. On the opportunities and risks of foundation models. *arXiv preprint arXiv:2108.07258*, 2021. 1, 15
- [6] Tom Brown, Benjamin Mann, Nick Ryder, Melanie Subbiah, Jared D Kaplan, Prafulla Dhariwal, Arvind Neelakantan, Pranav Shyam, Girish Sastry, Amanda Askell, Sandhini Agarwal, Ariel Herbert-Voss, Gretchen Krueger, Tom Henighan, Rewon Child, Aditya Ramesh, Daniel Ziegler, Jeffrey Wu, Clemens Winter, Chris Hesse, Mark Chen, Eric Sigler, Mateusz Litwin, Scott Gray, Benjamin Chess, Jack

- Clark, Christopher Berner, Sam McCandlish, Alec Radford, Ilya Sutskever, and Dario Amodei. Language models are few-shot learners. In H. Larochelle, M. Ranzato, R. Hadsell, M.F. Balcan, and H. Lin, editors, *Advances in Neural Information Processing Systems*, volume 33, pages 1877–1901. Curran Associates, Inc., 2020. 1
- [7] Nicolas Carion, Francisco Massa, Gabriel Synnaeve, Nicolas Usunier, Alexander Kirillov, and Sergey Zagoruyko. End-to-end object detection with transformers. In *European conference on computer vision*, pages 213–229. Springer, 2020. 10
- [8] Mathilde Caron, Ishan Misra, Julien Mairal, Priya Goyal, Piotr Bojanowski, and Armand Joulin. Unsupervised learning of visual features by contrasting cluster assignments. In *Advances in Neural Information Processing Systems*, volume 33, 2020. 2
- [9] Ting Chen, Simon Kornblith, Mohammad Norouzi, and Geoffrey Hinton. A simple framework for contrastive learning of visual representations. In *International conference on machine learning*, pages 1597–1607. PMLR, 2020. 2
- [10] Ting Chen, Saurabh Saxena, Lala Li, David J. Fleet, and Geoffrey Hinton. Pix2seq: A language modeling framework for object detection, 2022. 4, 14
- [11] Ting Chen, Saurabh Saxena, Lala Li, Tsung-Yi Lin, David J Fleet, and Geoffrey E Hinton. A unified sequence interface for vision tasks. *Advances in Neural Information Processing Systems*, 35:31333–31346, 2022. 4
- [12] Xi Chen, Josip Djolonga, Piotr Padlewski, Basil Mustafa, Soravit Changpinyo, Jialin Wu, Carlos Riquelme Ruiz, Sebastian Goodman, Xiao Wang, Yi Tay, et al. Pali-x: On scaling up a multilingual vision and language model. *arXiv preprint arXiv:2305.18565*, 2023. 3, 10
- [13] Xinlei Chen, Hao Fang, Tsung-Yi Lin, Ramakrishna Vedantam, Saurabh Gupta, Piotr Dollár, and C Lawrence Zitnick. Microsoft coco captions: Data collection and evaluation server. *arXiv preprint arXiv:1504.00325*, 2015. 3, 6, 15, 20
- [14] Xi Chen, Xiao Wang, Lucas Beyer, Alexander Kolesnikov, Jialin Wu, Paul Voigtlaender, Basil Mustafa, Sebastian Goodman, Ibrahim Alabdulmohsin, Piotr Padlewski, Daniel Salz, Xi Xiong, Daniel Vlasic, Filip Pavetic, Keran Rong, Tianli Yu, Daniel Keysers, Xiaohua Zhai, and Radu Soricut. Pali-3 vision language models: Smaller, faster, stronger, 2023. 3
- [15] Xi Chen, Xiao Wang, Soravit Changpinyo, AJ Piergiovanni, Piotr Padlewski, Daniel Salz, Sebastian Goodman, Adam Grycner, Basil Mustafa, Lucas Beyer, Alexander Kolesnikov, Joan Puigcerver, Nan Ding, Keran Rong, Hassan Akbari, Gaurav Mishra, Linting Xue, Ashish Thapliyal, James Bradbury, Weicheng Kuo, Mojtaba Seyedhosseini, Chao Jia, Burcu Karagol Ayan, Carlos Riquelme, Andreas Steiner, Anelia Angelova, Xiaohua Zhai, Neil Houlsby, and Radu Soricut. Pali: A jointly-scaled multilingual language-image model, 2022. 3, 4, 9, 10, 14, 15
- [16] Bowen Cheng, Ishan Misra, Alexander G. Schwing, Alexander Kirillov, and Rohit Girdhar. Masked-attention mask transformer for universal image segmentation. 2022. 2
- [17] Kyunghyun Cho, Bart Van Merriënboer, Caglar Gulcehre, Dzmitry Bahdanau, Fethi Bougares, Holger Schwenk, and Yoshua Bengio. Learning phrase representations using rnn encoder-decoder for statistical machine translation. *arXiv preprint arXiv:1406.1078*, 2014. 2
- [18] Jia Deng, Wei Dong, Richard Socher, Li-Jia Li, Kai Li, and Li Fei-Fei. Imagenet: A large-scale hierarchical image database. In *2009 IEEE conference on computer vision and pattern recognition*, pages 248–255. Ieee, 2009. 2, 3, 4, 15
- [19] Jacob Devlin, Ming-Wei Chang, Kenton Lee, and Kristina Toutanova. Bert: Pre-training of deep bidirectional transformers for language understanding, 2019. 1, 2
- [20] Mingyu Ding, Bin Xiao, Noel Codella, Ping Luo, Jingdong Wang, and Lu Yuan. Davit: Dual attention vision transformers. In *Computer Vision—ECCV 2022: 17th European Conference, Tel Aviv, Israel, October 23–27, 2022, Proceedings, Part XXIV*, pages 74–92. Springer, 2022. 4, 11, 12
- [21] Alexey Dosovitskiy, Lucas Beyer, Alexander Kolesnikov, Dirk Weissenborn, Xiaohua Zhai, Thomas Unterthiner, Mostafa Dehghani, Matthias Minderer, Georg Heigold, Sylvain Gelly, Jakob Uszkoreit, and Neil Houlsby. An image is worth 16x16 words: Transformers for image recognition at scale, 2021. 7
- [22] Yash Goyal, Tejas Khot, Douglas Summers-Stay, Dhruv Batra, and Devi Parikh. Making the V in VQA matter: Elevating the role of image understanding in Visual Question Answering. In *Conference on Computer Vision and Pattern Recognition (CVPR)*, 2017. 20
- [23] Danna Gurari, Qing Li, Abigale J Stangl, Anhong Guo, Chi Lin, Kristen Grauman, Jiebo Luo, and Jeffrey P Bigham. Vizwiz grand challenge: Answering visual questions from blind people. In *Proceedings of the IEEE conference on computer vision and pattern recognition*, pages 3608–3617, 2018. 20
- [24] Kaiming He, Xinlei Chen, Saining Xie, Yanghao Li, Piotr Dollár, and Ross Girshick. Masked autoencoders are scalable vision learners. In *Proceedings of the IEEE/CVF conference on computer vision and pattern recognition*, pages 16000–16009, 2022. 2, 12
- [25] Kaiming He, Haoqi Fan, Yuxin Wu, Saining Xie, and Ross Girshick. Momentum contrast for unsupervised visual representation learning. In *Proceedings of the IEEE/CVF conference on computer vision and pattern recognition*, pages 9729–9738, 2020. 2
- [26] Kaiming He, Georgia Gkioxari, Piotr Dollár, and Ross Girshick. Mask r-cnn. In *Proceedings of the IEEE international conference on computer vision*, pages 2961–2969, 2017. 2, 10
- [27] Kaiming He, Xiangyu Zhang, Shaoqing Ren, and Jian Sun. Deep residual learning for image recognition. In *Proceedings of the IEEE conference on computer vision and pattern recognition*, pages 770–778, 2016. 14
- [28] Matthew Honnibal, Ines Montani, Sofie Van Landeghem, Adriane Boyd, et al. spacy: Industrial-strength natural language processing in python. 2020. 5, 8

- [29] Chao Jia, Yinfei Yang, Ye Xia, Yi-Ting Chen, Zarana Parekh, Hieu Pham, Quoc V. Le, Yunhsuan Sung, Zhen Li, and Tom Duerig. Scaling up visual and vision-language representation learning with noisy text supervision, 2021. [9](#), [14](#), [15](#)
- [30] Andrej Karpathy and Li Fei-Fei. Deep visual-semantic alignments for generating image descriptions. *2015 IEEE Conference on Computer Vision and Pattern Recognition (CVPR)*, pages 3128–3137, 2014. [9](#)
- [31] Sahar Kazemzadeh, Vicente Ordonez, Mark Matten, and Tamara Berg. Referitgame: Referring to objects in photographs of natural scenes. In *Proceedings of the 2014 conference on empirical methods in natural language processing (EMNLP)*, pages 787–798, 2014. [2](#), [20](#)
- [32] Alexander Kirillov, Eric Mintun, Nikhila Ravi, Hanzi Mao, Chloe Rolland, Laura Gustafson, Tete Xiao, Spencer Whitehead, Alexander C Berg, Wan-Yen Lo, et al. Segment anything. *arXiv preprint arXiv:2304.02643*, 2023. [2](#), [6](#), [7](#), [15](#)
- [33] Aniket Kittur, Ed Chi, Bryan A Pendleton, Bongwon Suh, and Todd Mytkowicz. Power of the few vs. wisdom of the crowd: Wikipedia and the rise of the bourgeoisie. *World wide web*, 1(2):19, 2007. [2](#)
- [34] Jonathan Krause, Justin Johnson, Ranjay Krishna, and Li Fei-Fei. A hierarchical approach for generating descriptive image paragraphs. In *Proceedings of the IEEE conference on computer vision and pattern recognition*, pages 317–325, 2017. [3](#)
- [35] Jonathan Krause, Justin Johnson, Ranjay Krishna, and Li Fei-Fei. A hierarchical approach for generating descriptive image paragraphs. In *Computer Vision and Pattern Recognition (CVPR)*, 2017. [20](#)
- [36] Ranjay Krishna, Yuke Zhu, Oliver Groth, Justin Johnson, Kenji Hata, Joshua Kravitz, Stephanie Chen, Yannis Kalantidis, Li-Jia Li, David A Shamma, et al. Visual genome: Connecting language and vision using crowdsourced dense image annotations. *International journal of computer vision*, 123:32–73, 2017. [15](#)
- [37] Alex Krizhevsky, Geoffrey Hinton, et al. Learning multiple layers of features from tiny images. 2009. [15](#)
- [38] Alex Krizhevsky, Ilya Sutskever, and Geoffrey E Hinton. Imagenet classification with deep convolutional neural networks. In *Advances in neural information processing systems*, pages 1097–1105, 2012. [2](#), [14](#)
- [39] Alina Kuznetsova, Hassan Rom, Neil Alldrin, Jasper Uijlings, Ivan Krasin, Jordi Pont-Tuset, Shahab Kamali, Stefan Popov, Matteo Mallocci, Alexander Kolesnikov, Tom Duerig, and Vittorio Ferrari. The open images dataset v4. *International Journal of Computer Vision*, 128(7):1956–1981, mar 2020. [20](#)
- [40] Alina Kuznetsova, Hassan Rom, Neil Alldrin, Jasper Uijlings, Ivan Krasin, Jordi Pont-Tuset, Shahab Kamali, Stefan Popov, Matteo Mallocci, Alexander Kolesnikov, et al. The open images dataset v4: Unified image classification, object detection, and visual relationship detection at scale. *International Journal of Computer Vision*, 128(7):1956–1981, 2020. [4](#), [7](#), [15](#)
- [41] Hugo Laurençon, Lucile Saulnier, Léo Tronchon, Stas Bekman, Amanpreet Singh, Anton Lozhkov, Thomas Wang, Siddharth Karamcheti, Alexander M Rush, Douwe Kiela, et al. Obelisc: An open web-scale filtered dataset of interleaved image-text documents. *arXiv preprint arXiv:2306.16527*, 2023. [15](#)
- [42] Yann LeCun, Corinna Cortes, and CJ Burges. Mnist handwritten digit database. *ATT Labs [Online]*. Available: <http://yann.lecun.com/exdb/mnist>, 2, 2010. [15](#)
- [43] Mike Lewis, Yinhan Liu, Naman Goyal, Marjan Ghazvininejad, Abdelrahman Mohamed, Omer Levy, Ves Stoyanov, and Luke Zettlemoyer. Bart: Denoising sequence-to-sequence pre-training for natural language generation, translation, and comprehension, 2019. [1](#), [4](#), [9](#)
- [44] Junnan Li, Dongxu Li, Silvio Savarese, and Steven Hoi. Blip-2: Bootstrapping language-image pre-training with frozen image encoders and large language models. *arXiv preprint arXiv:2301.12597*, 2023. [10](#)
- [45] Junnan Li, Dongxu Li, Caiming Xiong, and Steven Hoi. Blip: Bootstrapping language-image pre-training for unified vision-language understanding and generation. In *International Conference on Machine Learning*, pages 12888–12900. PMLR, 2022. [2](#), [5](#), [14](#), [15](#)
- [46] Yanghao Li, Hanzi Mao, Ross Girshick, and Kaiming He. Exploring plain vision transformer backbones for object detection. In *European Conference on Computer Vision*, pages 280–296. Springer, 2022. [10](#), [12](#)
- [47] Tsung-Yi Lin, Michael Maire, Serge Belongie, Lubomir Bourdev, Ross Girshick, James Hays, Pietro Perona, Deva Ramanan, C. Lawrence Zitnick, and Piotr Dollár. Microsoft coco: Common objects in context, 2015. [20](#)
- [48] Tsung-Yi Lin, Michael Maire, Serge Belongie, James Hays, Pietro Perona, Deva Ramanan, Piotr Dollár, and C Lawrence Zitnick. Microsoft coco: Common objects in context. In *Computer Vision—ECCV 2014: 13th European Conference, Zurich, Switzerland, September 6–12, 2014, Proceedings, Part V 13*, pages 740–755. Springer, 2014. [2](#), [9](#), [10](#), [15](#)
- [49] Jiang Liu, Hui Ding, Zhaowei Cai, Yuting Zhang, Ravi Kumar Satzoda, Vijay Mahadevan, and R Manmatha. Polyformer: Referring image segmentation as sequential polygon generation. In *Proceedings of the IEEE/CVF Conference on Computer Vision and Pattern Recognition*, pages 18653–18663, 2023. [9](#), [11](#)
- [50] Shilong Liu, Zhaoyang Zeng, Tianhe Ren, Feng Li, Hao Zhang, Jie Yang, Chunyuan Li, Jianwei Yang, Hang Su, Jun Zhu, et al. Grounding dino: Marrying dino with grounded pre-training for open-set object detection. *arXiv preprint arXiv:2303.05499*, 2023. [6](#)
- [51] Ze Liu, Yutong Lin, Yue Cao, Han Hu, Yixuan Wei, Zheng Zhang, Stephen Lin, and Baining Guo. Swin transformer: Hierarchical vision transformer using shifted windows, 2021. [10](#), [11](#), [12](#)
- [52] Zhuang Liu, Hanzi Mao, Chao-Yuan Wu, Christoph Feichtenhofer, Trevor Darrell, and Saining Xie. A convnet for the 2020s. In *Proceedings of the IEEE/CVF conference on computer vision and pattern recognition*, pages 11976–11986, 2022. [12](#)

- [53] Ilya Loshchilov and Frank Hutter. Sgdr: Stochastic gradient descent with warm restarts, 2017. [9](#)
- [54] Ilya Loshchilov and Frank Hutter. Decoupled weight decay regularization, 2019. [9](#), [11](#)
- [55] Jiasen Lu, Christopher Clark, Rowan Zellers, Roozbeh Mottaghi, and Aniruddha Kembhavi. Unified-io: A unified model for vision, language, and multi-modal tasks, 2022. [3](#), [4](#), [10](#), [14](#), [15](#)
- [56] Junhua Mao, Jonathan Huang, Alexander Toshev, Oana Camburu, Alan L Yuille, and Kevin Murphy. Generation and comprehension of unambiguous object descriptions. In *Proceedings of the IEEE conference on computer vision and pattern recognition*, pages 11–20, 2016. [2](#), [20](#)
- [57] Kenneth Marino, Mohammad Rastegari, Ali Farhadi, and Roozbeh Mottaghi. Ok-vqa: A visual question answering benchmark requiring external knowledge, 2019. [20](#)
- [58] Aaron van den Oord, Yazhe Li, and Oriol Vinyals. Representation learning with contrastive predictive coding. *arXiv preprint arXiv:1807.03748*, 2018. [14](#)
- [59] Zhiliang Peng, Li Dong, Hangbo Bao, Qixiang Ye, and Furu Wei. BEiT v2: Masked image modeling with vector-quantized visual tokenizers. 2022. [12](#)
- [60] Zhiliang Peng, Wenhui Wang, Li Dong, Yaru Hao, Shaohan Huang, Shuming Ma, and Furu Wei. Kosmos-2: Grounding multimodal large language models to the world. *arXiv preprint arXiv:2306.14824*, 2023. [7](#), [9](#), [10](#), [34](#), [35](#)
- [61] Bryan A Plummer, Liwei Wang, Chris M Cervantes, Juan C Caicedo, Julia Hockenmaier, and Svetlana Lazebnik. Flickr30k entities: Collecting region-to-phrase correspondences for richer image-to-sentence models. In *Proceedings of the IEEE international conference on computer vision*, pages 2641–2649, 2015. [2](#), [9](#)
- [62] Jordi Pont-Tuset, Jasper Uijlings, Soravit Changpinyo, Radu Soricut, and Vittorio Ferrari. Connecting vision and language with localized narratives. In *ECCV*, 2020. [20](#)
- [63] Filip Radenovic, Abhimanyu Dubey, Abhishek Kadian, Todor Mihaylov, Simon Vandenhende, Yash Patel, Yi Wen, Vignesh Ramanathan, and Dhruv Mahajan. Filtering, distillation, and hard negatives for vision-language pre-training. *arXiv preprint arXiv:2301.02280*, 2023. [5](#), [8](#)
- [64] Alec Radford, Jong Wook Kim, Chris Hallacy, Aditya Ramesh, Gabriel Goh, Sandhini Agarwal, Girish Sastry, Amanda Askell, Pamela Mishkin, Jack Clark, et al. Learning transferable visual models from natural language supervision. In *International conference on machine learning*, pages 8748–8763. PMLR, 2021. [2](#), [7](#), [9](#), [14](#), [15](#)
- [65] Alec Radford, Jeff Wu, Rewon Child, David Luan, Dario Amodei, and Ilya Sutskever. Language models are unsupervised multitask learners. 2019. [1](#), [2](#)
- [66] Colin Raffel, Noam Shazeer, Adam Roberts, Katherine Lee, Sharan Narang, Michael Matena, Yanqi Zhou, Wei Li, and Peter J Liu. Exploring the limits of transfer learning with a unified text-to-text transformer. *The Journal of Machine Learning Research*, 21(1):5485–5551, 2020. [1](#), [2](#)
- [67] Jeff Rasley, Samyam Rajbhandari, Olatunji Ruwase, and Yuxiong He. DeepSpeed: System optimizations enable training deep learning models with over 100 billion parameters. In *Proceedings of the 26th ACM SIGKDD International Conference on Knowledge Discovery & Data Mining*, pages 3505–3506, 2020. [9](#)
- [68] Christoph Schuhmann, Richard Vencu, Romain Beaumont, Robert Kaczmarczyk, Clayton Mullis, Aarush Katta, Theo Coombes, Jenia Jitsev, and Aran Komatsuzaki. Laion-400m: Open dataset of clip-filtered 400 million image-text pairs. *arXiv preprint arXiv:2111.02114*, 2021. [4](#)
- [69] Dustin Schwenk, Apoorv Khandelwal, Christopher Clark, Kenneth Marino, and Roozbeh Mottaghi. A-okvqa: A benchmark for visual question answering using world knowledge, 2022. [20](#)
- [70] Shuai Shao, Zeming Li, Tianyuan Zhang, Chao Peng, Gang Yu, Xiangyu Zhang, Jing Li, and Jian Sun. Objects365: A large-scale, high-quality dataset for object detection. In *Proceedings of the IEEE/CVF international conference on computer vision*, pages 8430–8439, 2019. [4](#), [5](#), [7](#), [20](#)
- [71] Piyush Sharma, Nan Ding, Sebastian Goodman, and Radu Soricut. Conceptual captions: A cleaned, hypernymed, image alt-text dataset for automatic image captioning. In *Proceedings of ACL*, 2018. [4](#)
- [72] Oleksii Sidorov, Ronghang Hu, Marcus Rohrbach, and Amanpreet Singh. Textcaps: a dataset for image captioning with reading comprehension, 2020. [20](#)
- [73] Amanpreet Singh, Vivek Natarajan, Meet Shah, Yu Jiang, Xinlei Chen, Dhruv Batra, Devi Parikh, and Marcus Rohrbach. Towards vqa models that can read. In *Proceedings of the IEEE/CVF conference on computer vision and pattern recognition*, pages 8317–8326, 2019. [20](#)
- [74] Kihyuk Sohn. Improved deep metric learning with multi-class n-pair loss objective. *Advances in neural information processing systems*, 29, 2016. [14](#)
- [75] Chen Sun, Abhinav Shrivastava, Saurabh Singh, and Abhinav Gupta. Revisiting unreasonable effectiveness of data in deep learning era. In *Proceedings of the IEEE international conference on computer vision*, pages 843–852, 2017. [15](#)
- [76] Ilya Sutskever, Oriol Vinyals, and Quoc V Le. Sequence to sequence learning with neural networks. *Advances in neural information processing systems*, 27, 2014. [2](#)
- [77] Ashish Vaswani, Noam Shazeer, Niki Parmar, Jakob Uszkoreit, Llion Jones, Aidan N Gomez, Łukasz Kaiser, and Illia Polosukhin. Attention is all you need. In *Advances in neural information processing systems*, pages 5998–6008, 2017. [4](#)
- [78] Jianfeng Wang, Zhengyuan Yang, Xiaowei Hu, Linjie Li, Kevin Lin, Zhe Gan, Zicheng Liu, Ce Liu, and Lijuan Wang. Git: A generative image-to-text transformer for vision and language, 2022. [2](#), [10](#), [14](#)
- [79] Peng Wang, An Yang, Rui Men, Junyang Lin, Shuai Bai, Zhikang Li, Jianxin Ma, Chang Zhou, Jingren Zhou, and Hongxia Yang. Ofa: Unifying architectures, tasks, and modalities through a simple sequence-to-sequence learning framework, 2022. [3](#), [4](#), [14](#)
- [80] Nic M Weststrate, Susan Bluck, and Judith Glück. Wisdom of the crowd. *The Cambridge handbook of wisdom*, pages 97–121, 2019. [2](#)

- [81] Sanghyun Woo, Shoubhik Debnath, Ronghang Hu, Xinlei Chen, Zhuang Liu, In So Kweon, and Saining Xie. Convnext v2: Co-designing and scaling convnets with masked autoencoders. In *Proceedings of the IEEE/CVF Conference on Computer Vision and Pattern Recognition*, pages 16133–16142, 2023. 10, 11, 12
- [82] Tete Xiao, Yingcheng Liu, Bolei Zhou, Yuning Jiang, and Jian Sun. Unified perceptual parsing for scene understanding. In *Proceedings of the European conference on computer vision (ECCV)*, pages 418–434, 2018. 2, 11
- [83] Zhenda Xie, Zheng Zhang, Yue Cao, Yutong Lin, Jianmin Bao, Zhuliang Yao, Qi Dai, and Han Hu. Simmim: A simple framework for masked image modeling. In *Proceedings of the IEEE/CVF Conference on Computer Vision and Pattern Recognition*, pages 9653–9663, 2022. 12
- [84] Bin Yan, Yi Jiang, Jiannan Wu, Dong Wang, Ping Luo, Zehuan Yuan, and Huchuan Lu. Universal instance perception as object discovery and retrieval. In *Proceedings of the IEEE/CVF Conference on Computer Vision and Pattern Recognition*, pages 15325–15336, 2023. 9, 11
- [85] Jianwei Yang, Chunyuan Li, Xiyang Dai, and Jianfeng Gao. Focal modulation networks. *Advances in Neural Information Processing Systems*, 35:4203–4217, 2022. 10, 12
- [86] Jianwei Yang, Chunyuan Li, Pengchuan Zhang, Xiyang Dai, Bin Xiao, Lu Yuan, and Jianfeng Gao. Focal self-attention for local-global interactions in vision transformers. *arXiv preprint arXiv:2107.00641*, 2021. 10, 12
- [87] Jianwei Yang, Chunyuan Li, Pengchuan Zhang, Bin Xiao, Ce Liu, Lu Yuan, and Jianfeng Gao. Unified contrastive learning in image-text-label space, 2022. 9, 12
- [88] Zhengyuan Yang, Zhe Gan, Jianfeng Wang, Xiaowei Hu, Faisal Ahmed, Zicheng Liu, Yumao Lu, and Lijuan Wang. Unitab: Unifying text and box outputs for grounded vision-language modeling. In *European Conference on Computer Vision*, pages 521–539. Springer, 2022. 11
- [89] Sheng Kung Michael Yi, Mark Steyvers, Michael D Lee, and Matthew J Dry. The wisdom of the crowd in combinatorial problems. *Cognitive science*, 36(3):452–470, 2012. 2
- [90] Haoxuan You, Haotian Zhang, Zhe Gan, Xianzhi Du, Bowen Zhang, Zirui Wang, Liangliang Cao, Shih-Fu Chang, and Yinfei Yang. Ferret: Refer and ground anything anywhere at any granularity, 2023. 11
- [91] Peter Young, Alice Lai, Micah Hodosh, and Julia Hockenmaier. From image descriptions to visual denotations: New similarity metrics for semantic inference over event descriptions. *Transactions of the Association for Computational Linguistics*, 2:67–78, 2014. 3
- [92] Jiahui Yu, Zirui Wang, Vijay Vasudevan, Legg Yeung, Mojtaba Seyedhosseini, and Yonghui Wu. Coca: Contrastive captioners are image-text foundation models, 2022. 9, 10, 14
- [93] Licheng Yu, Patrick Poirson, Shan Yang, Alexander C Berg, and Tamara L Berg. Modeling context in referring expressions. In *Computer Vision–ECCV 2016: 14th European Conference, Amsterdam, The Netherlands, October 11–14, 2016, Proceedings, Part II 14*, pages 69–85. Springer, 2016. 2, 20
- [94] Licheng Yu, Patrick Poirson, Shan Yang, Alexander C. Berg, and Tamara L. Berg. Modeling context in referring expressions. In Bastian Leibe, Jiri Matas, Nicu Sebe, and Max Welling, editors, *Computer Vision – ECCV 2016*, pages 69–85, Cham, 2016. Springer International Publishing. 9
- [95] Lu Yuan, Dongdong Chen, Yi-Ling Chen, Noel Codella, Xiyang Dai, Jianfeng Gao, Houdong Hu, Xuedong Huang, Boxin Li, Chunyuan Li, Ce Liu, Mengchen Liu, Zicheng Liu, Yumao Lu, Yu Shi, Lijuan Wang, Jianfeng Wang, Bin Xiao, Zhen Xiao, Jianwei Yang, Michael Zeng, Luowei Zhou, and Pengchuan Zhang. Florence: A new foundation model for computer vision. *arXiv preprint arXiv:2111.11432*, 2021. 2, 6, 9, 14
- [96] Xiaohua Zhai, Alexander Kolesnikov, Neil Houlsby, and Lucas Beyer. Scaling vision transformers. In *Proceedings of the IEEE/CVF Conference on Computer Vision and Pattern Recognition*, pages 12104–12113, 2022. 15
- [97] Hao Zhang, Feng Li, Shilong Liu, Lei Zhang, Hang Su, Jun Zhu, Lionel M Ni, and Heung-Yeung Shum. Dino: Detr with improved denoising anchor boxes for end-to-end object detection. *arXiv preprint arXiv:2203.03605*, 2022. 2, 6, 9, 10
- [98] Bolei Zhou, Hang Zhao, Xavier Puig, Sanja Fidler, Adela Barriuso, and Antonio Torralba. Scene parsing through ade20k dataset. In *Proceedings of the IEEE conference on computer vision and pattern recognition*, pages 633–641, 2017. 2, 11
- [99] Chaoyang Zhu, Yiyi Zhou, Yunhang Shen, Gen Luo, Xingjia Pan, Mingbao Lin, Chao Chen, Lijuan Cao, Xiaoshuai Sun, and Rongrong Ji. Seqtr: A simple yet universal network for visual grounding. In *European Conference on Computer Vision*, pages 598–615. Springer, 2022. 11
- [100] Xizhou Zhu, Weijie Su, Lewei Lu, Bin Li, Xiaogang Wang, and Jifeng Dai. Deformable detr: Deformable transformers for end-to-end object detection. *arXiv preprint arXiv:2010.04159*, 2020. 9

A. Supported Tasks and Annotations in Florence-2

Task	Annotation Type	Prompt Input	Output
Caption	Text	Image, text	Text
Detailed caption	Text	Image, text	Text
More detailed caption	Text	Image, text	Text
Region proposal	Region	Image, text	Region
Object detection	Region-Text	Image, text	Text, region
Dense region caption	Region-Text	Image, text	Text, region
Phrase grounding	Text-Phrase-Region	Image, text	Text, region
Referring expression comprehension	Region-Text	Image, text	Text, region
Open vocabulary detection	Region-Text	Image, text	Text, region
Referring segmentation	Region-Text	Image, text	Text, region
Region to text	Region-Text	Image, text, region	Text
Text detection and recognition	Region-Text	Image, text	Text, region

Table 13. Supported Tasks and annotations used for *Florence-2* pretraining.

B. Supervised Data Collection for Generalist Model Fine-tuning

Task	Dataset
Caption	COCO [13]
Text Caption	TextCaps [72]
Paragraph caption	Stanford Paragraph Caption [35]
Detailed caption	Localized Narratives [62]
Detection	COCO [47], Object365* [70], Open Images* [39]
Phrase Grounding	Flickr30k, Object365* [70], Open Images* [39]
Referring expression	RefCOCO-mix (RefCOCO, RefCOCO+, RefCOCOg) [31, 56, 93]
Referring expression segmentation	RefCOCO-mix (RefCOCO, RefCOCO+, RefCOCOg) [31, 56, 93]
Region to category	COCO [47], Object365* [70], Open Images* [39]
Region to polygon	COCO [47] (after deduplicating RefCOCO-mix val)
VQA	VQAv2 [22], OKVQA [57], AOKVQA [69], TextVQA [73], ViZWiz VQA [23]
OCR	Subset from <i>FLD-5B</i> OCR (2 million samples)

Table 14. Collection of dataset for finetuning one single generalist model for downstream tasks evaluation. * indicates using the annotations from *FLD-5B*, which merges original annotations with ours.

C. Model Configuration

Model	Image Encoder (DaViT)				Encoder-Decoder (Transformer)			
	dimensions	blocks	heads/groups	#params	encoder layers	decoder layers	dimensions	#params
<i>Florence-2-B</i>	[128, 256, 512, 1024]	[1, 1, 9, 1]	[4, 8, 16, 32]	90M	6	6	768	140M
<i>Florence-2-L</i>	[256, 512, 1024, 2048]	[1, 1, 9, 1]	[8, 16, 32, 64]	360M	12	12	1024	410M

Table 15. Model configuration of different size.

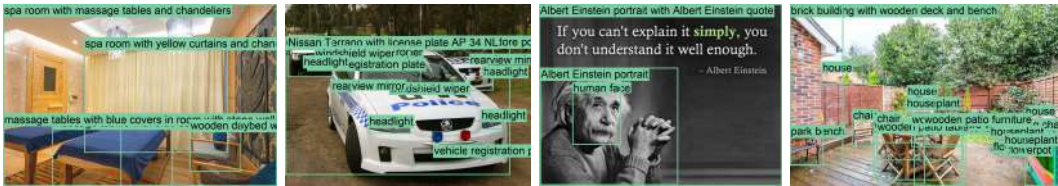
D. More Examples of Annotations in *FLD-5B*



(a) Region only



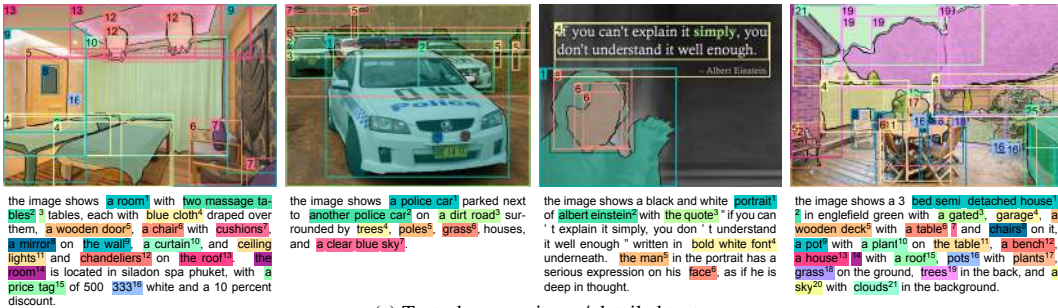
(b) Region w/ phrases



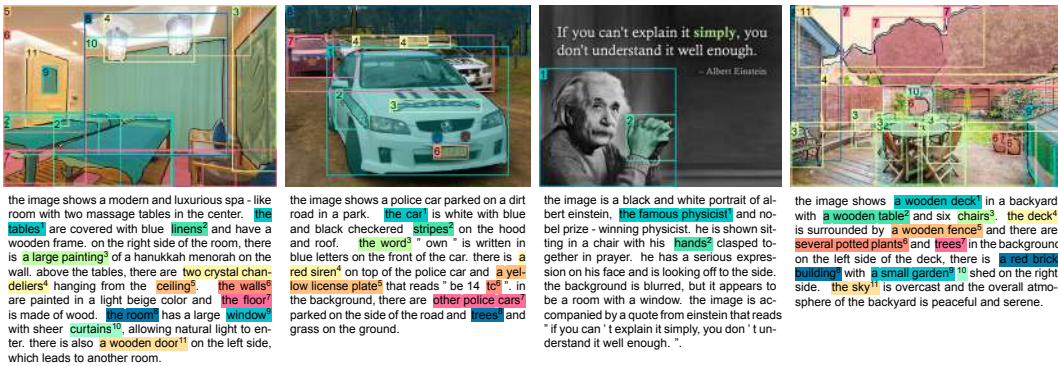
(c) Region w/ brief text



(d) Text-phrase-region w/ brief text



(e) Text-phrase-region w/ detailed text




(f) Text-phrase-region w/ more detailed text

Figure 8. Examples of annotations in *FLD-5B*.



(a) Region only



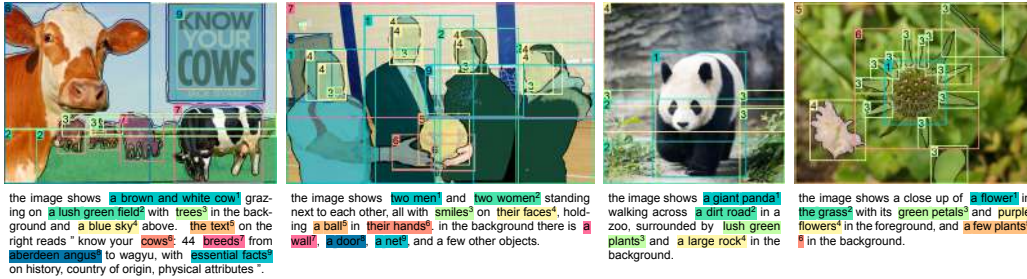
(b) Region w/ phrases



(c) Region w/ brief text



(d) Text-phrase-region w/ brief text



(e) Text-phrase-region w/ detailed text



(f) Text-phrase-region w/ more detailed text

Figure 9. Examples of annotations in *FLD-5B* (continued).

E. Qualitative Evaluation and Visualization Results

E.1. Detailed Image Caption

Detailed Image Caption

Prompt: Describe with a paragraph what is shown in the image.



The image is a hand-drawn illustration of a glass of gin and tonic. The glass is filled with ice cubes, lime slices, and a slice of lemon. There is a straw sticking out of the top of the glass. The background is a light green color with a grungy texture. On the right side of the image, there is a list of ingredients written in black ink. The text reads "Gin & Tonic" and "2oz gin, 5oz tonic water, 2-4 ice cubes lime slice for garnish".



The image shows the interior of a grocery store with a large variety of fruits and vegetables on display. The store has a high ceiling with green and white striped awnings, and the floor is made of wood. There are rows of wooden crates filled with different types of fruits, including apples, oranges, lemons, limes, and limes. The crates are arranged in neat rows, and there are price tags attached to each crate. In the background, there are shelves stocked with various items such as fruits, vegetables, and other grocery items. The overall atmosphere of the store is bright and colorful, with a sense of freshness and abundance.



The image is a movie poster for the film "Harry Potter and the Sorcerer's Stone" starring Ron Weasley. The poster features a young boy, Ron Weasley, standing in front of a dark background with a castle-like structure in the background. He is wearing a school uniform with a Gryffindor crest on his jacket and a red tie. He has blonde hair and is looking directly at the camera with a serious expression on his face. The title of the film is written in white text at the top of the poster, with the tagline "20 years of movie magic" written in smaller text below. The name "RON" is written at the bottom of the poster.



The image is a digital illustration of a girl hugging a white cat. The girl is wearing a pink sweater and has long brown hair. She is sitting on a green surface with several potted plants and flowers around her. The plants have green leaves and pink and white flowers. There are also two butterflies fluttering around the scene. The background is white. The overall style of the illustration is cartoon-like and playful.

Figure 10. Detailed captioning prediction results.


E.2. Visual Grounding

Visual Grounding

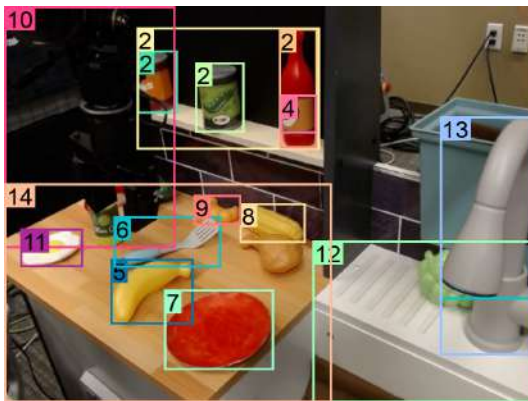
Prompt: Locate the phrases in the caption: {caption}



The image shows a group of five cartoon monsters. On the left side, there is a brown monster¹ with horns and a big smile on its face. Next to it, there are two smaller monsters², one black and one green. The black monster³ has two large horns on its head and is standing in the center of the group. The green monster⁴ on the right side is a green monster with big eyes and a long antennae. It is standing on its hind legs with its arms stretched out to the sides. In the middle of the image, there appears to be a small blue monster⁵ with a round head and two antennae on its back. The background is light beige with small green circles scattered around.



The image shows a cluttered room with a black and white checkered floor¹. On the right side of the image, there is a small white cabinet² with a television³ on top of it. Next to the cabinet, there are several items⁴ scattered on the floor, including a red blanket⁵, a wooden stool⁶, and a pile of trash. On top of the cabinet is a picture frame⁷ and a hat⁸. In the center of the room is a white refrigerator⁹ with a few items on top. The walls¹⁰ are painted white and there are a few clothes¹¹ hanging on a rack¹² on the left wall. The room appears to be in disarray, with some items strewn about and others scattered around.




The image shows a kitchen countertop with various kitchen items on it. On the left side of the countertop, there is a microscope with a black body and a white lens¹. Next to the microscope, there are two bottles of condiments² - one with a red label³ and the other with green. On top of the microscope is a yellow banana⁴, a blue spatula⁵, a red plate⁶, and a yellow corn⁷ on the cob. In the center of the image, there appears to be a frying pan⁸ with a fried egg⁹ on it, and on the right side is a white sink¹⁰ with a white faucet¹¹. The countertop¹² is made of wood and has a gray tile backsplash.

Figure 11. Visual grounding prediction results.

Visual Grounding

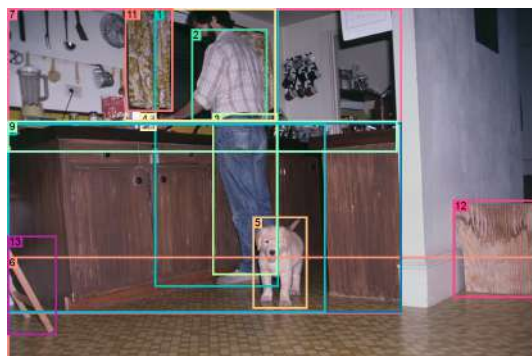
Prompt: Locate the phrases in the caption: {caption}



The image is a flat lay of various food items arranged on a white marble countertop. On the left side of the image, there is a piece of salmon¹. Next to it, there are slices of cheese², a glass of oil³, coffee beans⁴, a zucchini⁵, a bunch of strawberries⁶, two chicken breasts⁷, an avocado⁸ and a few whole spinach leaves⁹. In the center of the table, there appears to be a pile of ground beef¹⁰ on paper¹¹, two eggs¹², two orange bell peppers¹³, and some dark chocolate bars¹⁴. The items are arranged in a way that suggests they are being prepared for a meal.



The image shows a modern kitchen with a large window on the left side. The window¹ has a view of trees and greenery outside. On the left side of the image, there is a blue sofa² with a wooden coffee table in front of it. Above the table, there are three copper pendant lights³ hanging from the ceiling. There is a large island⁴ with a white countertop. There are two bar stools⁵ next to the table. In the center of the kitchen, there is a bottle green plants⁶ on the table. The floor⁷ is made of light-colored wood and the walls⁸ are painted in a dark blue color.



The image shows a man¹ standing in a kitchen with a small dog. The man¹ is wearing a plaid shirt² and jeans³ and is holding a red cup⁴ in his hand. The dog⁵ is a light brown color and is standing on a tiled floor⁶. The kitchen⁷ has wooden cabinets⁸ and a countertop⁹ with various kitchen utensils hanging on the wall. There is a window¹⁰ with yellow curtains¹¹ in the background. On the right side of the image, there is a wooden cutting board¹² and a wooden stool¹³.

Figure 12. Visual grounding prediction results. (continued)

E.3. Dense Region Caption

Dense Region Caption

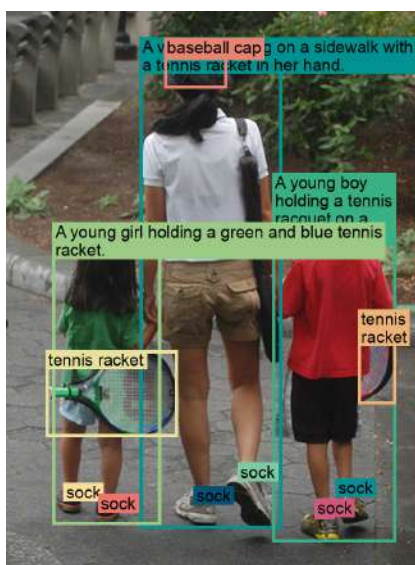

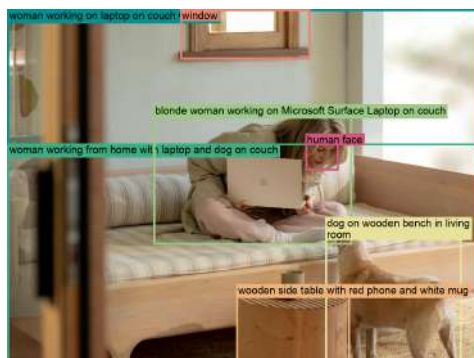

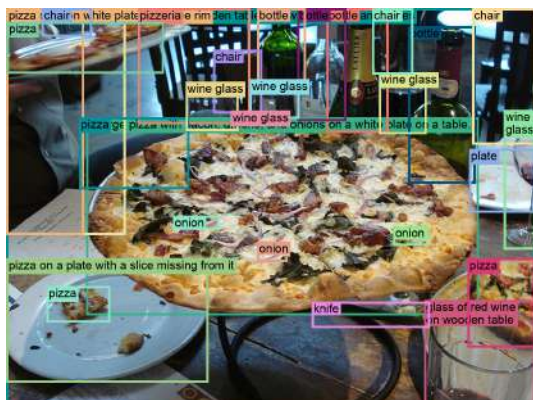


Figure 13. Dense region caption prediction results.

E.4. Open Vocabulary Detection

Open Vocabulary Object Detection

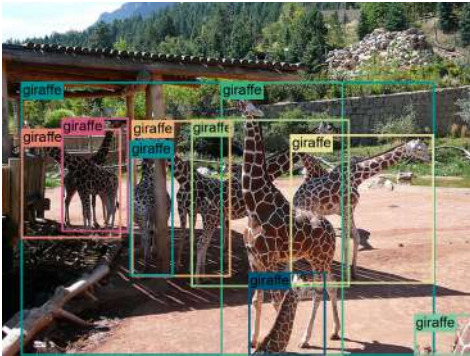
Prompt: Locate Five Alive juice box<and>Colgate toothpaste in the image.



Prompt: Locate Chewbacca in the image.



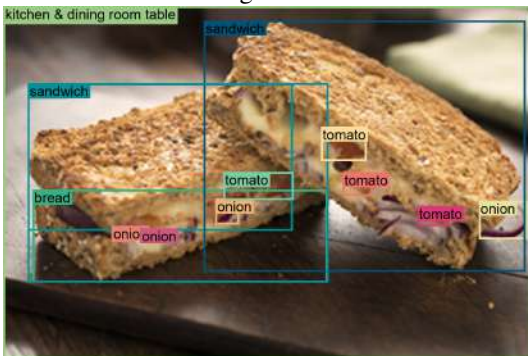
Prompt: Locate giraffe in the image.



Prompt: Locate Mercedes-Benz<and>M2<and>Audi in the image.



Prompt: Locate the objects with category name in the image.



Prompt: Locate the objects with category name in the image.

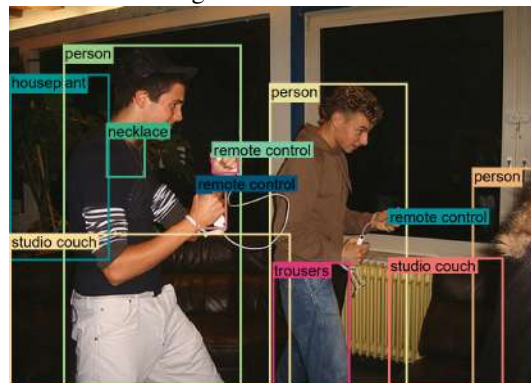



Figure 14. Open vocabulary object detection prediction results.

E.5. OCR

Ocr with region

Prompt: What is the text in the image, with regions?



Easy Stroganoff¹
 Brown 1 lb. ground beef in skillet²
 Add 1 can beef broth³
 1 can cream of mushroom soup⁴
 Cut in squares & add to above⁵
 1/ 8 oz pkg. cream cheese⁶
 Simmer 20-30 min.⁷
 Serve over hot rice / noodles.⁸
 Vintage. Recipes/Easy-Strogano⁹ Charlotte Miller¹⁰
 Tulsa¹¹



COFFEE+TEA¹ BLENDED²
 \$1.69/\$1.89/\$2.09³ \$3.49/\$3.99⁴
 Hot Coffee/Tea⁵ Taro⁶
 Iced Coffee/Tea⁷ Mango⁸
 Hot Chocolate⁹ Honeydew¹⁰
 \$3.49/\$3.99¹¹ Strawberry¹² Mocha¹³
 Thai Iced Tea / Coffee¹⁴ Caramel¹⁵
 \$1.99/\$2.29/\$2.59¹⁶ SPECIALTY Brew !!¹⁷
 Jasmine Green Tea¹⁸



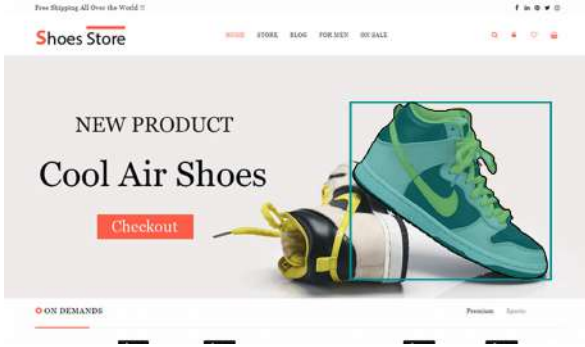
LEONARDO¹
 DICAPRIO²
 ROBERT³
 DE NIRO⁴
 LILY⁵
 GLADSTONE⁶
 A MARTIN SCORSESE PICTURE⁷
 KILLERS⁸
 OF⁹ FLOWER¹⁰
 MOON¹¹
 SCREENPLAY BY ERIC ROTH AND MARTIN SCORSESE DIRECTED BY MARTIN SCORSESE¹²
 ONLY IN THEATRES OCTOBER 20¹³

Figure 15. OCR with region prediction results.

E.6. Region to segmentation

Region to Segmentation

Prompt: What is the polygon mask of region
 $\langle \text{loc_586} \rangle \langle \text{loc_294} \rangle \langle \text{loc_929} \rangle \langle \text{loc_814} \rangle$



Prompt: What is the polygon mask of region
 $\langle \text{loc_317} \rangle \langle \text{loc_314} \rangle \langle \text{loc_893} \rangle \langle \text{loc_904} \rangle$




Prompt: What is the polygon mask of region
 $\langle \text{loc_541} \rangle \langle \text{loc_266} \rangle \langle \text{loc_692} \rangle \langle \text{loc_627} \rangle$



Prompt: What is the polygon mask of region
 $\langle \text{loc_583} \rangle \langle \text{loc_66} \rangle \langle \text{loc_794} \rangle \langle \text{loc_331} \rangle$



Prompt: What is the polygon mask of region
 $\langle \text{loc_386} \rangle \langle \text{loc_53} \rangle \langle \text{loc_759} \rangle \langle \text{loc_998} \rangle$



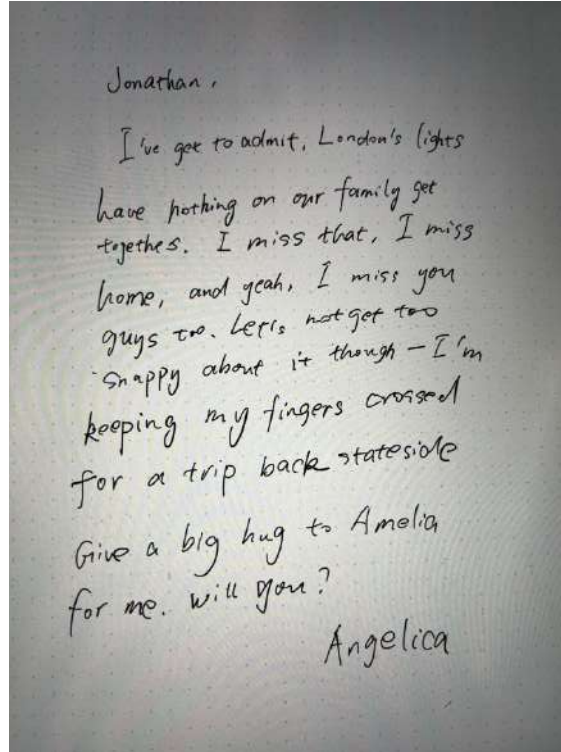
Prompt: What is the polygon mask of region
 $\langle \text{loc_102} \rangle \langle \text{loc_7} \rangle \langle \text{loc_375} \rangle \langle \text{loc_648} \rangle$



Figure 16. Region to segmentation prediction results.

F. Comparison with LMMs on Detailed Caption Task

Comparison with LMMs on Detailed Image Caption Task



Florence-2: The image is a photograph of a handwritten note from a person named Angelica. The note is written in black ink on a white background. The handwriting is neat and legible, and it appears to be a handwritten letter. The person's name, Jonathan, is written at the top of the note in a cursive font. Below the name, there is a note that reads, "I've got to admit, London's lights have nothing on our family get togethers. I miss that, I miss home, and yeah, I miss you guys too. Let's not get too snappy about it though - I'm keeping my fingers crossed for a trip back stateside. Give a big hug to Amelia for me. Will you?"

GPT-4V^a: The image shows a handwritten note addressed to Jonathan. The note conveys a personal message from the sender, Angelica, who admits to missing family gatherings and the feeling of home, contrasting it with the lights of London. Angelica expresses a longing to return stateside and asks Jonathan to give Amelia a big hug on her behalf. The tone of the note is casual and warm, with a sense of fondness and a hint of homesickness. The note is written informally, suggesting a close relationship between the sender and the recipients.

LLaVA^b: The image is a handwritten letter on a piece of paper, written by a person named Jonathan. The letter is addressed to someone named Angela, and it appears to be a heartfelt message expressing love and affection. The letter is written in cursive, giving it a personal and intimate touch.

MiniGPT-4^c: The image is a handwritten letter from an unknown person to someone named Angel. The letter is written in black ink on a piece of white paper. The letter is addressed to Angel and begins with the words, "Dear Angel,". The letter goes on to describe the writer's feelings about a recent event or situation, but the details are unclear. The letter ends with the words, "Sincerely, [Writer's Name]."

^a<https://chat.openai.com>

^b<https://llava.hliu.cc>

^c<https://huggingface.co/spaces/Vision-CAIR/minigpt4>

Figure 17. Comparison with LMMs on detailed caption task.

Comparison with LMMs on Detailed Image Caption Task



Florence-2: The image is a close-up of a red apple with a green label on it. The label has the text "FUJI 94131 USA" and a barcode on it, indicating that the apple is from the United States. The apple appears to be fresh and has a shiny texture. The background is white, making the apple stand out.

GPT-4V^a: The image displays a Fuji apple with a sticker indicating it is organic, along with the identifying number 94131, and specifying that it is from the USA. The apple has a reddish-pink skin with some yellow and green coloration, which is characteristic of Fuji apples. The apple is placed on a white background, which appears to be a textured fabric.

LLaVA^b: The image features a large, fresh, and ripe red apple sitting on a white surface. The apple has a sticker on it, which is likely a barcode or a label providing information about the product. The apple is prominently displayed, taking up a significant portion of the image.

MiniGPT-4^c: The image shows a red apple with a label on it that reads "Organic" in white letters. The apple is sitting on a white surface.

^a<https://chat.openai.com>

^b<https://llava.hliu.cc>

^c<https://huggingface.co/spaces/Vision-CAIR/minigpt4>

Figure 18. Comparison with LMMs on detailed caption task (continued).

Comparison with LMMs on Detailed Image Caption Task



Florence-2: The image shows a highway with multiple lanes. There are several vehicles on the road, including a black van and a red truck. On the left side of the image, there is a white semi-truck with the word "Martini" written on it. Above the highway, there are several bridges with cars and trucks on them. The sky is blue and there are trees and grass on the right side. In the center of the highway is a green sign that reads "Exit 94, Chamblee Tucker Rd, Mercer Univ."

GPT-4V^a: The image shows a highway scene with several lanes of traffic. There are overpasses with cars and trucks traveling over them, and the highway itself appears to be busy with vehicles, including a prominent black van in the foreground. A road sign indicates that Exit 94 for Chamblee-Tucker Rd and Mercer University is 1 1/4 miles ahead. The presence of the sign suggests that drivers in the right lanes will soon have the opportunity to take the exit to reach these destinations. The infrastructure suggests a well-traveled interstate or highway system, possibly in an urban or suburban area given the overpass complexity and road signage for local roads and institutions. The vehicles on the road are diverse, indicating a mix of commercial and personal transport.

LLaVA^b: The image depicts a busy highway with multiple lanes of traffic, including cars and trucks. There is a large truck driving on the highway, and several other trucks are also visible in the scene. The highway is filled with cars, and there is a traffic sign above the lanes, indicating the direction to Tucker Road. The scene captures the hustle and bustle of a typical day on a highway filled with vehicles.

MiniGPT-4^c: The image shows a highway with multiple lanes of traffic moving in both directions. There are several large bridges spanning the highway, and in the distance, there are mountains and a blue sky. There are also several large trucks and cars on the highway, including a black van in the center of the image. The road surface is smooth and well-maintained.

^a<https://chat.openai.com>

^b<https://llava.hliu.cc>

^c<https://huggingface.co/spaces/Vision-CAIR/minigpt4>

Figure 19. Comparison with LMMs on detailed caption task (continued).

Comparison with LMMs on Detailed Image Caption Task



Florence-2: The image shows a kitchen countertop with a laptop on it. The laptop is open and the screen is displaying a blue abstract design. On the countertop, there are various kitchen utensils hanging on a metal rack. The rack is attached to the wall above the sink and has a variety of kitchen tools hanging on it, including a grater, a spatula, a ladle, a spoon, and a whisk. There are also a few other kitchen items scattered around the counter. The countertop is made of wood and there is a wire rack at the bottom of the image.

GPT-4V^a: The image shows a modern kitchen setting where culinary tools are organized neatly on a rack against the wall. These tools include a variety of utensils such as a grater, tongs, a whisk, ladles, and spatulas. On the counter, there is an open laptop with a vibrant blue wallpaper on the screen, which suggests that someone might be using it for a recipe or as entertainment while cooking. In front of the laptop, there appears to be a cutting board with some chopped ingredients and a knife, indicating that food preparation is underway or has recently taken place. There are also some dried chilies and a plastic container that might contain other ingredients or spices, further suggesting cooking activities. The counter also has an electrical outlet and some covered sockets, and below the main counter, there are storage bins that likely hold additional kitchen supplies. The environment looks lived-in and practical, with a mix of technology and traditional cooking tools.

LLaVA^b: The image features a wooden kitchen counter with a laptop computer sitting on top of it. The laptop is open and displaying a picture of a cake. The counter is also cluttered with various kitchen utensils, including multiple spoons and knives, as well as a bowl. The scene suggests that someone might be using the laptop for cooking or baking purposes, possibly following a recipe or watching a tutorial.

MiniGPT-4^c: The image shows a kitchen counter with a laptop computer on it, a set of cooking utensils hanging from a rack above it, and a knife block on the counter. The laptop appears to be open, with a blue screen displaying an image of a kitchen. The utensils hanging from the rack include a spatula, a ladle, a whisk, and a cutting board. The knife block contains several knives, including a chef's knife, a paring knife, and a bread knife.

^a<https://chat.openai.com>

^b<https://llava.hliu.cc>

^c<https://huggingface.co/spaces/Vision-CAIR/minigpt4>

Figure 20. Comparison with LMMs on detailed caption task (continued).

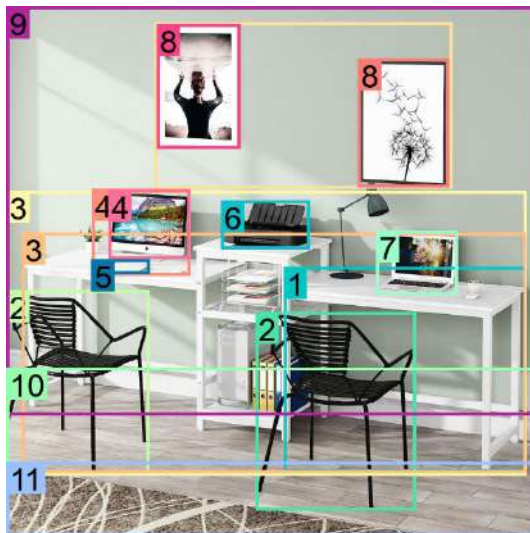
G. Comparison with Kosmos-2 on Detailed Caption and Grounding Tasks

Comparison on detailed caption and grounding tasks.



The image features a home office with two white desks, one on the left and the other on the right. The desks are connected by a white metal frame, creating a functional and stylish workspace. A laptop is placed on the desk on the far left, and a keyboard is visible on the other desk. Two chairs are placed in front of the desks, one closer to the left desk and the second one on its right side.

(a) Result from Kosmos-2.



The image shows a modern home office setup with two white desks³ and two black chairs². The desks³ are arranged in a corner of the room with a large window on the left side. On the right side of the desk, there is a computer monitor⁴, a keyboard⁶, a mouse, a printer⁵, and a laptop⁷. Above the computer monitor and keyboard, there are two framed pictures⁸ hanging on the wall. The walls⁹ are painted in a light green color and the floor¹⁰ is made of light-colored wood. The floor¹¹ is covered with a beige area rug with a geometric pattern. The overall style of the space is minimal and contemporary.

(b) Result from Florence-2.


Figure 21. Systematic comparison with Kosmos-2 [60] on detailed caption and grounding tasks. The models generate both the detailed caption and grounding results. The results of Kosmos-2 are from <https://huggingface.co/spaces/ydshieh/Kosmos-2>.

Comparison on detailed caption and grounding tasks.




(c) Result from Kosmos-2.

The image features a white dining table with a variety of food items on it. On the table, there is a bowl of bread, a bowl with a salad, and a plate with a side of yogurt. In addition to the food, there are two cups placed on the table. One cup is located near the left side of the table and the other cup is situated on the right side. The table is set with a fork and a knife, ready for a meal.



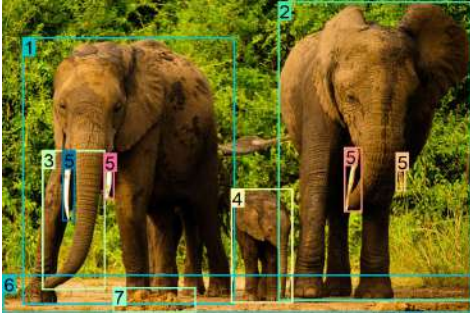
(d) Result from Florence-2.

The image shows a table with a basket of bread and a plate of salad. The basket is made of woven straw and has several slices of bread in it. Next to the basket, there is a small bowl of salad with a variety of vegetables, including lettuce, tomatoes, cucumbers, and feta cheese. There are also two salt and pepper shakers on the table. On the right side of the table, there are two white plates with a dollop of white sauce on them. The table is covered with a white tablecloth and there are a few other dishes and utensils scattered around. A person's hand can be seen in the top right corner of the image.



(e) Result from Kosmos-2.

The image features a family of elephants walking together in a lush green forest. The elephants are walking in a line, with one of them walking in front of the rest of the family. The family consists of a mother and her two calves, with the mother and the two calves walking side by side. The forest is filled with green trees, adding to the natural beauty of the scene.



(f) Result from Florence-2.

The image shows a group of three elephants standing in a dirt field with trees and bushes in the background. The elephants are standing close together, with the largest elephant in the center and two smaller ones on either side. The largest elephant on the left is standing with its trunk extended, while the smaller one is standing next to it. All three elephants have tusks and appear to be in their natural habitat. The ground is covered in dirt and there is a small pile of dirt in front of them. The overall mood of the image is peaceful and serene.

Figure 22. Systematic comparison with Kosmos-2 [60] on detailed caption and grounding tasks. The models generate both the detailed caption and grounding results. The results of Kosmos-2 are from <https://huggingface.co/spaces/ydshieh/Kosmos-2>. (continued)