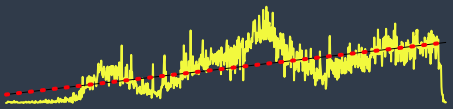


Hotel Revenue Analysis

Total Revenue : **\$9.44M**

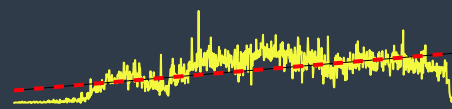
Average Daily Rate

\$106.41



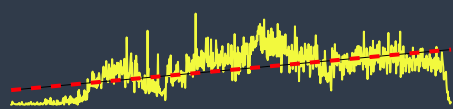
Discount Average

25.95%



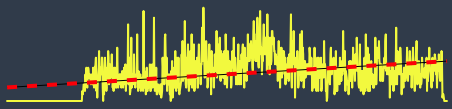
Total Nights

331.68K



Car Parking Spaces

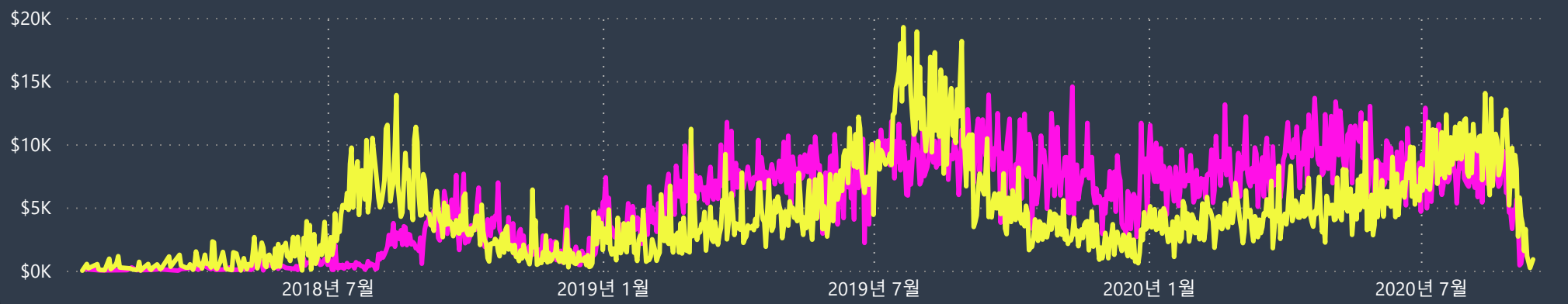
7.53K



country

All

Revenue by Reservation Status Date



hotel

All

Year	revenue	required parking spaces	% of parking space
2018	\$1,227,031.85	1,283.00	2.50%
2019	\$4,699,575.28	4,001.00	2.34%
2020	\$3,512,216.88	2,248.00	2.05%
Total	\$9,438,824.00	7,532.00	2.27%

reservation status date

2018-01-08 2020-09-14



Revenue by Hotel type

