



# Higher Education in Luzon in S.Y. 2016–2017, S.Y. 2017– 2018, and S.Y. 2018–2019

A research of five variables to display the current situation of higher education in Luzon for three school years.

**Study Background**



#F8FIEA



# Study Background

This study aims to display the current situation of higher education in the Luzon Island, the major educational hub of the Philippines, through:

checking whether all the colleges in Luzon are still within the range of the recommended faculty-to-student ratio; and

monitoring the progress of the colleges in Luzon for the S.Y. 2016–2017, S.Y. 2017–2018, and S.Y. 2018–2019 through its student and faculty population.

**Main Content**

**#533220**

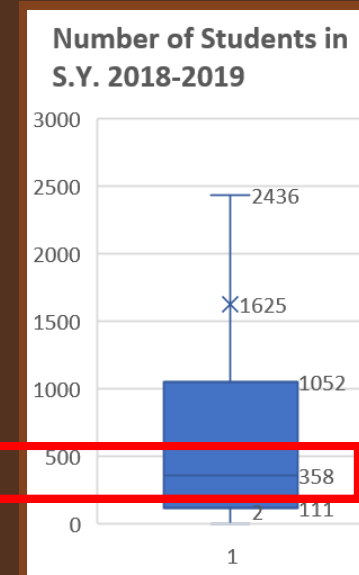
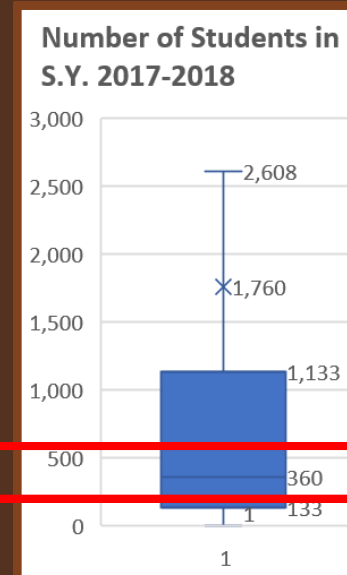
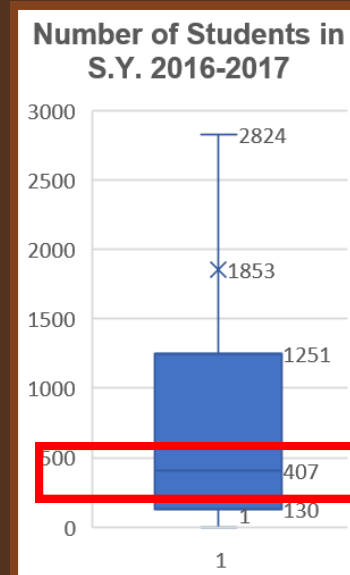
# Number of Students

Data

#F8F1EA

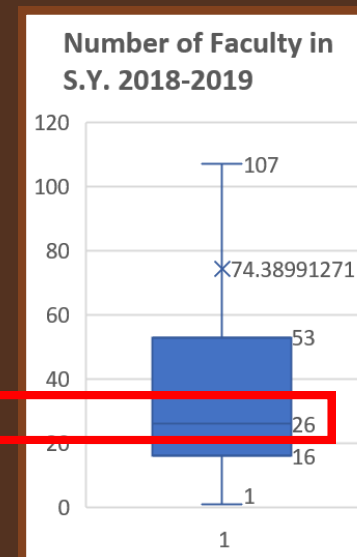
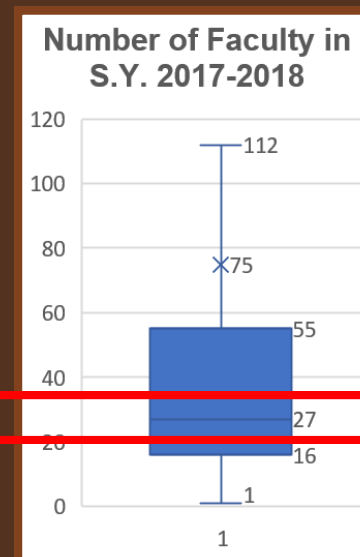
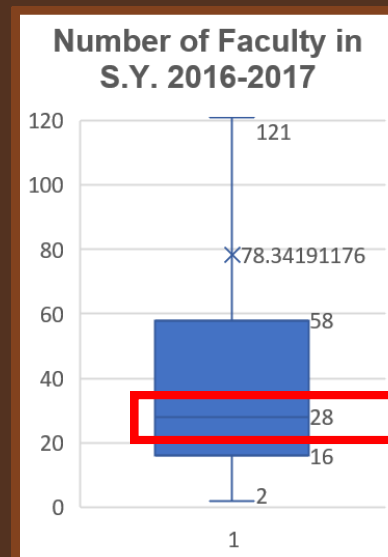


i



#F8F1EA

# Number of Students



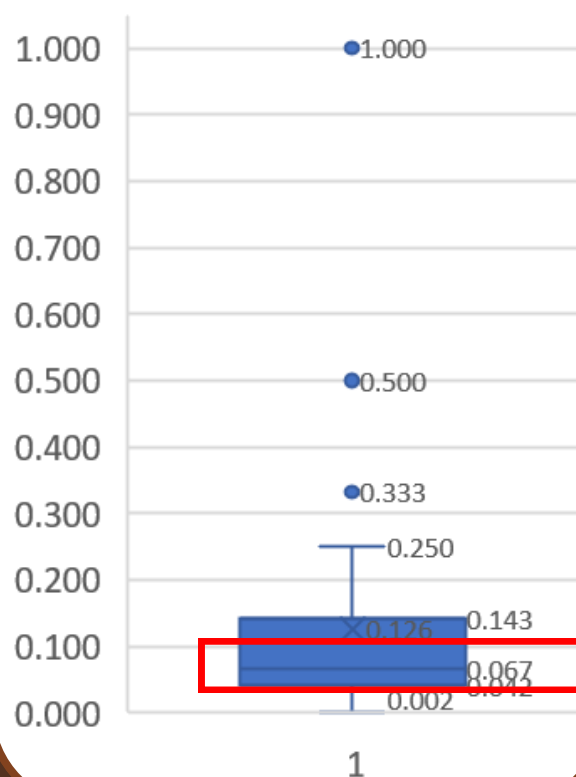
#533220

# Faculty-to-Student Ratio

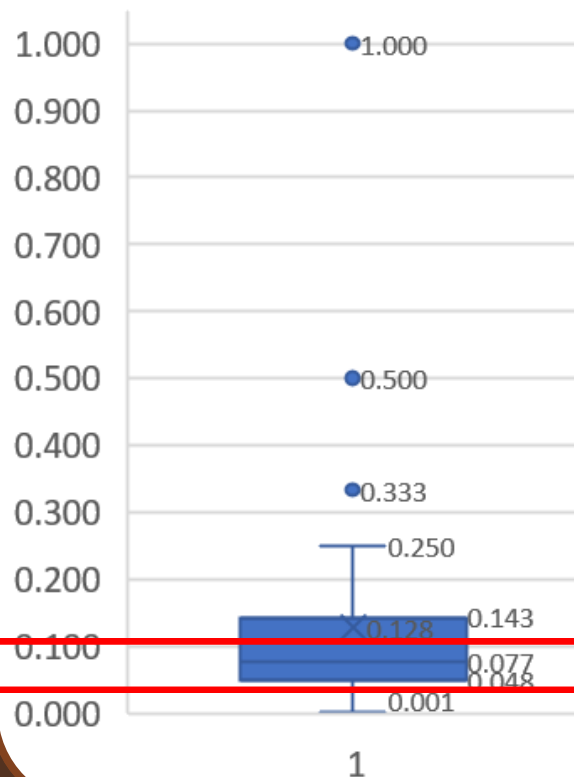
#F8F1EA

#F8F1EA

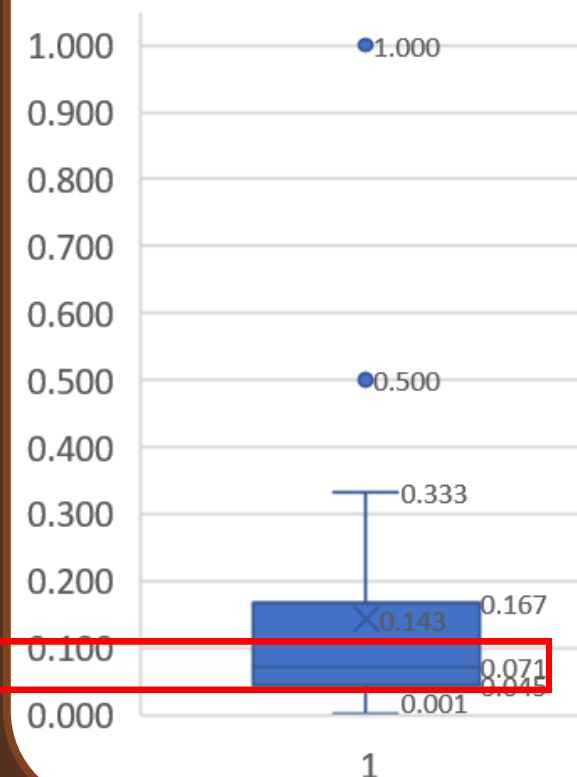
Faculty-to-Student Ratio  
in S.Y. 2016-2017



Faculty-to-Student Ratio  
in S.Y. 2017-2018



Faculty-to-Student Ratio  
in S.Y. 2018-2019






# Progress of the faculty–student ratio within the three school years

Data

#F8F1EA



S.Y.	MEDIAN
2016-2017	0.067
2017-2018	0.077
2018-2019	0.071

#F8F1EA

## The Standard

UNSATISFACTORY	STANDARD	SATISFACTORY
>1:25	1:25	<1:25
<0.04	0.04	>0.04

#533220



#F8F1EA



# Conclusion

<i>Highlights</i>	<i>Interpretation</i>
<b>Declines in the number of faculty and students in Luzon</b>	<b>A sign that may suggest poor leadership/high rates of drop-outs/high rates of unemployment</b>
<b>Faculty-to-student ratio being above 0.04 for the three school years</b>	<b>good standing of the faculty-student ratio</b>

The ideal faculty-student ratio, as stipulated by DepEd Executive Order No. 349, is 1:25 (0.04 in decimal form). These parameters suggest an improvement in the faculty-to-student ratio compared to the standard. In the academic years 2016–2017, 2017–2018, and 2018–2019, the median faculty-student ratios for colleges in Luzon were 0.067, 0.077, and 0.071, respectively. The analysis concludes that, over these three school years, the overall faculty-student ratio in state and private colleges in Luzon remained relatively satisfactory.

# References

#F8F1EA



Public vs Private Colleges: What's The Difference? – Crimson Education US. (n.d.).

Retrieved from Crimson Education:

<https://www.crimsoneducation.org/us/blog/public-vs-private-colleges/#:~:text=However%2C%20private%20colleges%20tend%20to,other%20academic%20resources%20and%20technology.>

Radcliff, B. (2023, September 27). How education and training affect the economy.

Retrieved from Investopedia:

<https://www.investopedia.com/articles/economics/09/education-training-advantages.asp#:~:text=Why%20Is%20Education%20Considered%20an,greater%20output%20and%20economic%20growth.>

Salita, D. C. (2023, October 9). Manila | Philippines, Luzon, Population, Map, Climate, & Facts. Retrieved from Encyclopedia Britannica: #F8F1EA

<https://www.britannica.com/place/Manila>