

# 2019 NYC Yellow Taxi Trip Overview

## Overview

Total Revenue

\$1,604,289,371.62

Total Number of Trips

84,152,418

Total Passenger Count

131,504,474

Total Miles Distance Traveled

251,184,246.48

Average Total Cost per Trip

\$19.06

Average Tip Amount per Trip

\$2.20

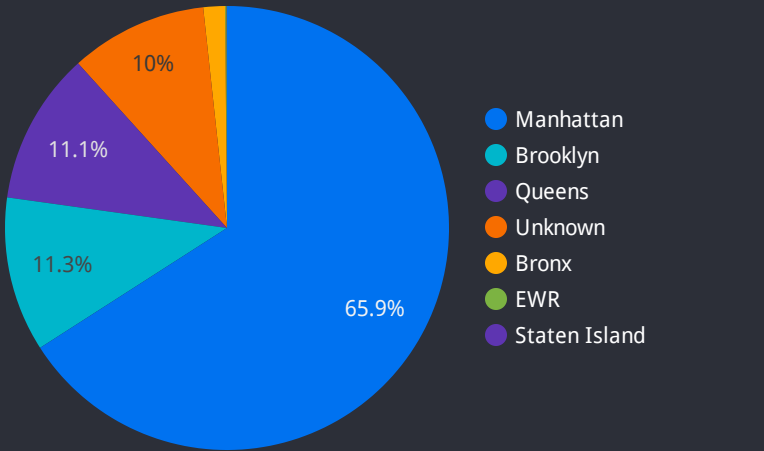
Average Passanger Count per Trip

1.56

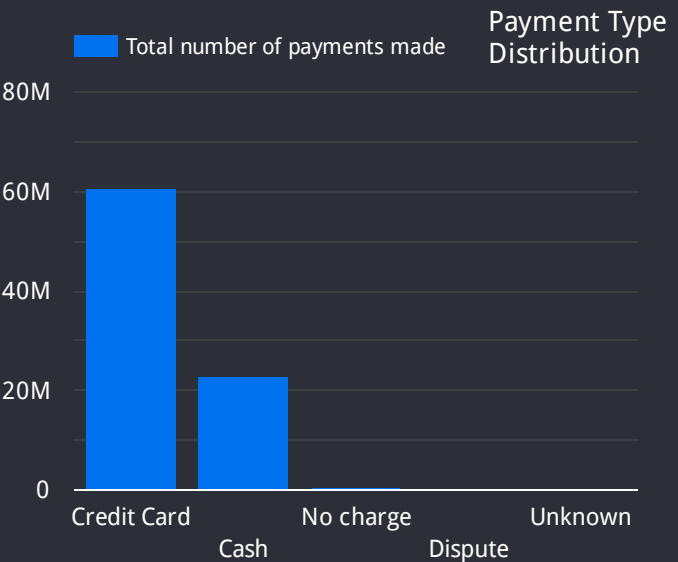
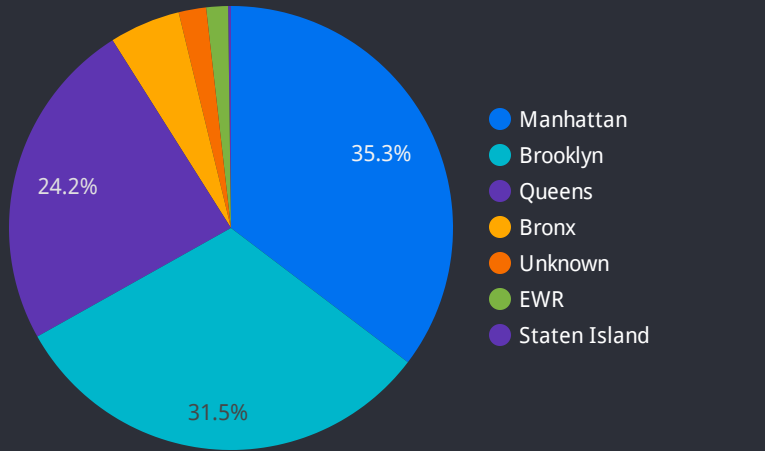
Average Distance Traveled per Trip

2.98

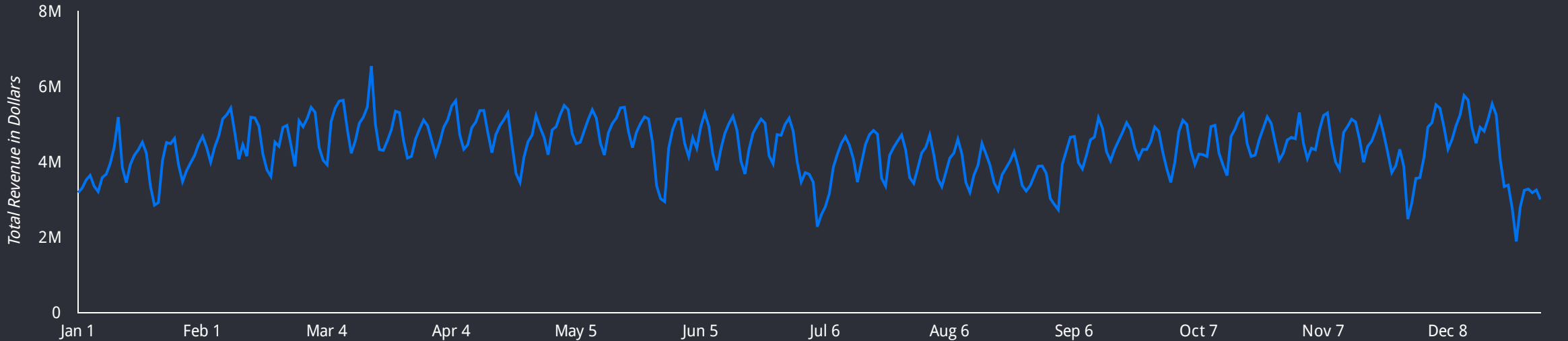
Trip Pickup Location Distribution Chart



Trip Dropoff Location Distribution Chart



## Generated Revenue per Month



## Details

Trip pickup date	Drop off date	Location	Trip Distance (miles)	Total Trip Cost	Tip Amount	Tolls Cost	Payment Type
Dec 31, 2019, 9:33:01 PM	Dec 31, 2019, 9:35:46 PM	Manhattan	0	\$8.40	\$1.10	\$0.00	Credit Card
Dec 31, 2019, 8:05:53 PM	Dec 31, 2019, 8:16:40 PM	Manhattan	0.76	\$14.12	\$2.82	\$0.00	Credit Card
Dec 31, 2019, 5:48:44 PM	Dec 31, 2019, 5:50:03 PM	Manhattan	0.37	\$10.14	\$2.34	\$0.00	Credit Card
Dec 31, 2019, 1:27:07 AM	Dec 31, 2019, 1:35:08 AM	Unknown	1.2	\$9.95	\$1.65	\$0.00	Credit Card
Dec 31, 2019, 12:28:06 AM	Dec 31, 2019, 12:30:34 AM	Manhattan	0.65	\$6.36	\$1.06	\$0.00	Credit Card
Dec 30, 2019, 11:31:56 PM	Dec 30, 2019, 11:33:03 PM	Manhattan	0	\$15.30	\$1.00	\$0.00	Credit Card

1 - 100 / 104153 < >