

NarFFL Premier - Bacon North (124676) Week 6 Report

Enjoying the app? Please consider donating to support its development:

[Donate](#)

Metrics	Page
League Standings	2
Playoff Probabilities	2
League Median Matchup Standings	3
Team Power Rankings	4
Team Z-Score Rankings	4
Team Score Rankings	5
Team Coaching Efficiency Rankings	5
Team Luck Rankings	5
Team Optimal Score Rankings	6
Bad Boy Rankings	7
Beef Rankings	7
High Roller Rankings	7
Top Performers	Page
Weekly Top Scorers	8
Weekly Low Scorers	8
Weekly Highest Coaching Efficiency	8
Charts	Page
Time Series Charts	9
Teams	Page
Consistently Mediocre (Part 1)	10
Consistently Mediocre (Part 2)	11
Cosmic Gumbo (Part 1)	12
Cosmic Gumbo (Part 2)	13
Enhjorninger (Part 1)	14
Enhjorninger (Part 2)	15
I Like to Marv It, Marv It (Part 1)	16
I Like to Marv It, Marv It (Part 2)	17
Koltan's Dumpster Fire (Part 1)	18
Koltan's Dumpster Fire (Part 2)	19
MaxwellsDaemon HHH (Part 1)	20
MaxwellsDaemon HHH (Part 2)	21
Puppytossedsalad TBDs (Part 1)	22
Puppytossedsalad TBDs (Part 2)	23
Sour x QB Killers (Part 1)	24
Sour x QB Killers (Part 2)	25
Squirmin's Lions Fan Emotional... (Part 1)	26
Squirmin's Lions Fan Emotional... (Part 2)	27
Westexasman's Pack Attack (Part 1)	28
Westexasman's Pack Attack (Part 2)	29
dontcthis dire repercussions (Part 1)	30
dontcthis dire repercussions (Part 2)	31
yngvius11's Fantasy Football T... (Part 1)	32
yngvius11's Fantasy Football T... (Part 2)	33

League Standings

Division 1

Place	Team	Manager	Record	Division	Points For	Points Against	Streak	FAAB	Moves	Trades
3	<i>Westexasman's Pack...†</i>	<i>westexasma...</i>	<i>4-2-0 (0.667)</i>	<i>3-0-0 (1.000)</i>	<i>753.94</i>	<i>678.06</i>	<i>L-1</i>	<i>\$100</i>	<i>0*</i>	<i>0*</i>
5	Enhjorner	repeat840t...	3-3-0 (0.500)	2-1-0 (0.667)	713.88	667.38	L-1	\$98	2*	0*
7	dontcthis dire reper...	dontcthis	3-3-0 (0.500)	1-2-0 (0.333)	669.98	635.78	L-1	\$70	2*	0*
12	Squirmin's Lions Fan...	squirmin	2-4-0 (0.333)	0-3-0 (0.000)	575.96	693.72	W-1	\$72	0*	0*

Division 2

Place	Team	Manager	Record	Division	Points For	Points Against	Streak	FAAB	Moves	Trades
4	<i>yngvius11's Fantasy...†</i>	<i>yngvius11</i>	<i>3-3-0 (0.500)</i>	<i>2-1-0 (0.667)</i>	<i>718.30</i>	<i>709.98</i>	<i>W-1</i>	<i>\$60</i>	<i>2*</i>	<i>0*</i>
6	Sour_x QB Killers	Sour_X	3-3-0 (0.500)	1-2-0 (0.333)	778.06	694.08	L-1	\$98	4*	0*
8	MaxwellsDaemon HHH	MaxwellsDa...	3-3-0 (0.500)	1-2-0 (0.333)	637.38	662.92	W-1	\$80	2*	0*
9	Cosmic Gumbo	KuatoBarad...	2-4-0 (0.333)	2-1-0 (0.667)	727.74	781.08	L-3	\$18	4*	0*

Division 3

Place	Team	Manager	Record	Division	Points For	Points Against	Streak	FAAB	Moves	Trades
1	<i>Consistently Medioc...†</i>	<i>crewton</i>	<i>5-1-0 (0.833)</i>	<i>2-1-0 (0.667)</i>	<i>761.00</i>	<i>702.16</i>	<i>W-4</i>	<i>\$58</i>	<i>4*</i>	<i>0*</i>
2	Koltan's Dumpster Fi...	Koltan	4-2-0 (0.667)	3-0-0 (1.000)	768.86	723.42	W-1	\$40	6*	0*
10	I Like to Marv It, M...	Obi44	2-4-0 (0.333)	1-2-0 (0.333)	628.42	666.42	L-2	\$96	4*	0*
11	Puppytossedsalad TBD...	awillhide	2-4-0 (0.333)	0-3-0 (0.000)	662.50	781.02	W-2	\$67	0*	0*

† Division Leaders

Playoff Probabilities

Playoff probabilities were calculated using 1,000 Monte Carlo simulations to predict team performances through the end of the regular fantasy season. Probabilities account for division winners in addition to overall win/loss/tie record.

Team	Manager	Record	Division	Playoffs	Needed	1st	2nd	3rd	4th	5th	6th
Consistently Medioc...†	crewton	5-1-0 (0.833)	2-1-0 (0.667)	93.70%	2 wins	44.20%	10.80%	4.20%	23.60%	7.00%	3.90%
Westexasman's Pack...†	westexasma...	4-2-0 (0.667)	3-0-0 (1.000)	80.20%	3 wins	13.40%	25.90%	17.90%	5.00%	9.70%	8.30%
Sour_x QB Killers†	Sour_X	3-3-0 (0.500)	1-2-0 (0.333)	62.30%	4 wins	8.80%	13.10%	16.40%	6.20%	9.50%	8.30%
Koltan's Dumpster Fi...	Koltan	4-2-0 (0.667)	3-0-0 (1.000)	83.70%	3 wins	21.10%	10.10%	5.20%	26.70%	12.00%	8.60%
yngvius11's Fantasy...	yngvius11	3-3-0 (0.500)	2-1-0 (0.667)	56.00%	4 wins	2.50%	11.00%	15.50%	5.70%	9.40%	11.90%
Enhjorner	repeat840t...	3-3-0 (0.500)	2-1-0 (0.667)	49.50%	4 wins	3.10%	7.40%	9.50%	7.90%	10.30%	11.30%
dontcthis dire reper...	dontcthis	3-3-0 (0.500)	1-2-0 (0.333)	46.70%	4 wins	3.50%	7.20%	6.20%	8.50%	10.50%	10.80%
MaxwellsDaemon HHH	MaxwellsDa...	3-3-0 (0.500)	1-2-0 (0.333)	42.50%	4 wins	1.50%	6.60%	13.10%	5.00%	7.30%	9.00%
Cosmic Gumbo	KuatoBarad...	2-4-0 (0.333)	2-1-0 (0.667)	30.40%	5 wins	0.50%	3.70%	7.30%	1.90%	6.70%	10.30%
Puppytossedsalad TBD...	awillhide	2-4-0 (0.333)	0-3-0 (0.000)	19.70%	5 wins	0.60%	1.00%	1.20%	4.20%	5.10%	7.60%
Squirmin's Lions Fan...	squirmin	2-4-0 (0.333)	0-3-0 (0.000)	18.60%	5 wins	0.20%	2.60%	3.10%	2.40%	5.50%	4.80%
I Like to Marv It, M...	Obi44	2-4-0 (0.333)	1-2-0 (0.333)	16.70%	5 wins	0.60%	0.60%	0.40%	2.90%	7.00%	5.20%

† Predicted Division Leaders

League Median Matchup Standings

League standings when every team plays against the league median score each week.

WEEK 6 LEAGUE MEDIAN SCORE: 122.89

Place	Team	Manager	Combined Record	Median Record	Season +/- Median	Median Streak
1	<i>Koltan's Dumpster Fi...</i>	<i>Koltan</i>	<i>9-3-0 (0.750)</i>	<i>5-1-0 (0.833)</i>	<i>68.68</i>	<i>W-1</i>
2	Consistently Mediocr...	crewton	9-3-0 (0.750)	4-2-0 (0.667)	60.82	W-1
3	Westexasman's Pack A...	westexasman	8-4-0 (0.667)	4-2-0 (0.667)	53.76	W-2
4	Sour_x QB Killers	Sour_X	7-5-0 (0.583)	4-2-0 (0.667)	77.88	L-1
5	Enhjorninger	repeat840times	7-5-0 (0.583)	4-2-0 (0.667)	13.70	L-1
6	Cosmic Gumbo	KuatoBaradaNikt	6-6-0 (0.500)	4-2-0 (0.667)	27.56	W-2
7	yngvius11's Fantasy...	yngvius11	6-6-0 (0.500)	3-3-0 (0.500)	18.12	W-1
8	dontcthis dire reper...	dontcthis	5-7-0 (0.417)	2-4-0 (0.333)	-30.20	L-1
9	Puppytossedsalad TBD...	awillhide	4-8-0 (0.333)	2-4-0 (0.333)	-37.68	W-2
10	I Like to Marv It, M...	Obi44	4-8-0 (0.333)	2-4-0 (0.333)	-71.76	L-2
11	MaxwellsDaemon HHH	MaxwellsDaemon	4-8-0 (0.333)	1-5-0 (0.167)	-62.80	L-5
12	Squirmin's Lions Fan...	squirmin	3-9-0 (0.250)	1-5-0 (0.167)	-124.22	L-2

Team Power Rankings

Average of weekly score, coaching efficiency and luck ranks.

Power Rank	Team	Manager	Season Avg. (Place)
3.0*	<i>yngvius11's Fantasy...</i>	<i>yngvius11</i>	6.00 (5)
3.0*	<i>Puppytossedsalad TBD...</i>	<i>awillhide</i>	8.00 (8)
4.0*	Koltan's Dumpster Fi...	Koltan	5.33 (3)
4.0*	Consistently Mediocr...	crewton	4.67 (1)
6.0*	Squirmin's Lions Fan...	squirmin	8.00 (8)
6.0*	dontcthis dire reper...	dontcthis	5.33 (3)
6.0*	Sour_x QB Killers	Sour_X	5.83 (4)
7.0*	Westexasman's Pack A...	westexasman	5.00 (2)
7.0*	MaxwellsDaemon HHH	MaxwellsDaemon	6.00 (5)
8.0	Cosmic Gumbo	KuatoBaradaNikt	6.33 (6)
9.0	I Like to Marv It, M...	Obi44	6.33 (6)
10.0	Enhjorninger	repeat840times	7.00 (7)

*Tie(s).

Team Z-Score Rankings

Measure of standard deviations away from mean for a score. Shows teams performing above or below their normal scores for the current week. See [Standard Score](#).

Place	Team	Manager	Z-Score
1	<i>Consistently Mediocr...</i>	<i>crewton</i>	2.88
2	Puppytossedsalad TBD...	awillhide	2.67
3	yngvius11's Fantasy...	yngvius11	1.17
4	Squirmin's Lions Fan...	squirmin	1.13
5	Cosmic Gumbo	KuatoBaradaNikt	1.03
6	Koltan's Dumpster Fi...	Koltan	0.95
7	Westexasman's Pack A...	westexasman	0.07
8	MaxwellsDaemon HHH	MaxwellsDaemon	-0.04
9	Sour_x QB Killers	Sour_X	-0.67
10	I Like to Marv It, M...	Obi44	-1.72
11	dontcthis dire reper...	dontcthis	-2.38
12	Enhjorninger	repeat840times	-2.44

Team Score Rankings

Place	Team	Manager	Points	Season Avg. (Place)
1	<i>Consistently Mediocr...</i>	<i>crewton</i>	<i>149.80</i>	<i>126.83 (3)</i>
2	Koltan's Dumpster Fi...	Koltan	143.80	128.14 (2)
3	Puppytossedsalad TBD...	awillhide	141.82	110.42 (9)
4	Cosmic Gumbo	KuatoBaradaNikt	138.60	121.29 (5)
5	yngvius11's Fantasy...	yngvius11	132.66	119.72 (6)
6	Westexasman's Pack A...	westexasman	126.86	125.66 (4)
7	Sour_x QB Killers	Sour_X	118.92	129.68 (1)
8	Squirmin's Lions Fan...	squirmin	115.70	95.99 (12)
9	MaxwellsDaemon HHH	MaxwellsDaemon	105.78	106.23 (10)
10	Enhjorninger	repeat840times	91.66	118.98 (7)
11	I Like to Marv It, M...	Obi44	78.80	104.74 (11)
12	dontcthis dire reper...	dontcthis	71.52	111.66 (8)

Team Coaching Efficiency Rankings

Place	Team	Manager	Coaching Efficiency (%)	Season Avg. (Place)
1	<i>dontcthis dire reper...</i>	<i>dontcthis</i>	<i>100.00%</i>	<i>95.12% (1)</i>
2	yngvius11's Fantasy...	yngvius11	95.14%	90.06% (5)
3	Sour_x QB Killers	Sour_X	94.14%	89.41% (8)
4	Puppytossedsalad TBD...	awillhide	92.50%	80.24% (11)
5	Consistently Mediocr...	crewton	90.13%	88.47% (9)
6	Westexasman's Pack A...	westexasman	88.24%	90.96% (3)
7	Koltan's Dumpster Fi...	Koltan	87.58%	89.59% (6)
8	Squirmin's Lions Fan...	squirmin	87.19%	78.50% (12)
9	Cosmic Gumbo	KuatoBaradaNikt	87.17%	89.51% (7)
10	I Like to Marv It, M...	Obi44	86.31%	91.48% (2)
11	MaxwellsDaemon HHH	MaxwellsDaemon	83.77%	90.91% (4)
12	Enhjorninger	repeat840times	68.47%	83.21% (10)

Team Luck Rankings

Place	Team	Manager	Luck	Season Avg. (Place)	Weekly Record (W-L)
1	<i>MaxwellsDaemon HHH</i>	<i>MaxwellsDaemon</i>	<i>72.73%</i>	<i>16.67% (1)</i>	<i>3-8</i>
2	Squirmin's Lions Fan...	squirmin	63.64%	12.12% (3)	4-7
3	yngvius11's Fantasy...	yngvius11	36.36%	-1.52% (6)	7-4
4	Puppytossedsalad TBD...	awillhide	18.18%	-1.52% (6)	9-2
5	Koltan's Dumpster Fi...	Koltan	9.09%	-3.03% (7)	10-1
6*	dontcthis dire reper...	dontcthis	0.00%	7.58% (4)	0-11
6*	Consistently Mediocr...	crewton	0.00%	15.15% (2)	11-0
7	I Like to Marv It, M...	Obi44	-9.09%	-4.55% (8)	1-10
8	Enhjorninger	repeat840times	-18.18%	-4.55% (8)	2-9
9	Sour_x QB Killers	Sour_X	-45.45%	-19.70% (9)	5-6
10	Westexasman's Pack A...	westexasman	-54.55%	4.55% (5)	6-5
11	Cosmic Gumbo	KuatoBaradaNikt	-72.73%	-21.21% (10)	8-3

*Tie(s).

Team Optimal Score Rankings

Place	Team	Manager	Optimal Points	Season Total
1	<i>Consistently Mediocr...</i>	<i>crewton</i>	<i>166.20</i>	<i>866.50</i>
2	Koltan's Dumpster Fi...	Koltan	164.20	861.06
3	Cosmic Gumbo	KuatoBaradaNikt	159.00	816.14
4	Puppytossedsalad TBD...	awillhide	153.32	821.46
5	Westexasman's Pack A...	westexasman	143.76	828.34
6	yngvius11's Fantasy...	yngvius11	139.44	797.18
7	Enhjorninger	repeat840times	133.86	860.62
8	Squirmin's Lions Fan...	squirmin	132.70	726.46
9	Sour_x QB Killers	Sour_X	126.32	867.98
10	MaxwellsDaemon HHH	MaxwellsDaemon	126.28	706.08
11	I Like to Marv It, M...	Obi44	91.30	689.04
12	dontcthis dire reper...	dontcthis	71.52	704.48

Bad Boy Rankings

Place	Team	Manager	Bad Boy Pts	Worst Offense	# Offenders
1	Koltan's Dumpster Fi...	Koltan	4	BATTERY	1
2	I Like to Marv It, M...	Obi44	2	DUI	1
3	Squirmin's Lions Fan...	squirmin	1	RECKLESS DRIVING	1

Beef Rankings

Team Beef Ranking is measured in TABBUS (Trimmed And Boneless Beef Units). One TABBU is currently established as 500 lbs. TABBU derivation stems from academic research done for the beef industry found [here](#).

Place	Team	Manager	TABBU(s)
1	MaxwellsDaemon HHH	MaxwellsDaemon	19.850 🦊🦊👊👊👊👊👊👊👊👊👊👊👊
2	Consistently Mediocr...	crewton	19.612 🦊🦊👊👊👊👊👊👊👊👊👊👊👊
3	dontcthis dire reper...	dontcthis	19.610 🦊🦊👊👊👊👊👊👊👊👊👊👊👊
4	I Like to Marv It, M...	Obi44	19.028 🦊🦊👊👊👊👊👊👊👊👊👊👊👊
5	Cosmic Gumbo	KuatoBaradaNikt	18.868 🦊🦊👊👊👊👊👊👊👊👊👊👊👊
6	Squirmin's Lions Fan...	squirmin	18.456 🦊🦊👊👊👊👊👊👊👊👊👊👊👊
7	Enhjorninger	repeat840times	18.278 🦊🦊👊👊👊👊👊👊👊👊👊👊👊
8	Sour_x QB Killers	Sour_X	18.016 🦊🦊👊👊👊👊👊👊👊👊👊👊👊
9	Puppytossedsalad TBD...	awillhide	17.980 🦊🦊👊👊👊👊👊👊👊👊👊👊👊
10	yngvius11's Fantasy...	yngvius11	17.952 🦊🦊👊👊👊👊👊👊👊👊👊👊👊
11	Westexasman's Pack A...	westexasman	17.438 🦊🦊👊👊👊👊👊👊👊👊👊👊👊
12	Koltan's Dumpster Fi...	Koltan	16.866 🦊🦊👊👊👊👊👊👊👊👊👊👊👊

High Roller Rankings

Place	Team	Manager	Fines Total (\$)	Worst Violation	Fine (\$)
1	<i>Sour_x QB Killers</i>	<i>Sour_X</i>	<i>\$51,296</i>	<i>Verbal or other Non-Physical O...</i>	<i>\$31,599</i>
2	I Like to Marv It, M...	Obi44	\$45,020	Impermissible Use of the Helme...	\$45,020
3*	Squirmin's Lions Fan...	squirmin	\$14,069	Obscene Gesture	\$14,069
3*	Westexasman's Pack A...	westexasman	\$14,069	Obscene Gesture	\$14,069
3*	Puppytossedsalad TBD...	awillhide	\$14,069	Taunting	\$14,069
4	Enhjorninger	repeat840times	\$6,531	Taunting	\$6,531

**Tie(s)*.

Weekly Top Scorers

Week	Team	Manager	Score
1	Sour_x QB Killers	Sour_X	152.02
2	Koltan's Dumpster Fi...	Koltan	162.96
3	Enhjorner	repeat840times	146.28
4	dontcthis dire reper...	dontcthis	153.94
5	Westexasman's Pack A...	westexasman	164.30
6	Consistently Mediocr...	crewton	149.80

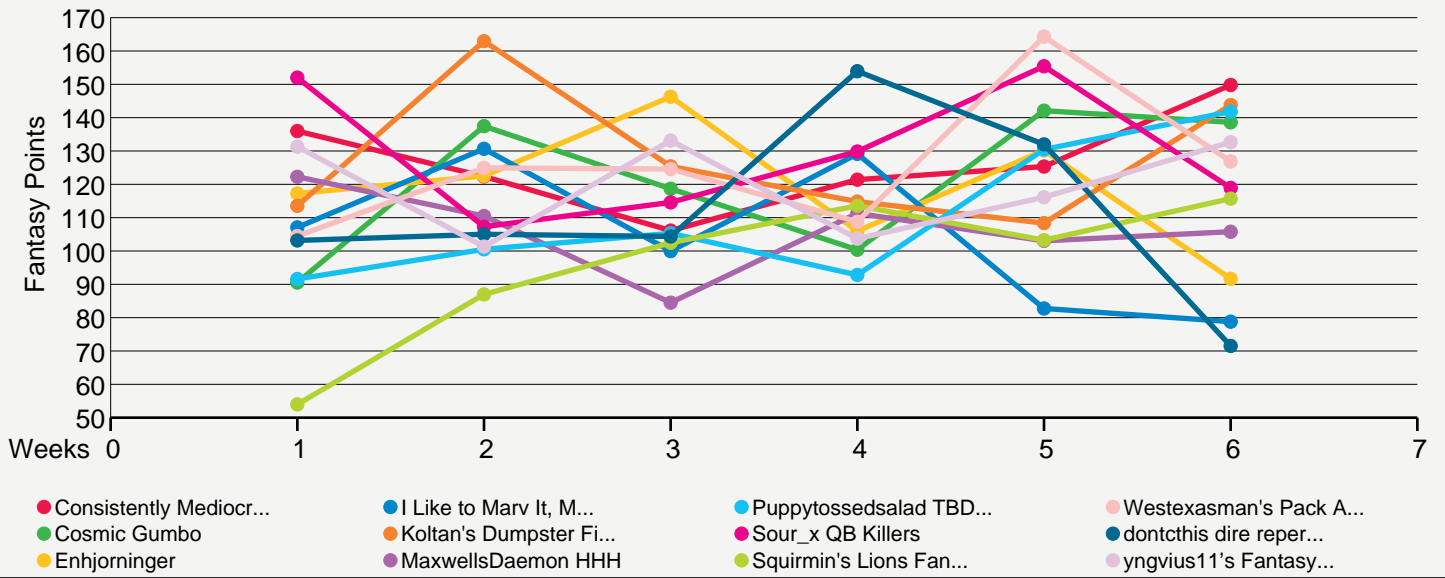
Weekly Low Scorers

Week	Team	Manager	Score
1	Squirmin's Lions Fan...	squirmin	53.98
2	Squirmin's Lions Fan...	squirmin	86.98
3	MaxwellsDaemon HHH	MaxwellsDaemon	84.50
4	Puppytossedsalad TBD...	awillhide	92.82
5	I Like to Marv It, M...	Obi44	82.76
6	dontcthis dire reper...	dontcthis	71.52

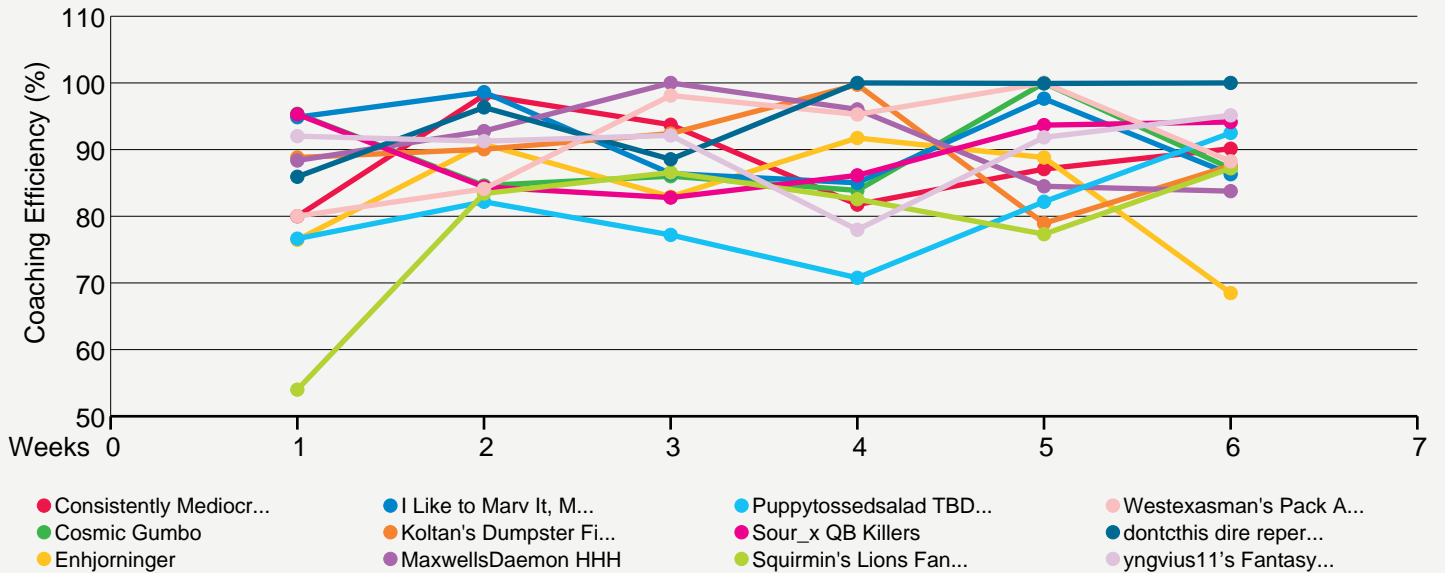
Weekly Highest Coaching Efficiency

Week	Team	Manager	Coaching Efficiency (%)
1	Cosmic Gumbo	KuatoBaradaNikt	95.37%
2	I Like to Marv It, M...	Obi44	98.61%
3	MaxwellsDaemon HHH	MaxwellsDaemon	100.00%
4	dontcthis dire reper...	dontcthis	100.00%
5	Cosmic Gumbo	KuatoBaradaNikt	100.00%
6	dontcthis dire reper...	dontcthis	100.00%

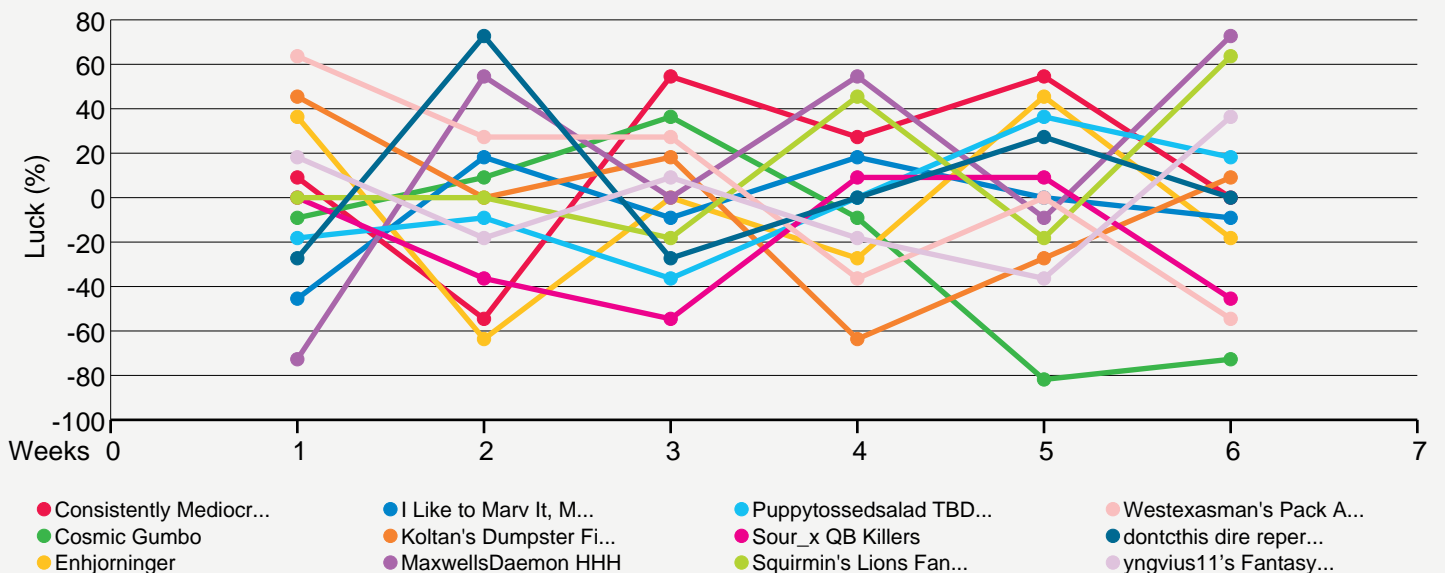
Weekly Points



Weekly Coaching Efficiency

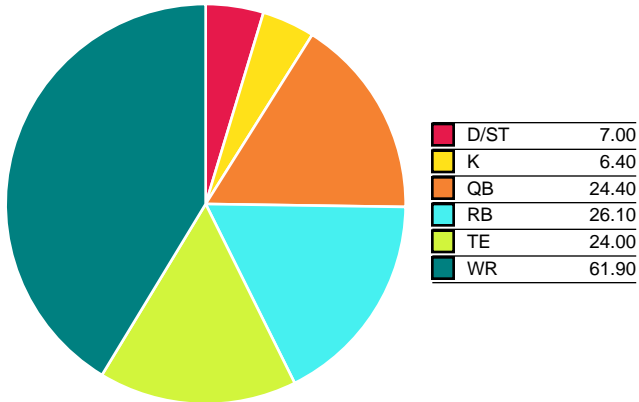


Weekly Luck

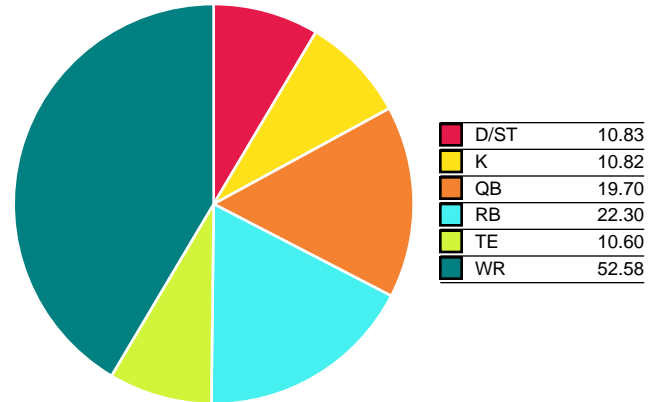


Consistently Mediocre (Part 1)

Weekly Points by Position



Season Average Points by Position



Boom... or Bust

Cash Money

Garrett Wilson -- New York Jets



24.7

Losing Builds Character!

Ty Johnson -- Buffalo Bills



3.4

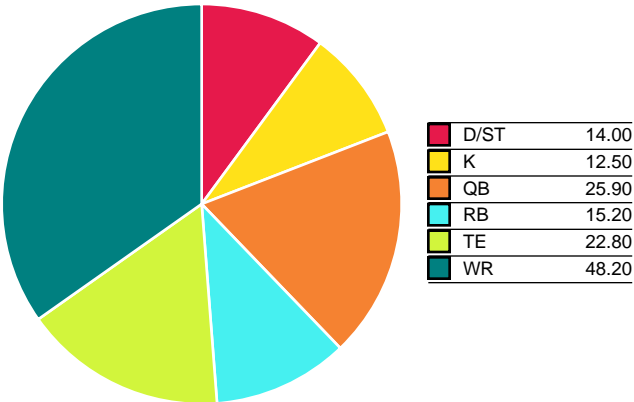
Consistently Mediocre (Part 2)

Beefiest Bois

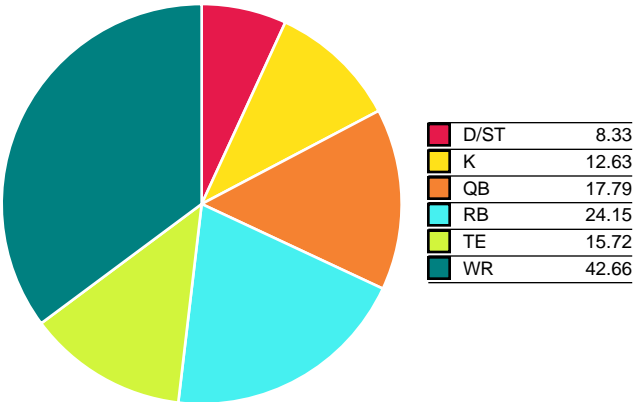
Starting Player	TABBU(s)	Weight (lbs.)
<i>Cole Kmet</i>	<i>0.520</i>	<i>260</i>
Josh Allen	0.474	237
Nick Folk	0.450	225

Cosmic Gumbo (Part 1)

Weekly Points by Position



Season Average Points by Position



Boom... or Bust

Put Da Team On My Back
Baker Mayfield -- Tampa Bay Buccaneers



25.9

La La La I Can't Hear You
Travis Etienne -- Jacksonville Jaguars



-0.1

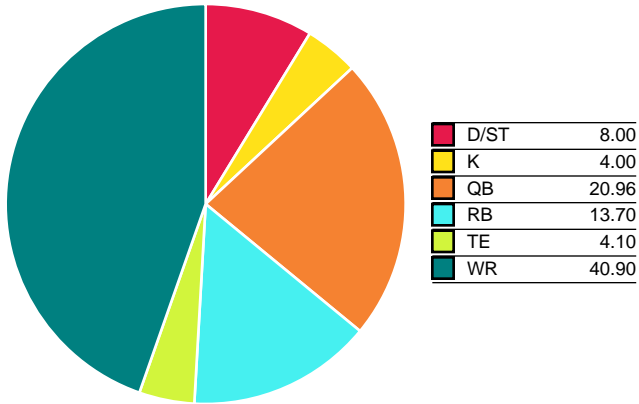
Cosmic Gumbo (Part 2)

Beefiest Bois

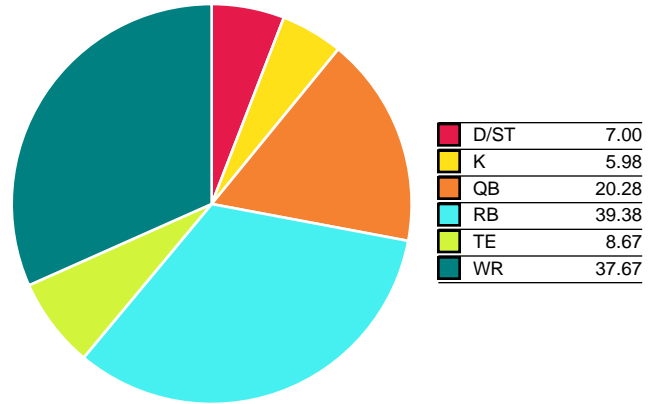
Starting Player	TABBU(s)	Weight (lbs.)
<i>George Kittle</i>	<i>0.500</i>	<i>250</i>
Tee Higgins	0.440	220
Baker Mayfield	0.430	215

Enhjorninger (Part 1)

Weekly Points by Position



Season Average Points by Position



Boom... or Bust

Can't Hold Me Down

DeMario Douglas -- New England Patriots



21.2

...took an arrow in the knee

Tank Bigsby -- Jacksonville Jaguars



2.4

Enhjorninger (Part 2)

Beefiest Bois

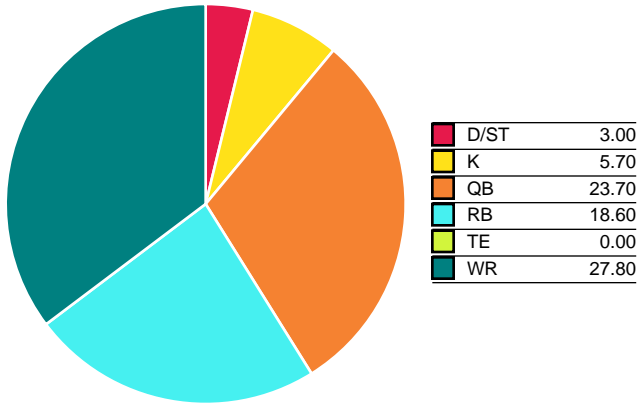
Starting Player	TABBU(s)	Weight (lbs.)
<i>Jake Ferguson</i>	<i>0.488</i>	<i>244</i>
Saquon Barkley	0.466	233
Trey Sermon	0.430	215

Paid the Piper

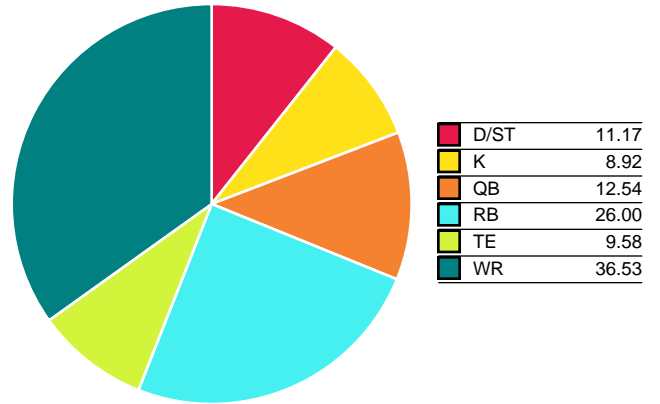
Starting Player	Fines Total (\$)	Worst Violation	Fine (\$)
<i>Tank Bigsby</i>	<i>\$6,531</i>	<i>Taunting</i>	<i>\$6,531</i>

I Like to Marv It, Marv It (Part 1)

Weekly Points by Position



Season Average Points by Position



Boom... or Bust

Immovable Object

Justin Fields -- Pittsburgh Steelers



23.7

Better hit the waiver wire!

Dallas Goedert -- Philadelphia Eagles



0.0

I Like to Marv It, Marv It (Part 2)

Whodunnit?

Starting Player	Bad Boy Points	Worst Offense
<i>Josh Jacobs</i>	<i>2</i>	<i>DUI</i>

Beefiest Bois

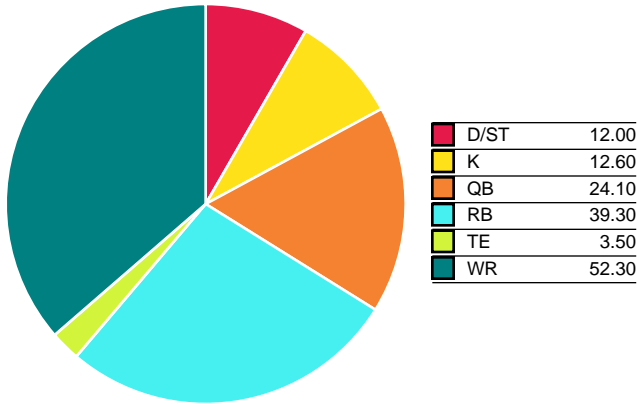
Starting Player	TABBU(s)	Weight (lbs.)
<i>Dallas Goedert</i>	<i>0.512</i>	<i>256</i>
James Conner	0.466	233
Justin Fields	0.454	227

Paid the Piper

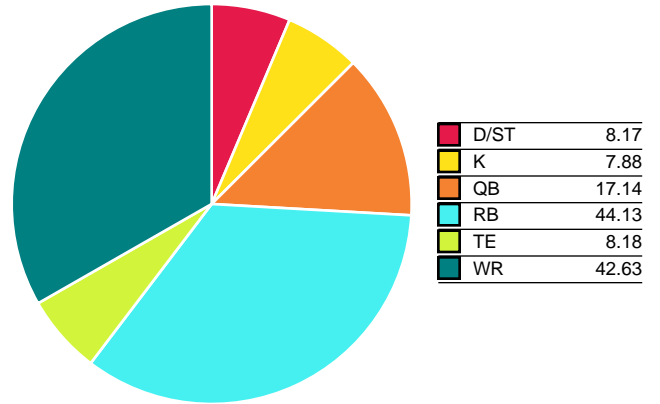
Starting Player	Fines Total (\$)	Worst Violation	Fine (\$)
<i>Josh Jacobs</i>	<i>\$45,020</i>	<i>Impermissible Use of the Helme...</i>	<i>\$45,020</i>

Koltan's Dumpster Fire (Part 1)

Weekly Points by Position



Season Average Points by Position



Boom... or Bust

Price just went up!

Chris Godwin -- Tampa Bay Buccaneers



35.5

Future Benchwarmer

Tucker Kraft -- Green Bay Packers



3.5

Koltan's Dumpster Fire (Part 2)

Whodunnit?

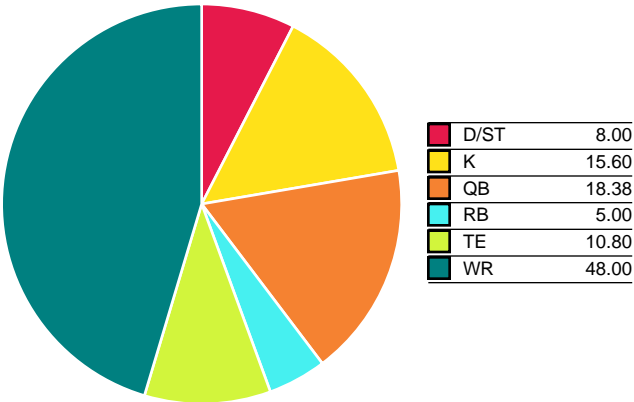
Starting Player	Bad Boy Points	Worst Offense
<i>Alvin Kamara</i>	<i>4</i>	<i>BATTERY</i>

Beefiest Bois

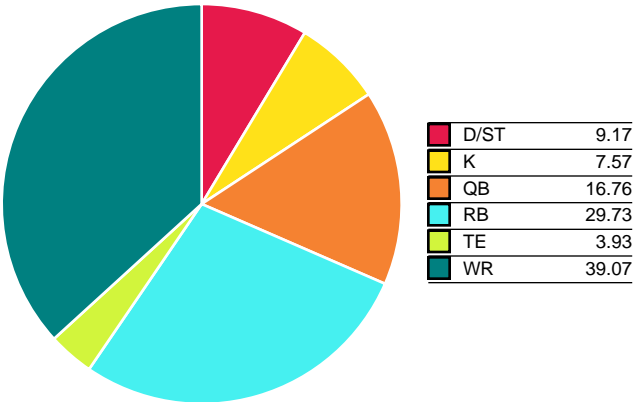
Starting Player	TABBU(s)	Weight (lbs.)
<i>Tucker Kraft</i>	<i>0.518</i>	<i>259</i>
Brock Purdy	0.440	220
Breece Hall	0.434	217

MaxwellsDaemon HHH (Part 1)

Weekly Points by Position



Season Average Points by Position



Boom... or Bust

Unstoppable Force

Deebo Samuel -- San Francisco 49ers



20.7

Better luck next year...

Zack Moss -- Cincinnati Bengals



0.5

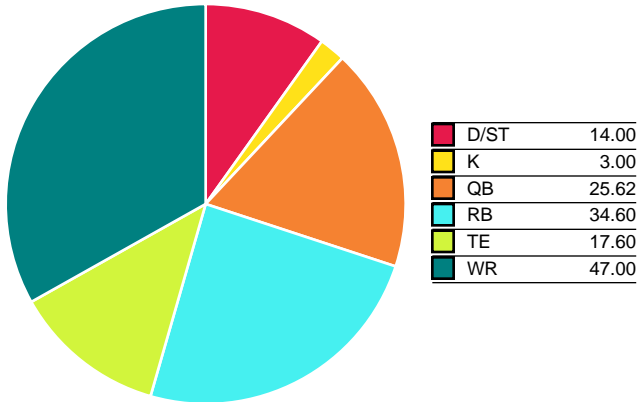
MaxwellsDaemon HHH (Part 2)

Beefiest Bois

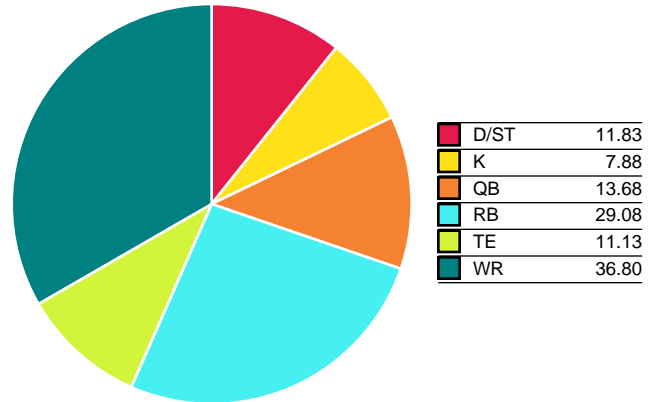
Starting Player	TABBU(s)	Weight (lbs.)
<i>Zach Ertz</i>	<i>0.500</i>	<i>250</i>
DK Metcalf	0.470	235
Zack Moss	0.440	220

Puppytossedsalad TBDs (Part 1)

Weekly Points by Position



Season Average Points by Position



Boom... or Bust

Price just went up!

Jordan Love -- Green Bay Packers



25.62

Losing Builds Character!

Tyler Bass -- Buffalo Bills



3.0

Puppytossedsalad TBDs (Part 2)

Beefiest Bois

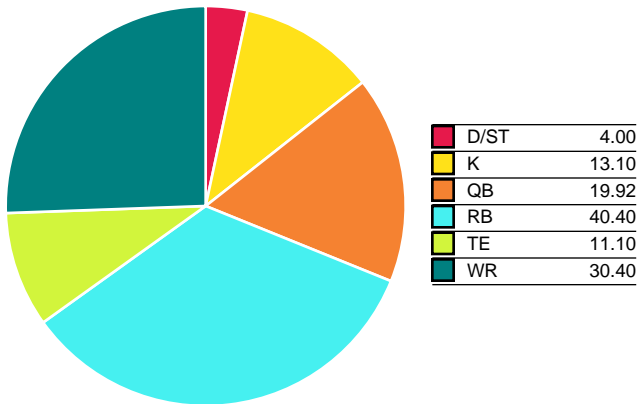
Starting Player	TABBU(s)	Weight (lbs.)
<i>Trey McBride</i>	<i>0.492</i>	<i>246</i>
Najee Harris	0.484	242
Jordan Love	0.438	219

Paid the Piper

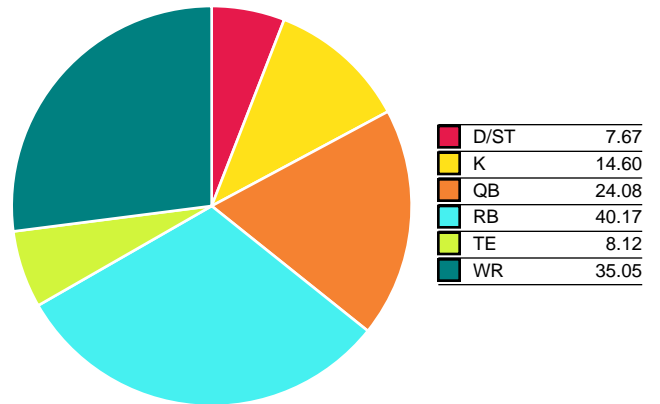
Starting Player	Fines Total (\$)	Worst Violation	Fine (\$)
<i>Jameson Williams</i>	<i>\$14,069</i>	<i>Taunting</i>	<i>\$14,069</i>

Sour_x QB Killers (Part 1)

Weekly Points by Position



Season Average Points by Position



Boom... or Bust

Price just went up!

Kenneth Walker -- Seattle Seahawks



20.9

La La La I Can't Hear You

Denver Broncos -- Denver Broncos



4.0

Sour_x QB Killers (Part 2)

Beefiest Bois

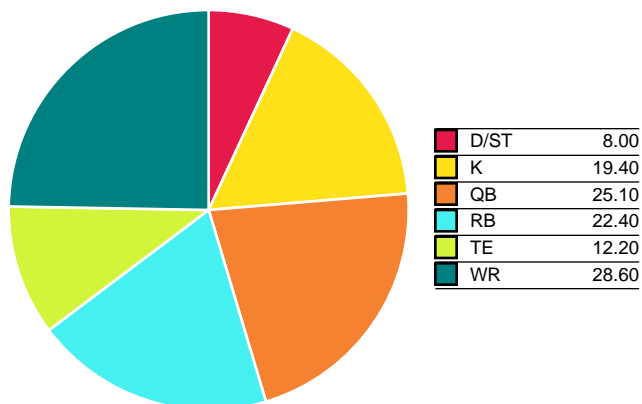
Starting Player	TABBU(s)	Weight (lbs.)
<i>Dalton Kincaid</i>	<i>0.480</i>	<i>240</i>
Brandon Aubrey	0.436	218
Kenneth Walker	0.422	211

Paid the Piper

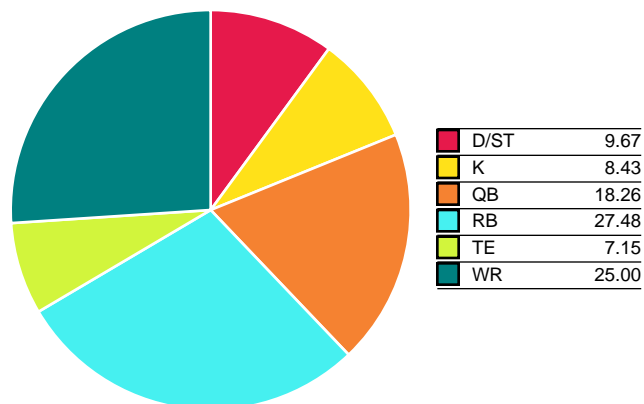
Starting Player	Fines Total (\$)	Worst Violation	Fine (\$)
<i>Ja'Marr Chase</i>	<i>\$51,296</i>	<i>Verbal or other Non-Physical O...</i>	<i>\$31,599</i>

Squirmin's Lions Fan Emotional Support Group (Part 1)

Weekly Points by Position



Season Average Points by Position



Boom... or Bust

O Captain! My Captain!
Jared Goff -- Detroit Lions



25.1

Stoppable Force
Chris Olave -- New Orleans Saints



-0.5

Squirmin's Lions Fan Emotional Support Group (Part 2)

Whodunnit?

Starting Player	Bad Boy Points	Worst Offense
<i>Chris Olave</i>	<i>1</i>	<i>RECKLESS DRIVING</i>

Beefiest Bois

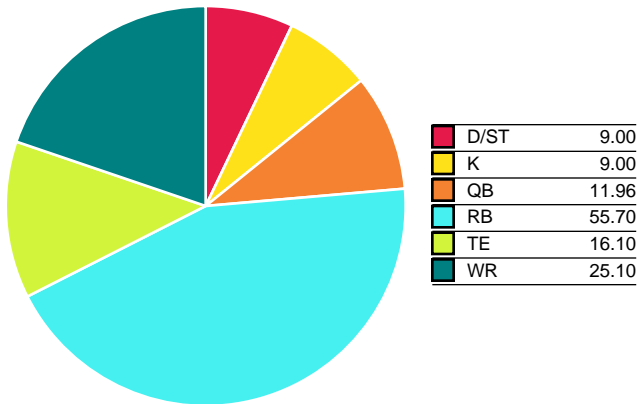
Starting Player	TABBU(s)	Weight (lbs.)
<i>Sam LaPorta</i>	<i>0.490</i>	<i>245</i>
Allen Lazard	0.454	227
Javonte Williams	0.440	220

Paid the Piper

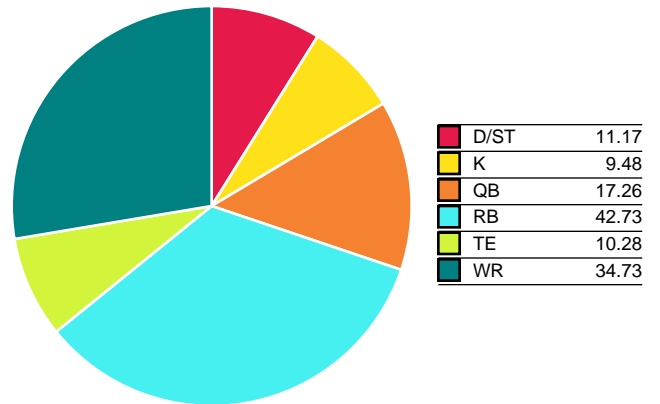
Starting Player	Fines Total (\$)	Worst Violation	Fine (\$)
<i>Allen Lazard</i>	<i>\$14,069</i>	<i>Obscene Gesture</i>	<i>\$14,069</i>

Westexasman's Pack Attack (Part 1)

Weekly Points by Position



Season Average Points by Position



Boom... or Bust

The King

Bijan Robinson -- Atlanta Falcons



25.5

Over-promise, Under-deliver!

Brian Thomas -- Jacksonville Jaguars



5.7

Westexasman's Pack Attack (Part 2)

Beefiest Bois

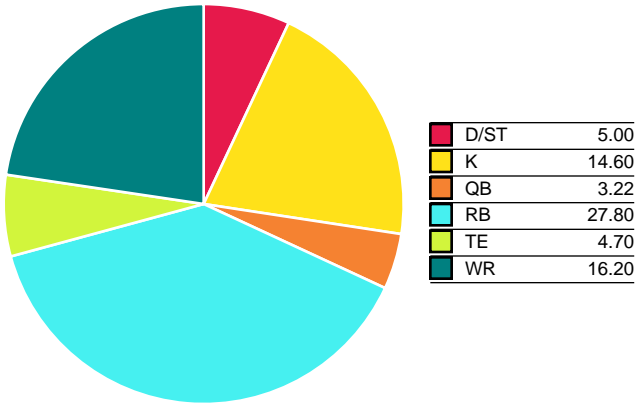
Starting Player	TABBU(s)	Weight (lbs.)
<i>David Montgomery</i>	<i>0.460</i>	<i>230</i>
Brock Bowers	0.460	230
Jordan Mason	0.446	223

Paid the Piper

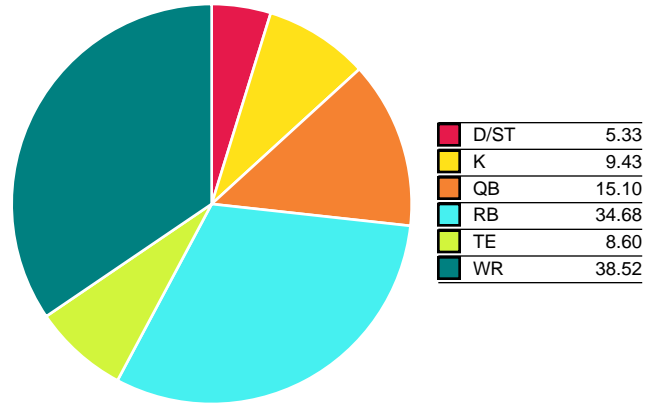
Starting Player	Fines Total (\$)	Worst Violation	Fine (\$)
<i>Drake London</i>	<i>\$14,069</i>	<i>Obscene Gesture</i>	<i>\$14,069</i>

dontcthis dire repercussions (Part 1)

**Weekly Points by
Position**



**Season Average
Points by Position**



Boom... or Bust

Put Da Team On My Back

Derrick Henry -- Baltimore Ravens



25.2

MIA

Trey Benson -- Arizona Cardinals



2.6

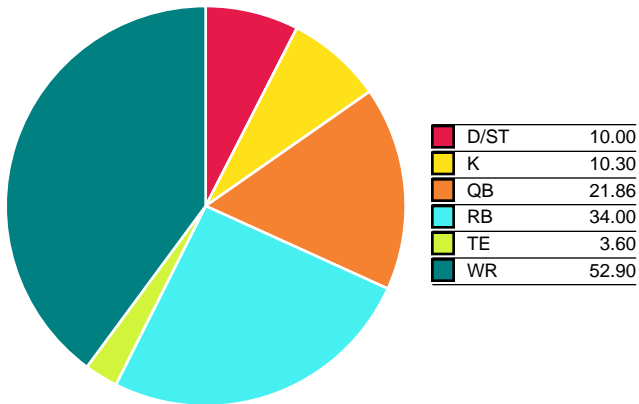
dontcthis dire repercussions (Part 2)

Beefiest Bois

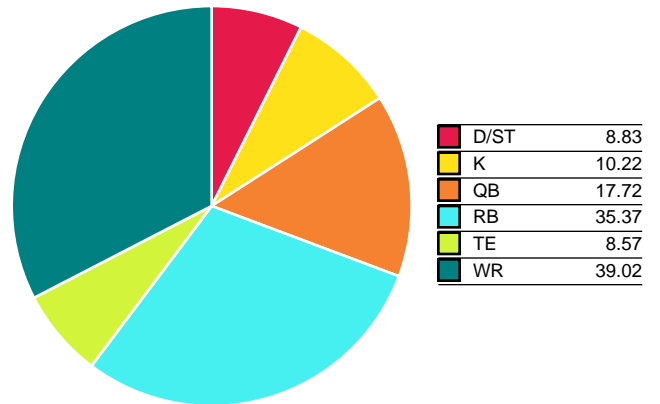
Starting Player	TABBU(s)	Weight (lbs.)
<i>Derrick Henry</i>	<i>0.494</i>	<i>247</i>
Isaiah Likely	0.494	247
Dak Prescott	0.476	238

yngvius11's Fantasy Football Team (Part 1)

Weekly Points by
Position



Season Average
Points by Position



Boom... or Bust

Cash Money

A.J. Brown -- Philadelphia Eagles



23.6

La La La I Can't Hear You

Pat Freiermuth -- Pittsburgh Steelers



3.6

yngvius11's Fantasy Football Team (Part 2)

Beefiest Bois

Starting Player	TABBU(s)	Weight (lbs.)
<i>Pat Freiermuth</i>	<i>0.516</i>	<i>258</i>
A.J. Brown	0.452	226
Jalen Hurts	0.446	223

Appendix I: Rankings & Metrics

[League Standings](#)

Overall standings for the chosen week. Dynamically adjusts information based on whether a league uses only waivers or has a FAAB (free agent acquisition budget). Data marked with an asterisk (**) means that due to limitations of whichever fantasy platform API is being used, the available information is incomplete in some way.

[Playoff Probabilities](#)

Predicts each team's likelihood of making the playoffs, as well as of finishing in any given place. These predictions are created using Monte Carlo simulations to simulate the rest of the season over and over, and then averaging out each team's performance across all performed simulations. Currently these predictions are not aware of special playoff eligibility for leagues with divisions or other custom playoff settings.

[League Median Matchup Standings](#)

Overall "against the median" league standings. Every week the median score is calculated across all teams, and every team plays an extra matchup versus the league median score. Teams earn an additional win/loss/tie based on how their score matches up against the league median. Median standings are ranked by "Combined Record" (most wins, then fewest losses, then most ties), and use "Season +/- Median" (how many total points over/under the median teams have scored on the season) as the tie-breaker.

[Team Power Rankings](#)

The power rankings are calculated by taking a weekly average of each team's score, coaching efficiency, and luck.

[Team Z-Score Rankings](#)

Measure of standard deviations away from mean for a score. Shows teams performing above or below their normal scores for the current week. See [Standard Score](#). This metric shows which teams over-performed or underperformed compared to how those teams usually do.

[Team Score Rankings](#)

Teams ranked by highest score. If tie-breaks are turned on, highest bench points will be used to break score ties.

[Team Coaching Efficiency Rankings](#)

Coaching efficiency is calculated by dividing the total points scored by each team this week by the highest possible points they could have scored (optimal points) this week. This metric is designed to quantify whether manager made good sit/start decisions, regardless of how high their team scored or whether their team won or lost.

If tie-breaks are turned on, the team with the most starting players that exceeded their weekly average points is awarded a higher ranking, and if that is still tied, the team whose starting players exceeded their weekly average points by the highest cumulative percentage points is awarded a higher ranking.

[Team Luck Rankings](#)

Luck is calculated by matching up each team against every other team that week to get a total record against the whole league, then if that team won, the formula is:

$$luck = (losses + ties) / (number\ of\ teams\ excluding\ that\ team) * 100$$

and if that team lost, the formula is:

$$luck = 0 - (wins + ties) / (number\ of\ teams\ excluding\ that\ team) * 100$$

This metric is designed to show whether your team was very "lucky" or "unlucky", since a team that would have beaten all but one team this week (second highest score) but lost played the only other team they could have lost to, and a team that would have lost to all but one team this week (second lowest score) but won played the only other team that they could have beaten.

[Team Optimal Score Rankings](#)

Teams ranked by highest optimal score.

[Bad Boy Rankings](#)

The Bad Boy ranking is a "just-for-fun" metric that pulls NFL player arrest history from the [USA Today NFL player arrest database](#), and then assigns points to all crimes committed by players on each team's starting lineup to give the team a total bad boy score. The points assigned to each crime can be found [here](#).

[Beef Rankings](#)

The Beef ranking is a "just-for-fun" metric with a made-up unit of measurement, the "TABBU", which stands for "Trimmed And Boneless Beef Unit(s)". The TABBU was derived from the amount of trimmed and boneless beef is produced by one beef cow, based on academic research done for the beef industry found [here](#), and is set as equivalent to 500 lbs. The app pulls player weight data from the Sleeper API, an example of which can be found [here](#), and uses the total weight of each team's starting lineup, including the rolled-up weights of starting defenses, to give each team a total TABBU score.

[High Roller Rankings](#)

The High Roller ranking is a "just-for-fun" metric that pulls NFL player fine history (for behavior deemed punishable by the NFL) from [Spotrac](#), and then totals all the fines levied against each team's starting lineup.

[Weekly Top Scorers](#)

Running list of each week's highest scoring team. Can be used for weekly highest points payouts.

[Weekly Low Scorers](#)

Running list of each week's lowest scoring team.

[Weekly Highest Coaching Efficiency](#)

Running list of each week's team with the highest coaching efficiency. Can be used for weekly highest coaching efficiency payouts.

Report generated 2024-Oct-17 23:36:10 for Fleaflicker Fantasy Football league "NarFFL Premier - Bacon North" with id 124676 (<https://www.fleaflicker.com/nfl/leagues/124676>).

If you enjoy using the Fantasy Football Metrics Weekly Report app, please feel free help support its development below:

Donate





PayPal

Donate 



bc1qataspvkjhewtswm357m0677q4raag5new2xt3e

 **ethereum**
ACCEPTED HERE



0x5eAa522e66a90577D49e9E72f253EC952CDB4059