

# Jim's Road Accident Analysis

Road Surfaces

All

Weather Conditions

All

Total CY Casualties

195.7K

-11.9%

Total CY Accidents

144.4K

-11.7%

CY Fatal Casualties

2.9K

-33.3%

CY Serious Casualties

27.0K

-16.2%

CY Slight Casualties

165.8K

-10.6%

Casualties by Vehicle Type



Agricultural

399



Bike

15610



Bus

6573



Car

155804



Other

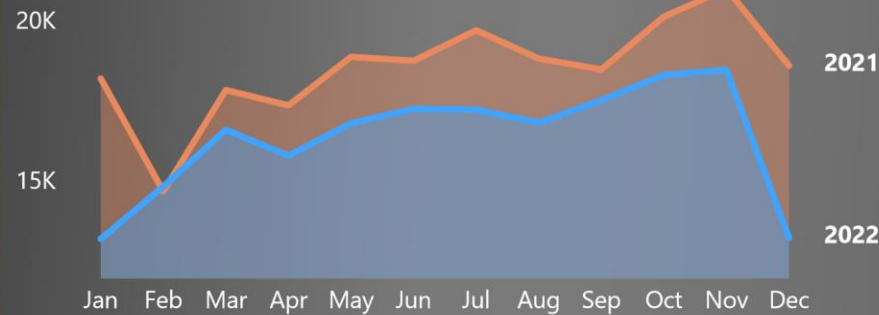
1446



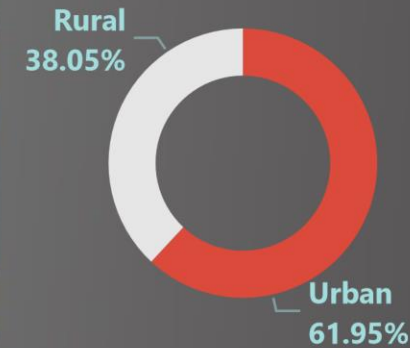
Truck

15905

CY vs PY Casualties Monthly Trend



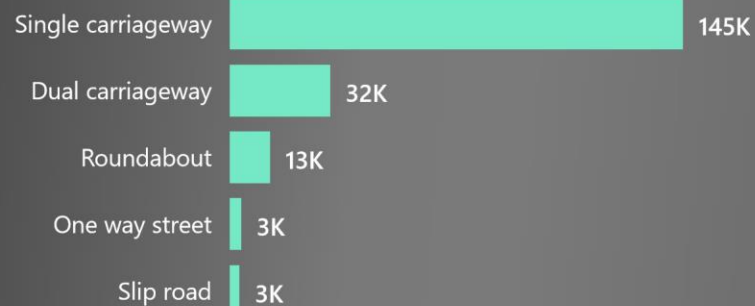
Casualties by Urban vs Rural



Casualties by Location



Casualties by Road Type



Casualties by Daylight vs Dark

