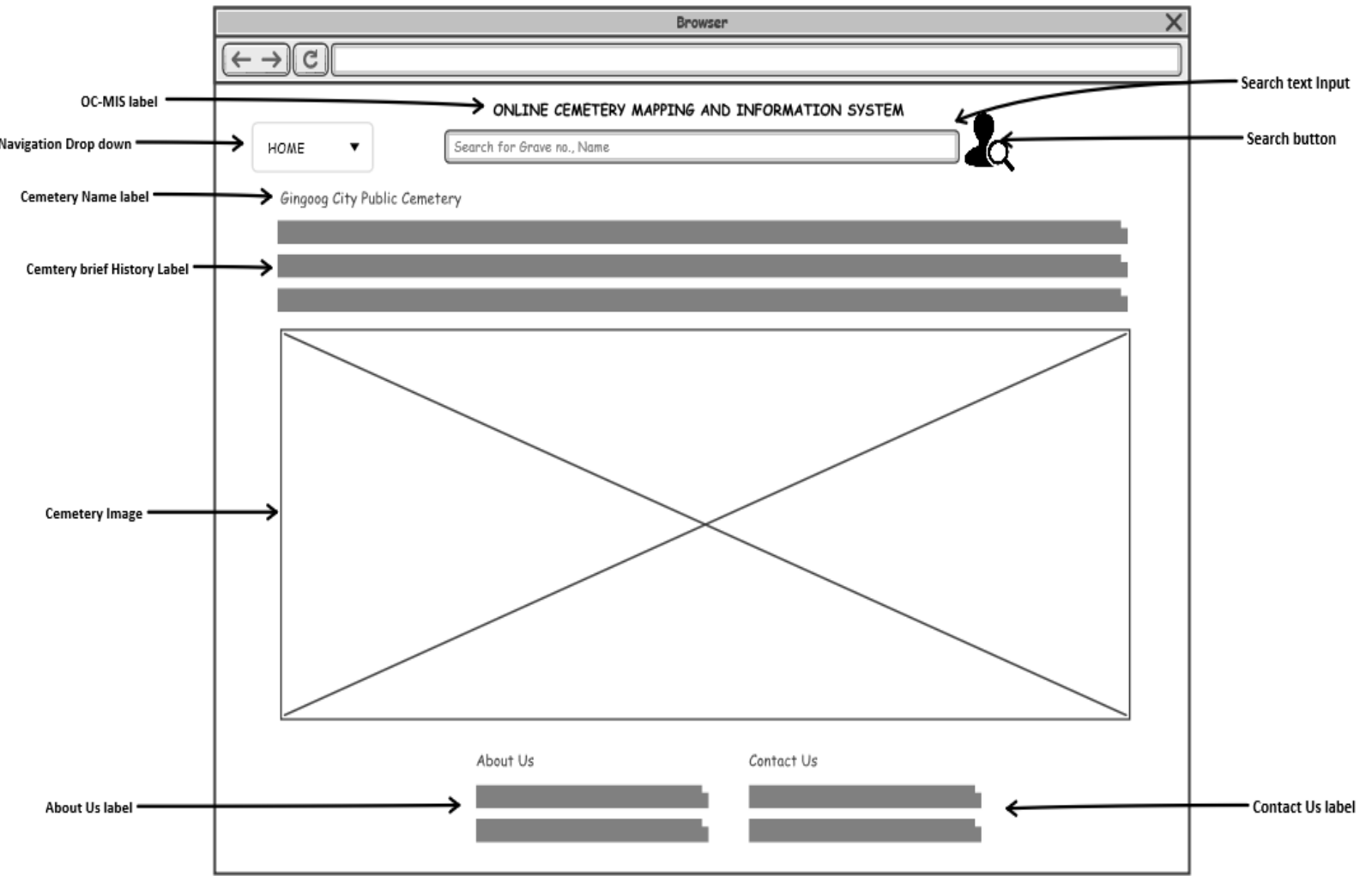
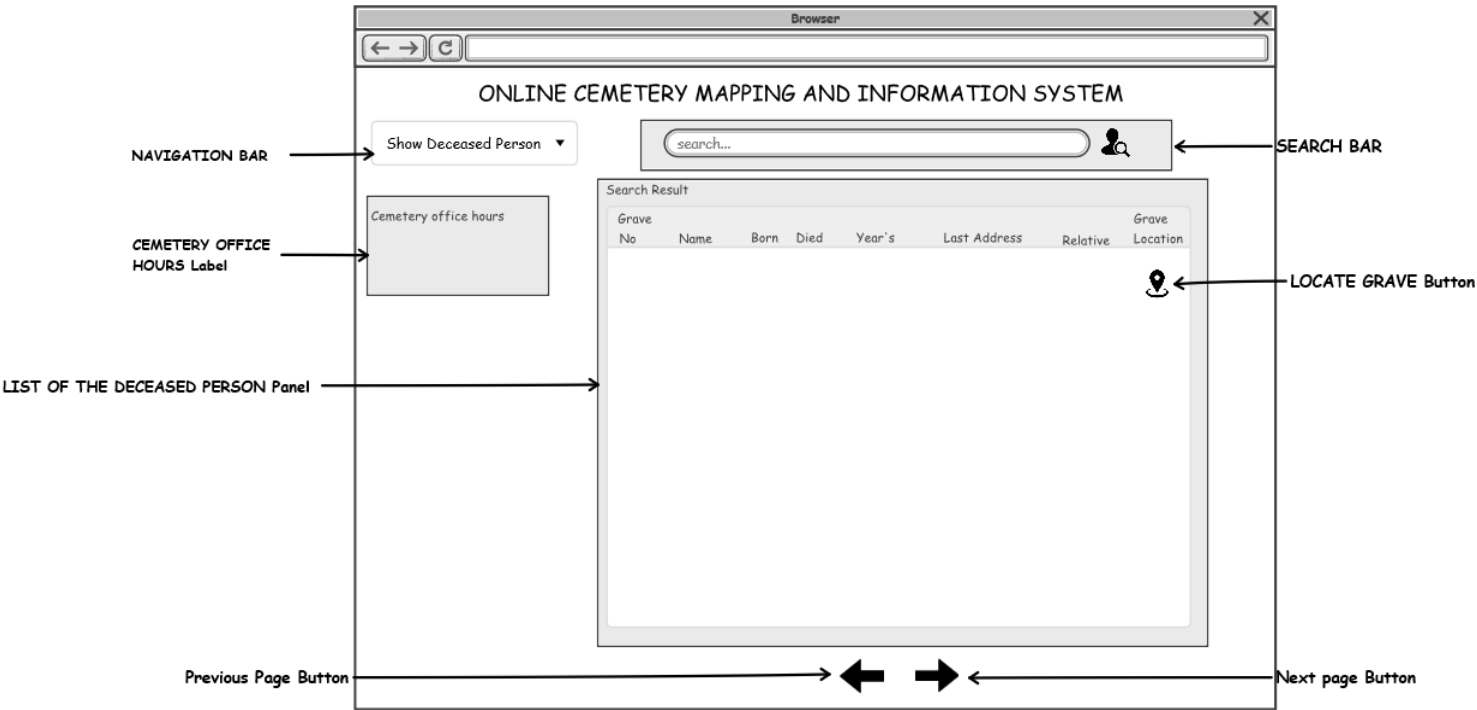


OC-MIS WIREFRAME

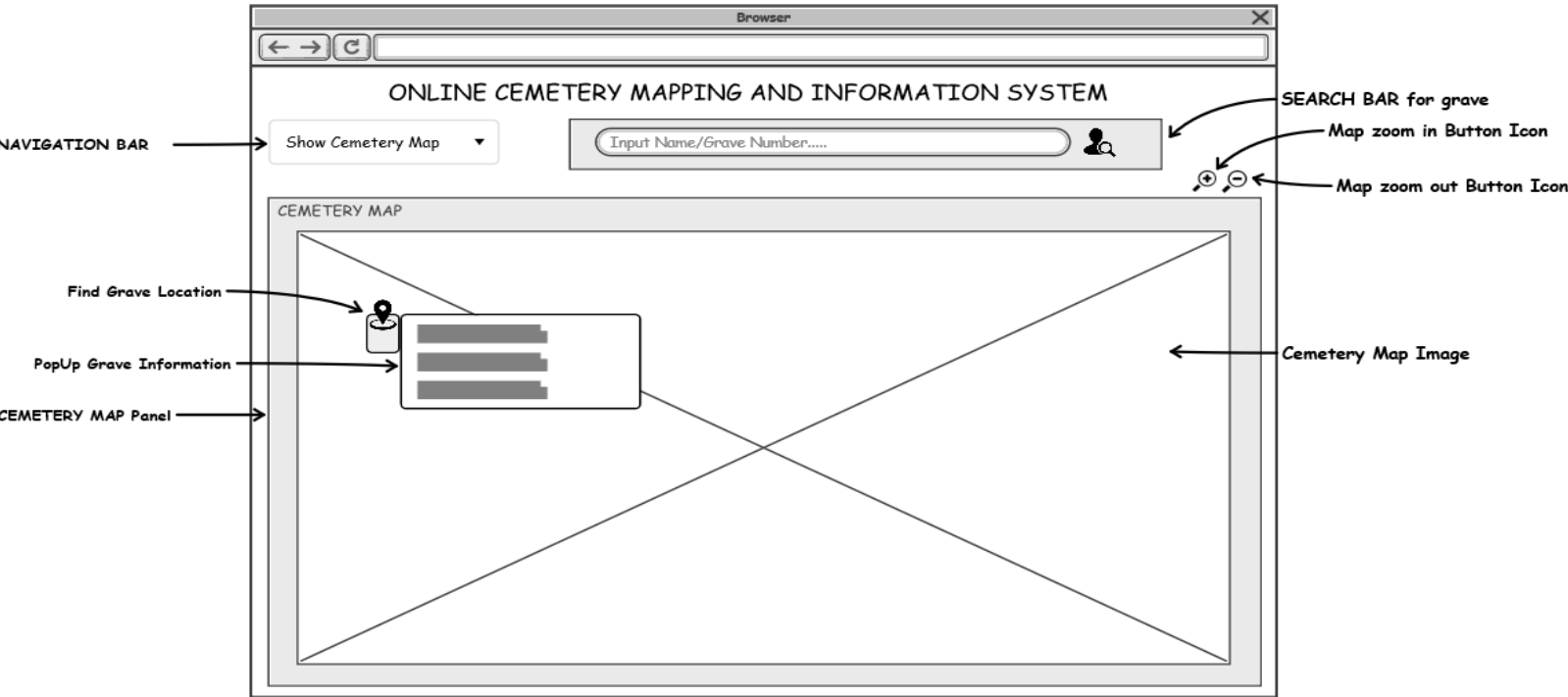
HOMEPAGE



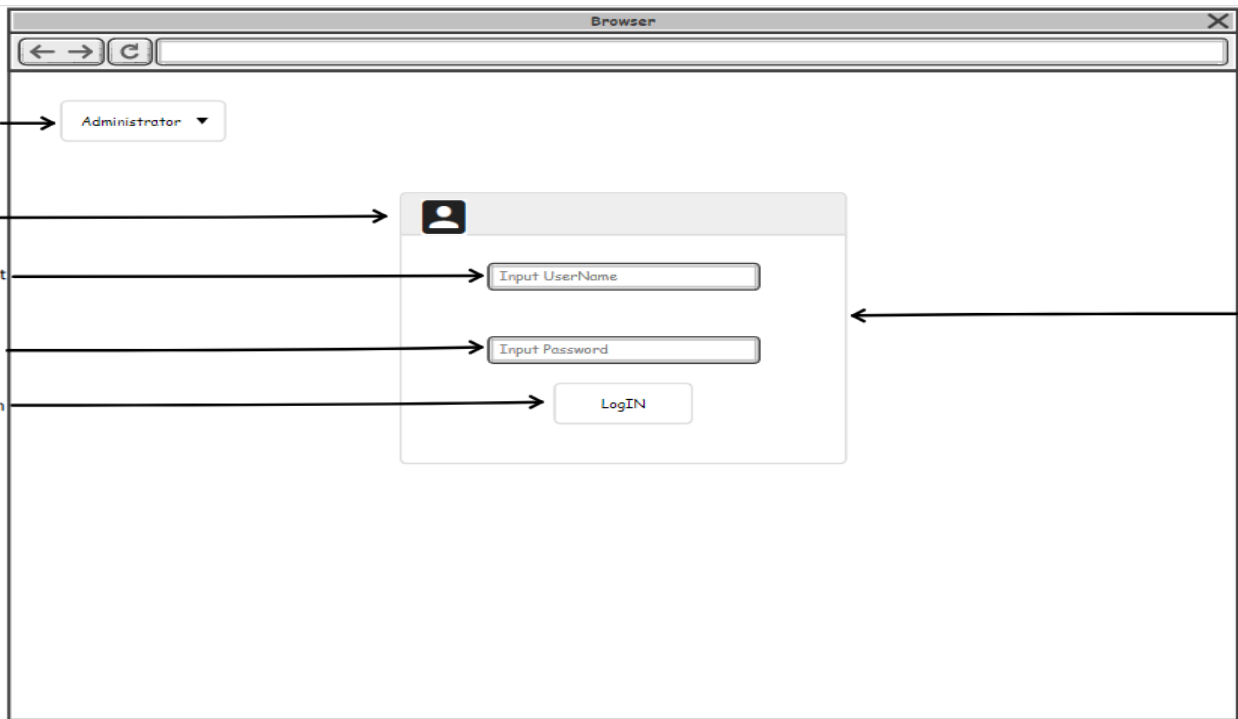
END-USER SHOW DECEASED PERSON'S LIST



END-USER SHOW CEMETERY MAP



ADMINISTRATOR LOGIN



A browser window titled "Browser" displays the Administrator Login form. The form is titled "Administrator" and features a navigation drop-down menu. Below the menu is a section labeled "Administrator Icon" containing a user icon. The form includes two text input fields: "Input UserName" and "Input Password". A "LogIN" button is located at the bottom of the form. The entire form is labeled "LogIN panel".

Navigation Drop down → Administrator ▼

Administrator Icon → [User Icon]

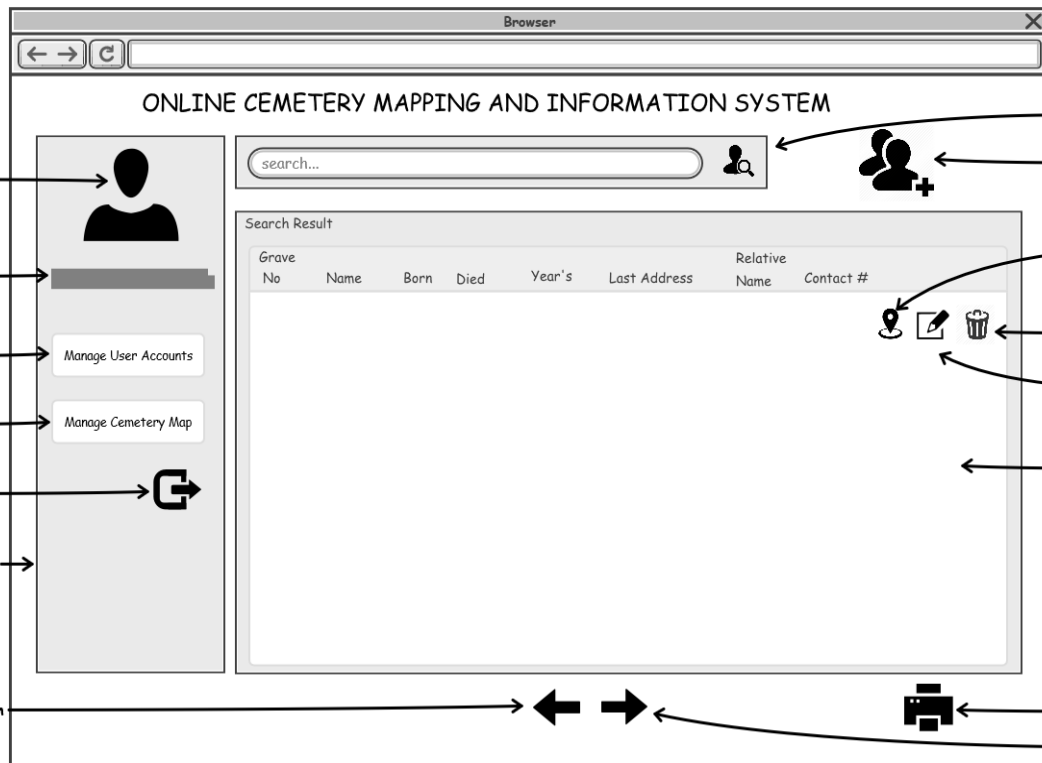
Username text input → Input UserName

Password text input → Input Password

LogIN Button → LogIN

LogIN panel

ADMINISTRATOR MAIN PAGE



A browser window titled "Browser" displays the Administrator Main Page. The page is titled "ONLINE CEMETERY MAPPING AND INFORMATION SYSTEM". The page layout includes a left sidebar with an "Administrator Image Icon" and an "Admin. Name Label". The sidebar contains buttons for "User accounts Button" (Manage User Accounts), "Cemetery Map Button" (Manage Cemetery Map), and a "LogOut Button" (represented by a door icon). The main content area features a "SEARCH BAR" with a "search..." input field and a "ADD Deceased Person Button Icon" (represented by a person icon with a plus sign). Below the search bar is a "Search Result" table with columns: Grave No, Name, Born, Died, Year's, Last Address, Relative Name, and Contact #. The table is currently empty. To the right of the table are three icons: a location pin (LOCATE GRAVE Button Icon), a document with a pencil (EDIT Info. Button Icon), and a trash can (DELETE Info. Button Icon). At the bottom of the page are two navigation buttons: "Previous page Button Icon" (left arrow) and "Next page Button Icon" (right arrow). A "PRINT Info. Button Icon" (printer icon) is also present at the bottom right.

Administrator Image Icon → [User Icon]

Admin. Name Label → [Label]

User accounts Button → Manage User Accounts

Cemetery Map Button → Manage Cemetery Map

LogOut Button → [Door Icon]

Administrator Panel → [Sidebar]

SEARCH BAR → search...

ADD Deceased Person Button Icon → [Person + Icon]

LOCATE GRAVE Button Icon → [Location Pin Icon]

DELETE Info. Button Icon → [Trash Can Icon]

EDIT Info. Button Icon → [Pencil Icon]

Search Result Panel → [Table]

Previous page Button Icon → [Left Arrow]

Next page Button Icon → [Right Arrow]

PRINT Info. Button Icon → [Printer Icon]

Grave No	Name	Born	Died	Year's	Last Address	Relative Name	Contact #
----------	------	------	------	--------	--------------	---------------	-----------

ADD NEW DECEASED PERSON'S INFORMATION

ONLINE CEMETERY MAPPING AND INFORMATION SYSTEM

+ Deceased Person

Grave Number

Full Name

Gender

Civil Status

Year Born

Year Died

Last Address

Relative Name

Contact number

Grave Block number Grave Level

ADD Deceased Person Image Icon

Grave number text field

Full name text field

Gender combo box

Civil status combo box

Born date field

Died date field

Last address text field

Relative fullname text field

Contact number text field

Grave level combo box

Submit button

Grave block combo box

Cancel button

MANAGE USER ACCOUNT

ONLINE CEMETERY MAPPING AND INFORMATION SYSTEM

search...

search Result

User Name	Full Name	Gender	Civil Status
[Empty Row]			

Administrators

Manage User Accounts

Manage Cemetery Map

LogOut

Previous page Button Icon

SEARCH BAR for user name

ADD new user account Button Icon

DELETE Info. Button Icon

EDIT Info. Button Icon

Search Result Panel

ADD NEW USER ACCOUNT

Browser

ONLINE CEMETERY MAPPING AND INFORMATION SYSTEM

+ User Account

ADD Deceased Person Image Icon

Full Name

Gender **Male**

Civil Status **Single**

User name

Password

Re- enter Password

SubMit

CANCEL

Full name text field

Gender combo box

Civil status combo box

User name text field

Password 1 text field

Password 2 text field

Submit button

Cancel button

MANAGE CEMETRY MAP

Browser

ONLINE CEMETERY MAPPING AND INFORMATION SYSTEM

SEARCH BAR for grave

DELETE Grave Info. Button Icon

Map Zoom out Button Icon

Map Zoom in Button Icon

Search Result Panel

Find Grave Location

PopUp Grave Information

Administrator Image Icon

Edit Grave Info. button Icon

Admin. Name Label

User accounts Button

Cemetery Map Button

LogOut Button

Administrator Panel

Manage User Accounts

Manage Cemetery Map