

# Credit Card Customer Report

Revenue

55.32M

Total Transaction

45M

Income

576M

Satisfaction Score

3.19

Week\_Start\_Date

All

Medium

Low

High

Q4

Q3

Q2

Q1

Silver

Blue

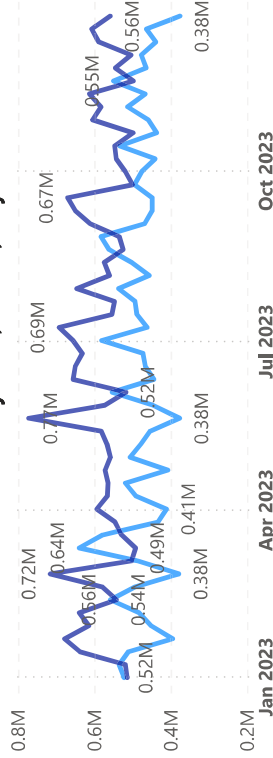
Gold

Platinum

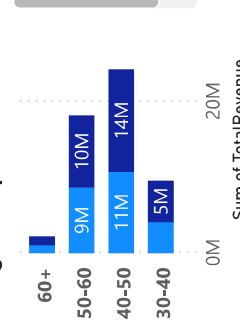
F 739.07M

M 738.93M

Sum of TotalRevenue by Year, Month, Day and Gender

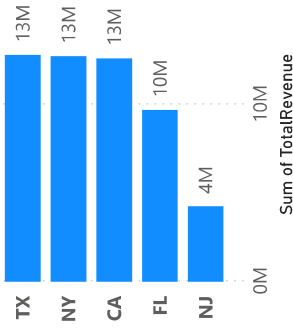


Sum of TotalRevenue by AgeGroup and Gender

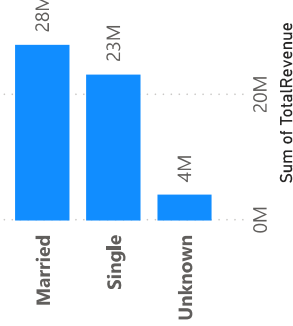


Customer_Job	Sum of TotalRevenue	Sum of Income	Sum of Interest_Earned
Blue-collar	6904307	72262158	952,800.57
Businessman	17387850	186959919	2,539,390.31
Govt	8111727	88773989	1,160,016.37
Retirees	4535195	48675030	630,359.24
Selfemployed	8261781	75313288	1,119,741.81
White-collar	10114685	103930055	1,441,073.93
Total	55315545	575914439	7,843,382.23

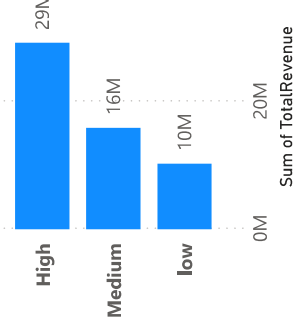
Sum of TotalRevenue by State\_cd



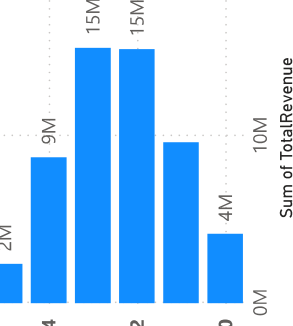
Sum of TotalRevenue by Marital\_Status



Sum of TotalRevenue by IncomeGroup



Sum of TotalRevenue by Dependent\_Count



Sum of TotalRevenue by Education\_Level

