

Manual for **vTabs 2**

[Menu](#)

[Drag-and-Drop](#)

[Shortcuts](#)

[vHierarchy integration](#)

[vFolders integration](#)

Thanks for purchasing! Also check out:

[vHierarchy 2](#)

[vFolders 2](#)

[vFavorites 2](#)

If you have any questions or feedback, please reach out:

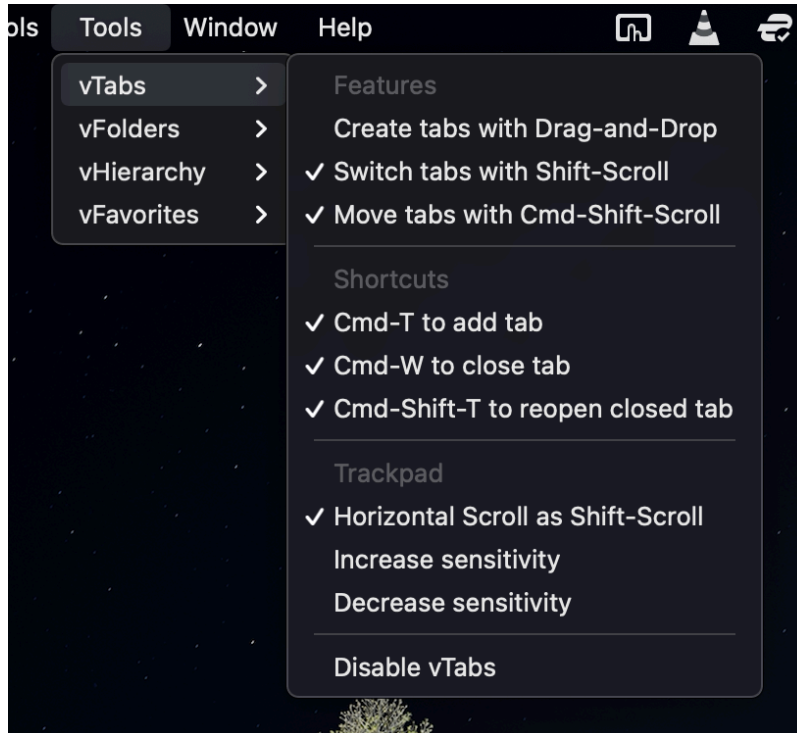
 kubacho.lab@gmail.com

 discord.gg/4dG9KsbspG

Also it would be nice if you could [leave a review](#) 😊

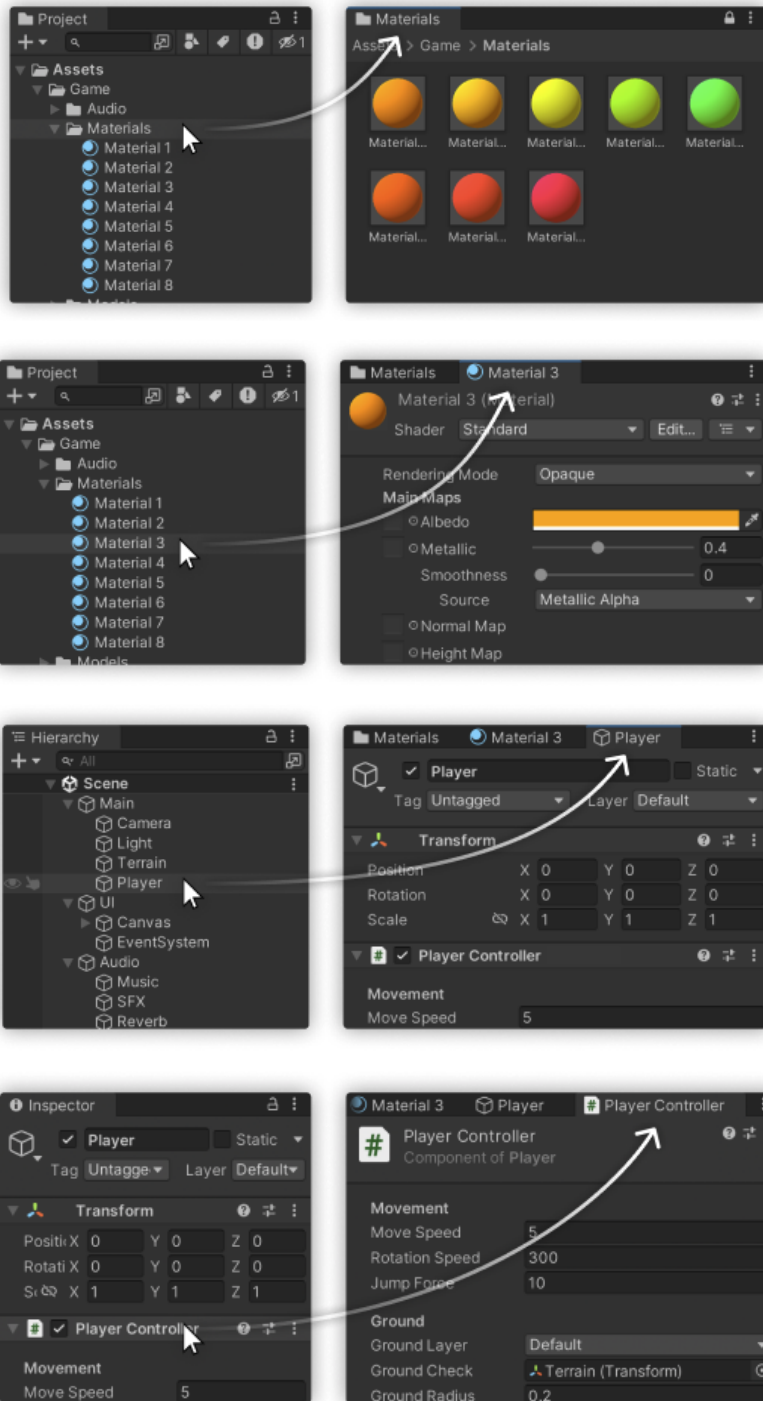
Menu

Open Tools/vTabs menu to enable or disable features:



Drag-and-Drop

You can create tabs for folders, assets, GameObjects or components with Drag-and-Drop:



Scrolling

You can switch tabs by scrolling while holding Shift.

Also you can move tabs left or right by scrolling while holding Ctrl and Shift.

Shortcuts

Press Ctrl - W to close the tab under mouse

Press Ctrl - Shift - T to reopen closed tabs

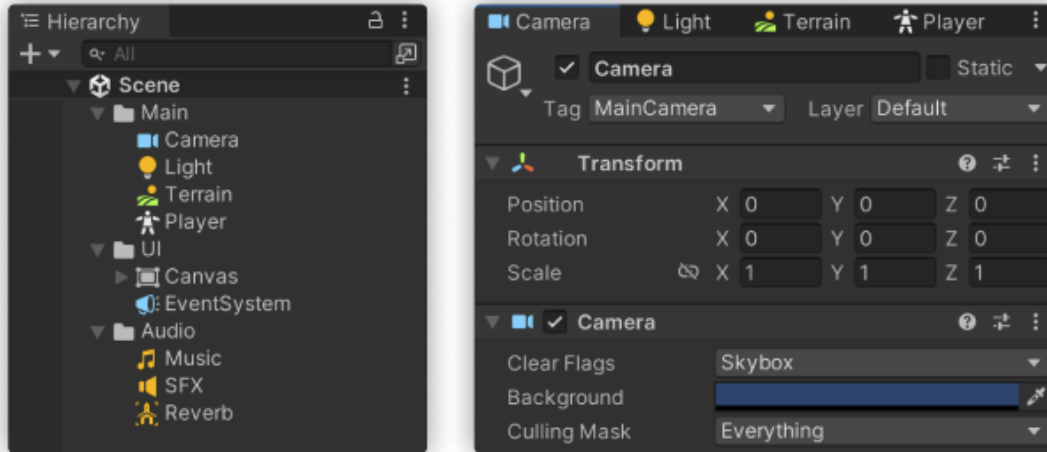
Press Ctrl - T to add tabs from menu:



You can add any tab to this menu by clicking “Save current tab”

vHierarchy integration

Icons that you set with **vHierarchy 2** will appear in tabs for GameObjects:



vFolders integration

Icons that you set with **vFolders 2** will appear in tabs for folders:

