

Colab Setup

2021-08-17

google colab



All

Images

Videos

News

Books

More

Tools

About 7,530,000 results (0.40 seconds)

<https://research.google.com> › collaboratory ▾

Welcome To Colaboratory - Colaboratory - Google Research

Colab notebooks allow you to combine executable code and rich text in a single document, along with images, HTML, LaTeX and more. When you create your own **Colab** ...

You've visited this page 4 times. Last visit: 8/3/21

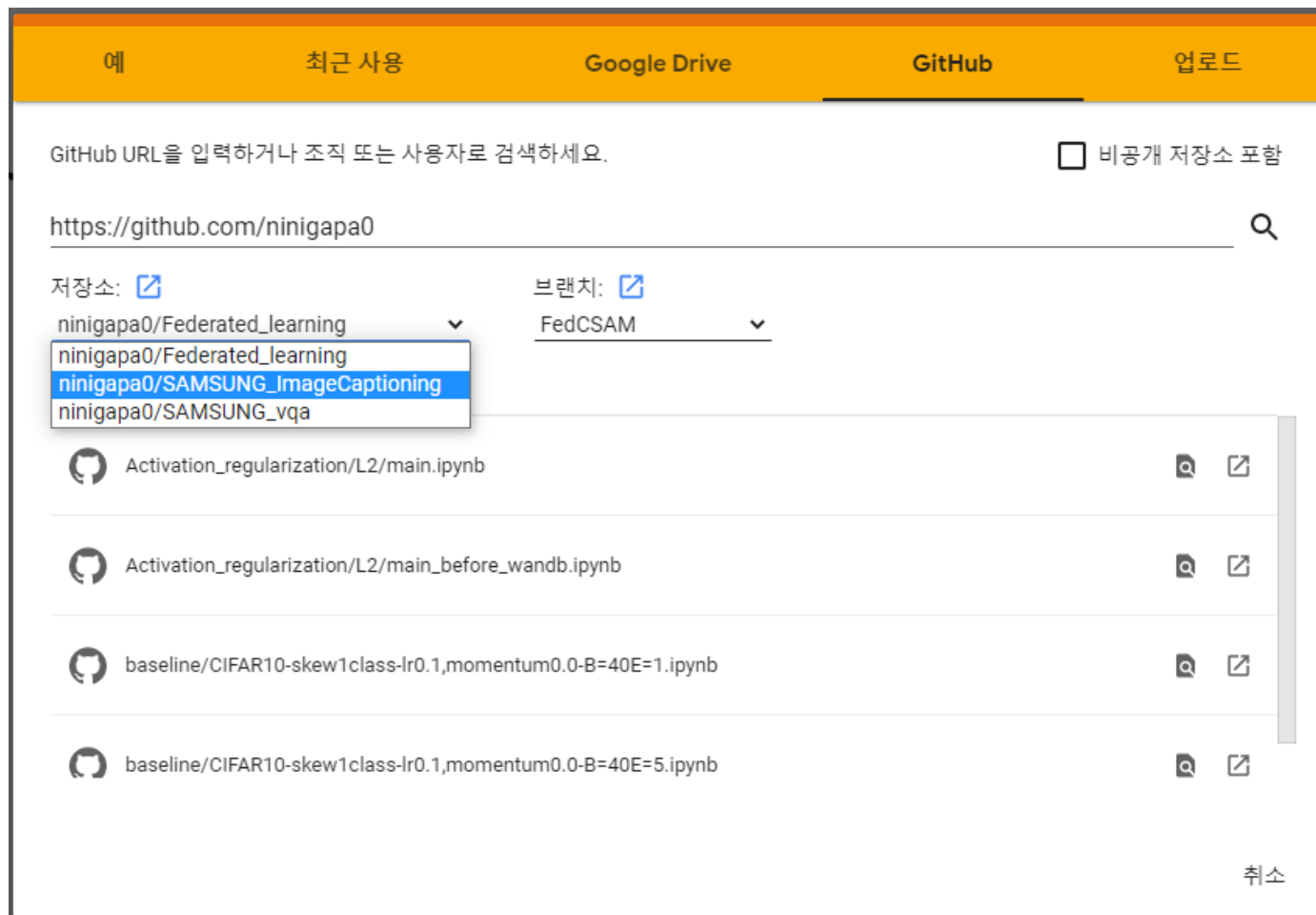
Overview Notebook

Working with python · System
aliases · Magic · Automatic

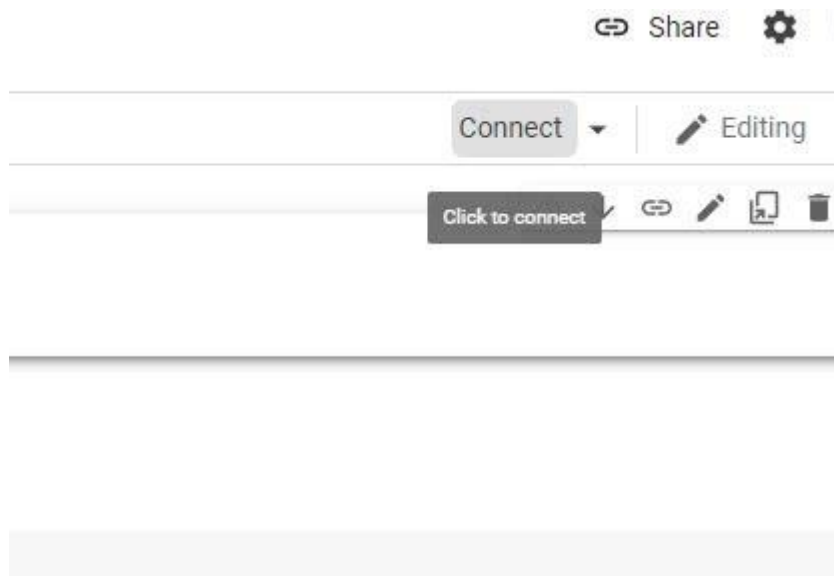
Using Google Colab with GitHub

Using Google Colab with GitHub ·
Loading Public Notebooks

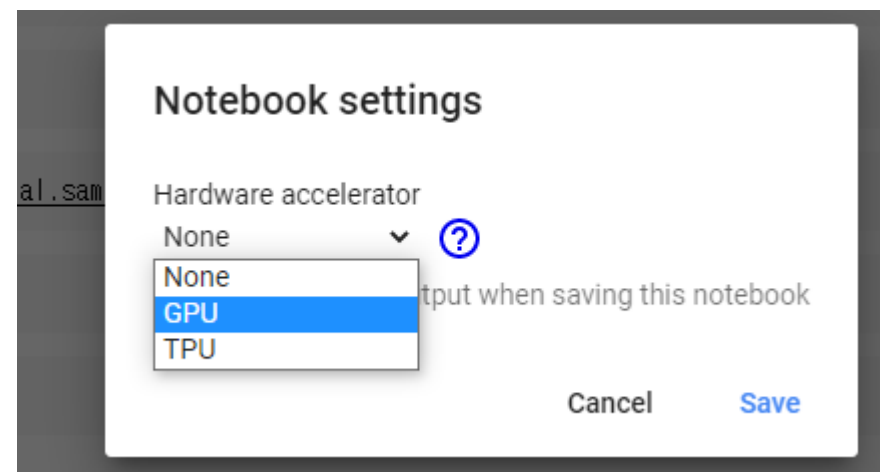
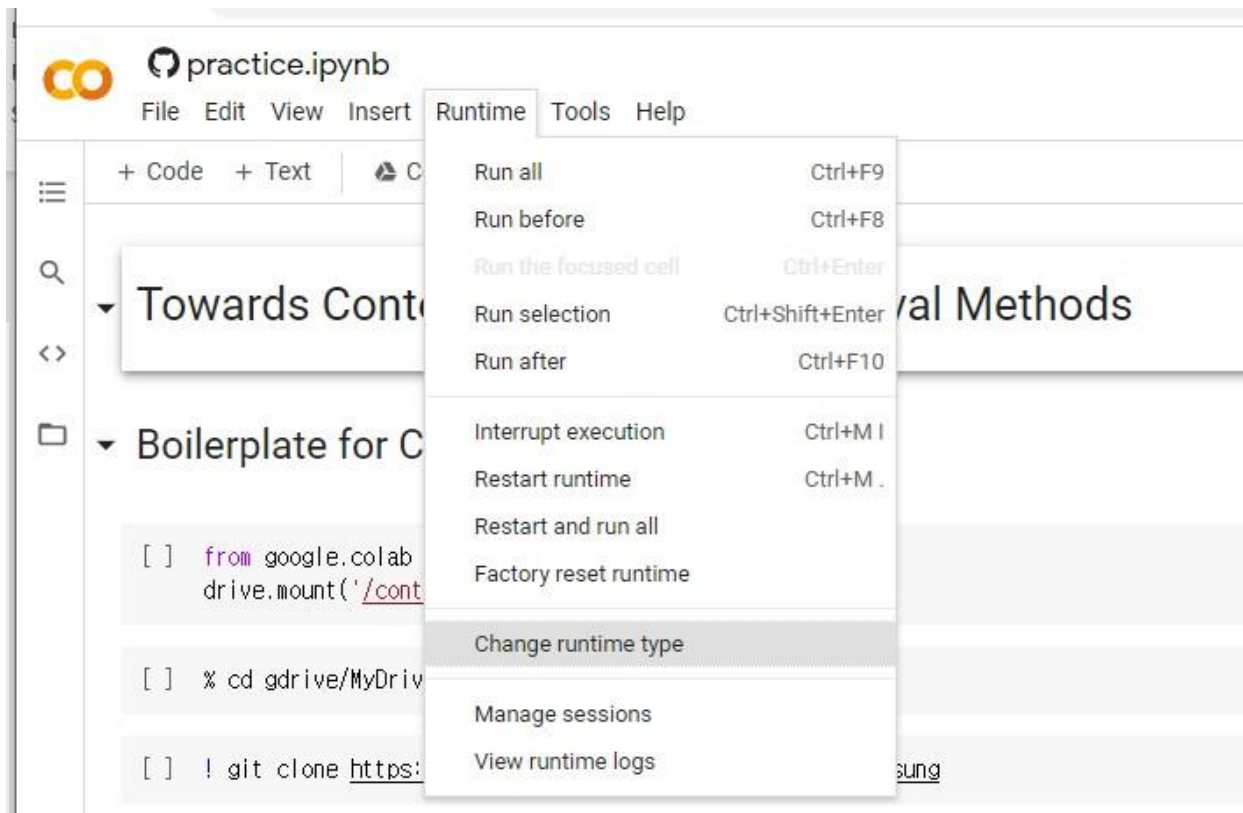
Google Colab 에 접속



1. “Github” 탭에서 아래 주소 입력: <https://github.com/ninigapa0>
2. SAMSUNG_vqa(SAMSUNG_ImageCaptioning) 저장소 선택
3. VQA_Exercise.ipynb(ImageCaptioning_Exercise.ipynb) 파일 선택



오른쪽상단에 "Connect"
(RAM, Disk 표시되면 성공!)



상단 메뉴바: Runtime → Change Runtime Type
→ Hardware Accelerator 에서 GPU 선택

Warning: This notebook was not authored by Google.

This notebook is being loaded from [GitHub](#). It may request access to your data stored with Google, or read data and credentials from other sessions. Please review the source code before executing this notebook.

Cancel

Run anyway

```
from google.colab import drive  
drive.mount('/content/gdrive')
```

... Go to this URL in a browser: https://accounts.google.com/o/oauth2/auth?client_id=947318989803-6bn6qk8qd

Enter your authorization code:

1. Run anyway 선택
2. 링크 접속해서 Authorization code 복붙