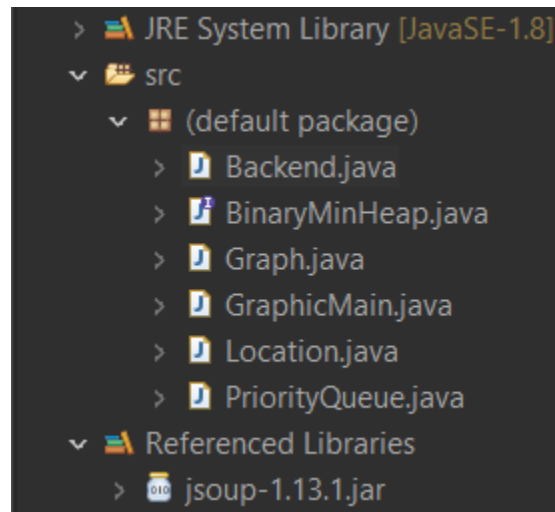


Hi, welcome to our NETS150 Project: Night in New York! We recommend using Eclipse to set up our project, but any IDE should work!

1. We recommend using JavaSE-1.8 for this project!
 - a. Once you import the files, please right click on the .jar file and Build Path



- b. Then you should be all set up
2. Then right click on GraphicMain.java and click Run As → Java Application



3. This should appear!

Instructions



Hi! Welcome to our App: Perfect Night in NYC
Let us first ask some of your preferences!

OK

Perfect Night in NYC

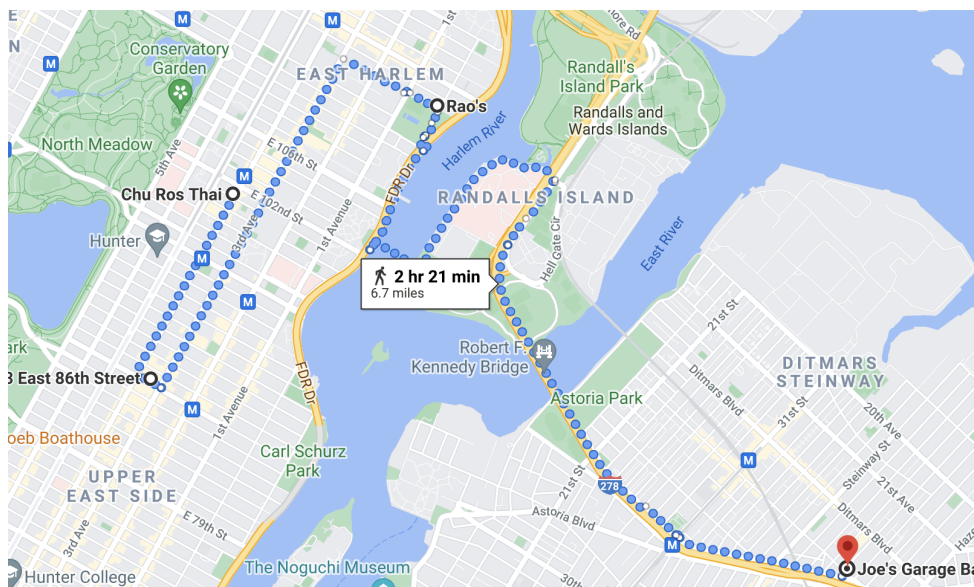
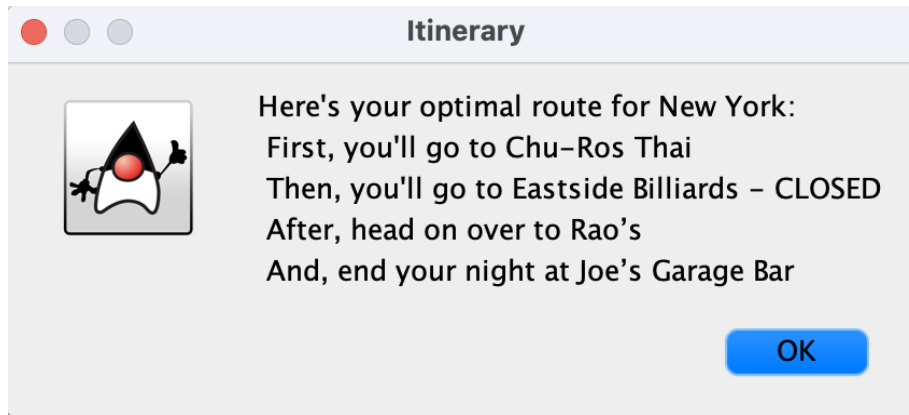
Please select your favorites for each category!

Food Categories:

Activities Categories:

4. Choose the categories for events you want to attend! Make sure you select at least one food and one activity. You'll be guaranteed to get an itinerary of four events!
5. You'll then receive an itinerary. Enjoy your trip in New York!

For example, if you chose every option, you may be prompted:



Note that this is the shortest path between all of the destinations, rather than a non-optimal path such as Chu-Ros -> Joe's -> Rao's -> Eastside Billiards or any other activity starting at Chu-Ros.