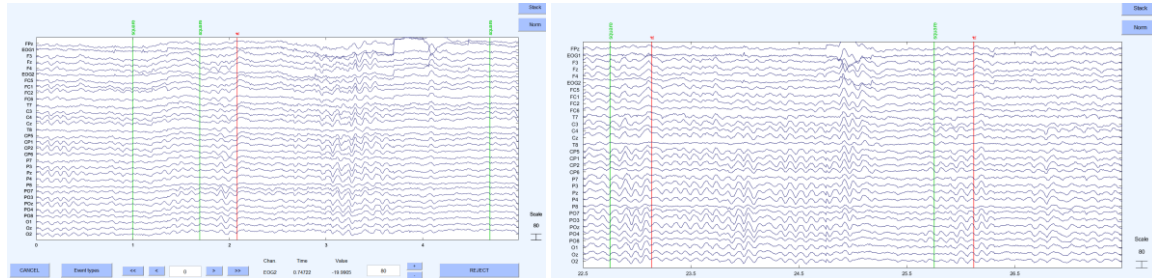
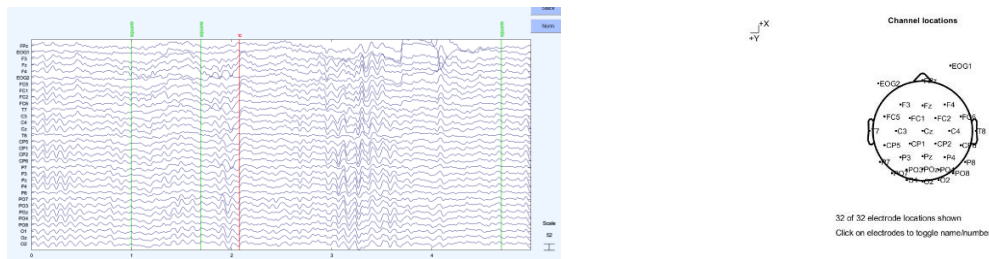


EEGLAB Report

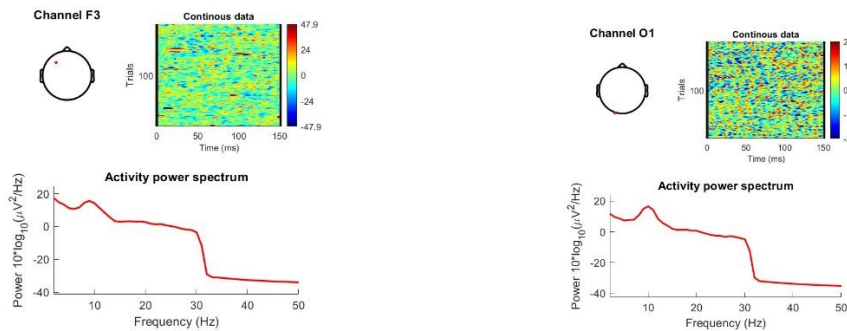
- Find a 1-4 EEG brain dataset:** Dataset Name: EEG Motor Movement/Imagery. Dataset URL: <https://www.physionet.org/content/eegmmidb/1.0.0/#files-panel>. But, I found channel problem in this dataset. Then I used sample data from EEGLAB.
- Plot snippet-software use:** For visualization of EEG, I used EEGLAB v2023.1 software. From sample data directory, I choose eeglab_data.set file for visualization.



After filtering:



- Choose one frontal, one occipital channel and get alpha band power:** Frontal Channel: Fp1, Fp2, F3, F4, F7, F8, Occipital Channel: O1, O2.



After resampling:

