

HR ANALYTICS DASHBOARD

Count of Employee

1416

Attrition

229

Attrition Rate

16.17%

Avg Age

37

Avg Salary

6.5K

Avg Years

7.0

Attrition by Gender

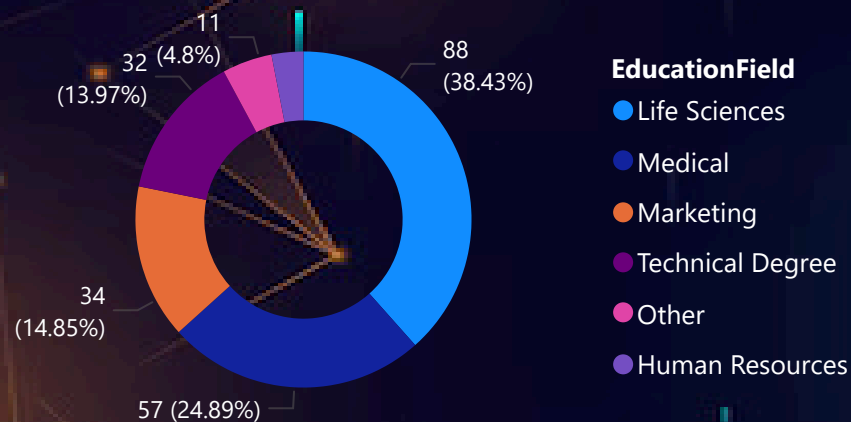
Male

145.00

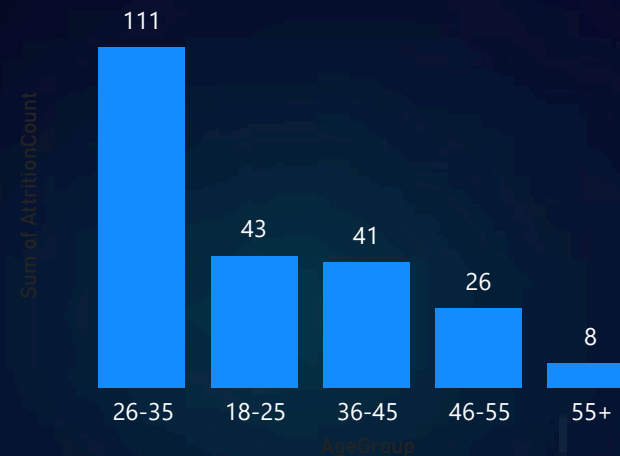
Female

84.00

Attrition by Education Field



Attrition by Age Group



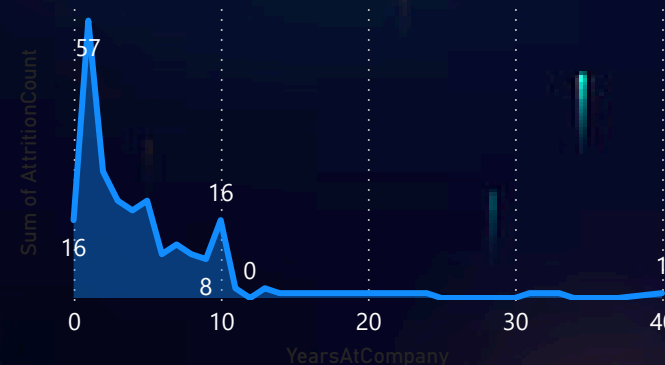
JobRole

	1	2	3	4	Total
Laboratory Technician	18.00	8.00	21.00	13.00	60.00
Sales Executive	16.00	9.00	18.00	12.00	55.00
Research Scientist	11.00	10.00	14.00	9.00	44.00
Sales Representative	7.00	10.00	9.00	7.00	33.00
Human Resources	5.00	2.00	3.00	2.00	12.00
Healthcare Representative	2.00	2.00	1.00	4.00	9.00
Manufacturing Director	2.00	2.00	3.00	2.00	9.00
Manager	1.00	2.00	1.00	1.00	5.00
Research Director	0.00	1.00	1.00	0.00	2.00
Total	62.00	46.00	71.00	50.00	229.00

Attrition by Salary Slab



Attrition by Years At Company



Attrition by Job Role

