

# Cucumber Report

Jul 15, 2021 4:17:51 AM

**Started At : Jul 15,  
4:15:30.448 AM**

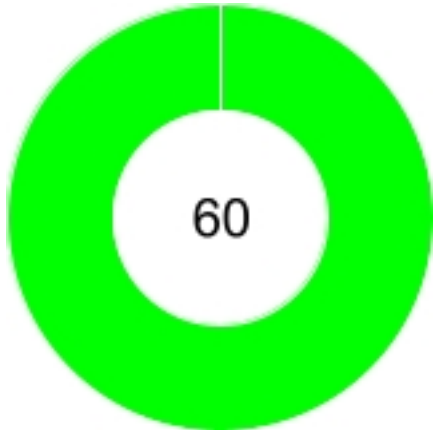
**Finished At : Jul 15,  
4:17:50.937 AM**

**Duration :  
2 m 20.489 s**

Features

Scenarios

Steps



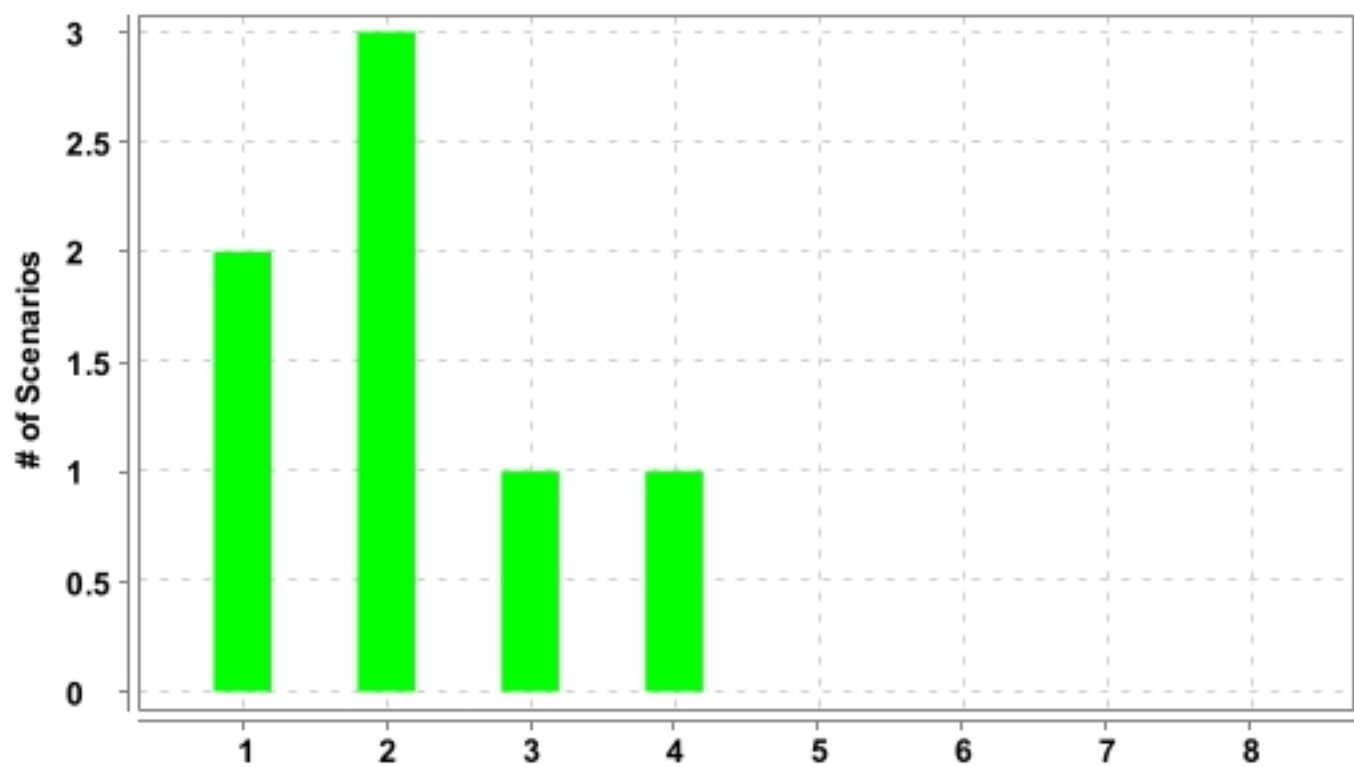
Passed - 4  
Failed - 0  
Skipped - 0

Passed - 7  
Failed - 0  
Skipped - 0

Passed - 60  
Failed - 0  
Skipped - 0

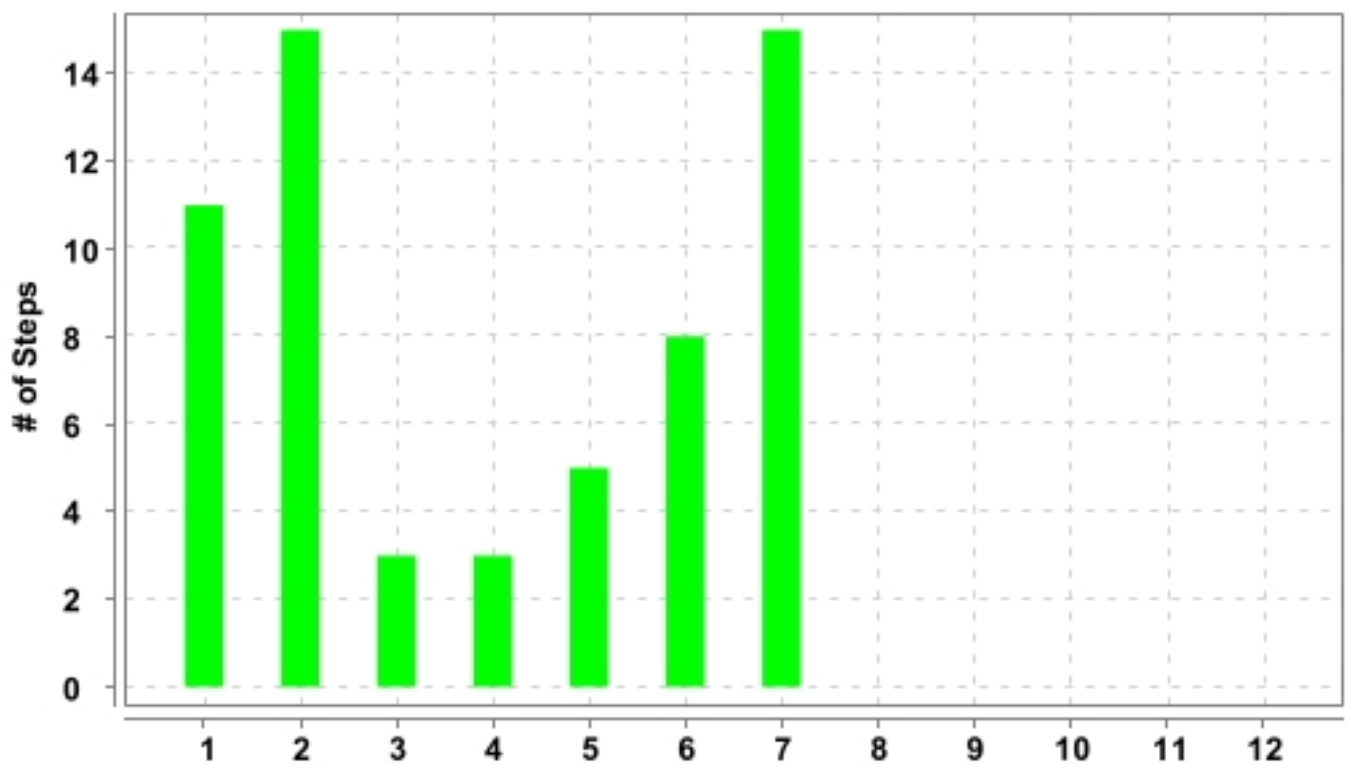


FEATURES SUMMARY 1 - 4



#	Feature Name	T	P	F	S	Duration
1	This file contains scenarios for the Job Titles	2	2	0	0	55.161 s
2	Orangehrm Login Page feature	3	3	0	0	28.065 s
3	This file contains scenarios for the Organizatio...	1	1	0	0	26.183 s
4	This file contains scenarios for the Users	1	1	0	0	31.056 s

## SCENARIOS SUMMARY 1 - 7



#	Feature Name	Scenario Name	T	P	F	S	Duration
1	This file contains sc...	To verify the functionality add th...	11	11	0	0	24.113 s
2	This file contains sc...	To verify the functionality add th...	15	15	0	0	31.031 s
3	Orangehrm Login P...	Verify Login page title	3	3	0	0	9.263 s
4	Orangehrm Login P...	Verify forgot password link	3	3	0	0	7.576 s
5	Orangehrm Login P...	verify login with corrent credenti...	5	5	0	0	11.212 s
6	This file contains sc...	To verify the functionality of add...	8	8	0	0	26.183 s
7	This file contains sc...	To Verify able to add user in th...	15	15	0	0	31.056 s

## (F) - This file contains scenarios for the Job Titles

// Jul 15, 4:15:30.448 AM // Jul 15, 4:16:25.609 AM //

Duration  
55.161 s

@Tags -

Scenarios
Total 2
Pass 2
Fail 0
Skip 0



Steps
Total 26
Pass 26
Fail 0
Skip 0



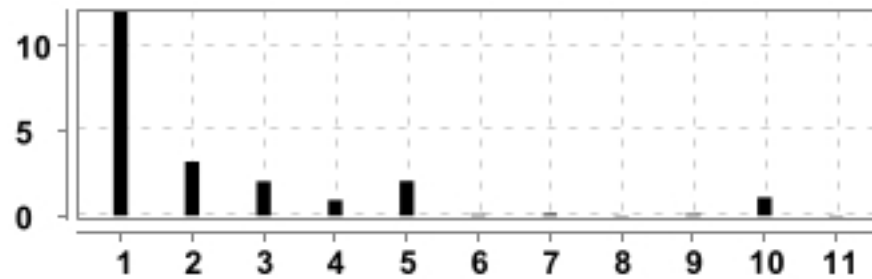
(F) - This file contains scenarios for the Job Titles

## (S) - To verify the functionality add the job title

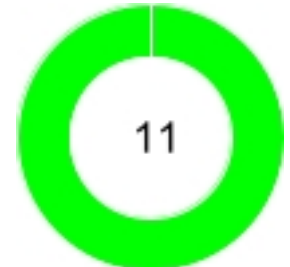
// Jul 15, 4:15:30.452 AM // Jul 15, 4:15:54.565 AM //

Duration  
24.113 s

@Tags -



Steps
Total 11
Pass 11
Fail 0
Skip 0



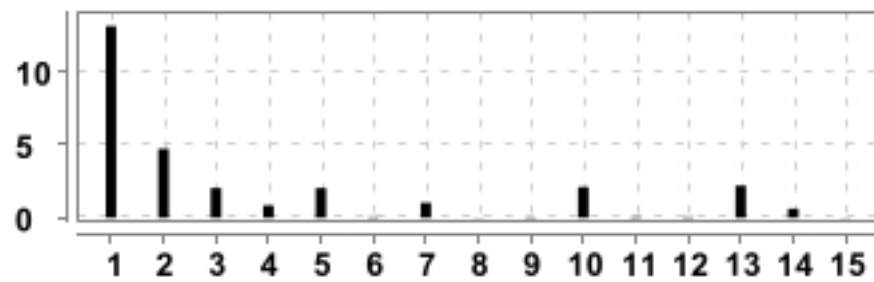
#	Step / Hook Text	Status	Duration
1	Given user is logged into OrangeHrms using valid credentials	PASSED	11.970 s
2	When Go to Menu bar > Admin > Job > Job Title	PASSED	3.165 s
3	And Job Titles screen should get open	PASSED	2.021 s
4	And Click on Add button	PASSED	0.917 s
5	And Add Job Title screen should get open	PASSED	2.041 s
6	And Enter the Job Title "Automation Developer"	PASSED	0.078 s
7	And Enter the Job Description "To develop automated test scripts ...	PASSED	0.120 s
8	And upload the Job Specification	PASSED	0.044 s
9	And Enter the Note "Should have 4 years experience in automatio..."	PASSED	0.094 s
10	And Click on Save button	PASSED	1.066 s
11	Then Job title should get added	PASSED	0.028 s

(F) - This file contains scenarios for the Job Titles

(S) - To verify the functionality add the pay grade

// Jul 15, 4:15:54.578 AM // Jul 15, 4:16:25.609 AM //

@Tags -



Duration  
31.031 s

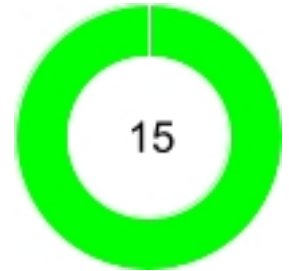
Steps

Total 15

Pass 15

Fail 0

Skip 0



#	Step / Hook Text	Status	Duration
1	Given user is logged into OrangeHrms using valid credentials	PASSED	13.124 s
2	When Go to Menu bar > Admin > Job > Pay Grades	PASSED	4.700 s
3	And Pay Grades screen should get open	PASSED	2.022 s
4	And Click on Add button of Pay Grades	PASSED	0.840 s
5	And Add Pay Grades screen should get open	PASSED	2.022 s
6	And Enter the name "Grade 9"	PASSED	0.053 s
7	And Click on Save button of Pay Grades	PASSED	1.035 s
8	Then Pay Grades Name should get added	PASSED	0.023 s
9	When Click on Add button of Assigned Currencies	PASSED	0.043 s
10	And Enter Currency "United States Dollar"	PASSED	2.106 s
11	And Enter Minimum Salary "10000"	PASSED	0.063 s
12	And Enter Maximum Salary "100000"	PASSED	0.064 s
13	And Click on Save button of Add Currency	PASSED	2.199 s
14	And Click on Cancel button for Edit Pay Grade	PASSED	0.613 s
15	Then Pay Grade "Grade 9" and Currency "United States Dollar" sh...	PASSED	0.021 s

(F) - Orangehrm Login Page feature

// Jul 15, 4:16:25.615 AM // Jul 15, 4:16:53.680 AM //

@Tags -

Duration  
28.065 s

Scenarios  
Total 3  
Pass 3  
Fail 0  
Skip 0



Steps

Total 11

Pass 11

Fail 0

Skip 0

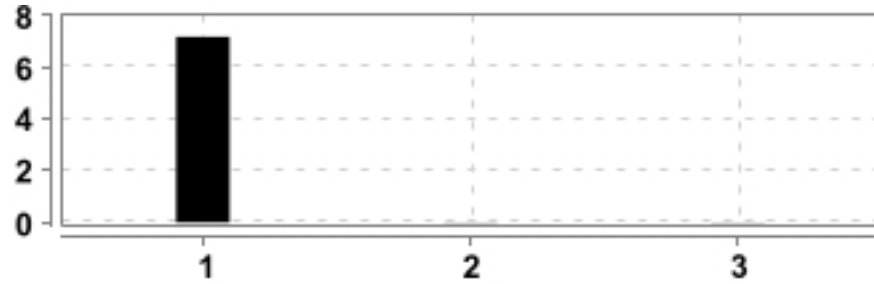


(F) - Orangehrm Login Page feature

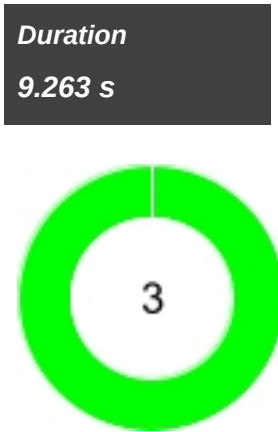
**(S) - Verify Login page title**

// Jul 15, 4:16:25.615 AM // Jul 15, 4:16:34.878 AM //

@Tags -



Steps  
Total 3  
Pass 3  
Fail 0  
Skip 0



Duration  
9.263 s

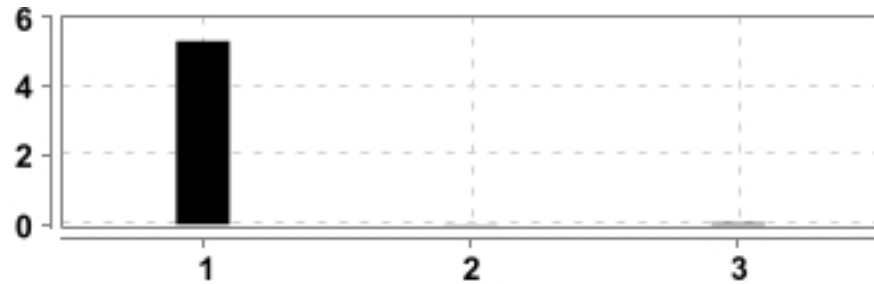
#	Step / Hook Text	Status	Duration
1	Given user in login page	PASSED	7.165 s
2	When user gets title of the page	PASSED	0.011 s
3	Then page title should be "OrangeHRM"	PASSED	0.003 s

(F) - Orangehrm Login Page feature

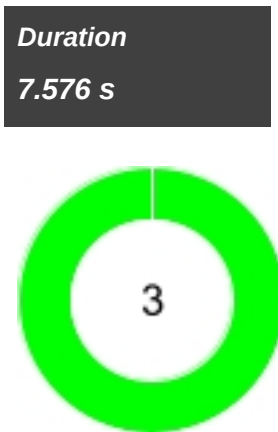
**(S) - Verify forgot password link**

// Jul 15, 4:16:34.887 AM // Jul 15, 4:16:42.463 AM //

@Tags -



Steps  
Total 3  
Pass 3  
Fail 0  
Skip 0



Duration  
7.576 s

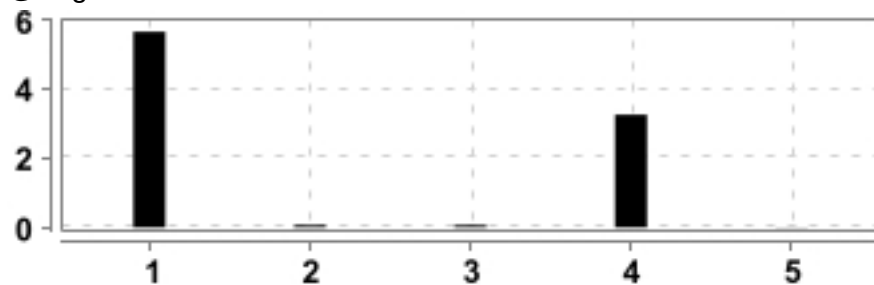
#	Step / Hook Text	Status	Duration
1	Given user in login page	PASSED	5.304 s
2	When user gets title of the page	PASSED	0.005 s
3	Then forgot password link should be "Forgot your password?" displ...	PASSED	0.040 s

(F) - Orangehrm Login Page feature

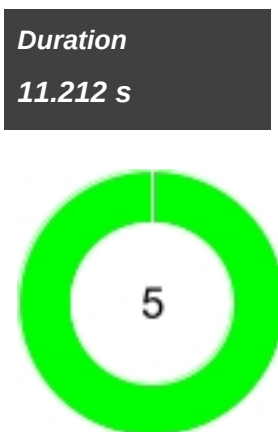
**(S) - verify login with corrent credentials**

// Jul 15, 4:16:42.468 AM // Jul 15, 4:16:53.680 AM //

@Tags -



Steps  
Total 5  
Pass 5  
Fail 0  
Skip 0



Duration  
11.212 s

#	Step / Hook Text	Status	Duration
1	Given user in login page	PASSED	5.663 s
2	When user enters user name "Admin"	PASSED	0.065 s
3	And user enters password "admin123"	PASSED	0.066 s
4	And user click on Log in button	PASSED	3.258 s
5	Then user is on Home Page "OrangeHRM"	PASSED	0.006 s

## (F) - This file contains scenarios for the Organiza...

// Jul 15, 4:16:53.689 AM // Jul 15, 4:17:19.872 AM //

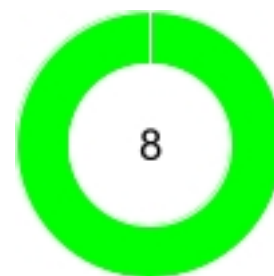
Duration  
26.183 s

@Tags -

Scenarios
Total 1
Pass 1
Fail 0
Skip 0



Steps
Total 8
Pass 8
Fail 0
Skip 0



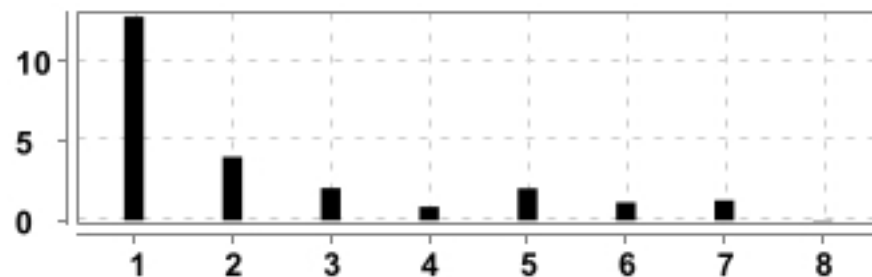
(F) - This file contains scenarios for the Organization features

## (S) - To verify the functionality of add the location in ...

// Jul 15, 4:16:53.689 AM // Jul 15, 4:17:19.872 AM //

Duration  
26.183 s

@Tags -



Steps
Total 8
Pass 8
Fail 0
Skip 0



#	Step / Hook Text	Status	Duration
1	Given user is logged into OrangeHrms using valid credentials	PASSED	12.768 s
2	When Go to Menu bar > Admin > Organization > Locations	PASSED	3.980 s
3	And Locations screen should get open	PASSED	2.026 s
4	And Click on Add button of Location	PASSED	0.858 s
5	And Add Location screen should get open	PASSED	2.018 s
6	And add the location data from given sheetName "Locations" and r...	PASSED	1.129 s
7	And Click on Save button of the location	PASSED	1.245 s
8	Then Location should get added in the organization	PASSED	0.032 s

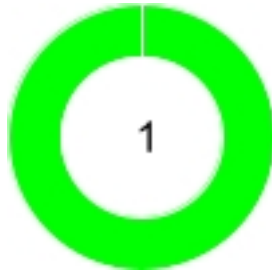
## (F) - This file contains scenarios for the Users

// Jul 15, 4:17:19.881 AM // Jul 15, 4:17:50.937 AM //

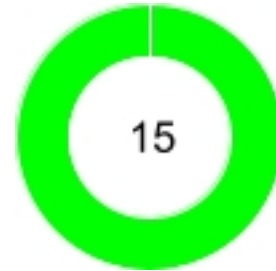
@Tags -

Duration  
31.056 s

Scenarios
Total 1
Pass 1
Fail 0
Skip 0



Steps
Total 15
Pass 15
Fail 0
Skip 0



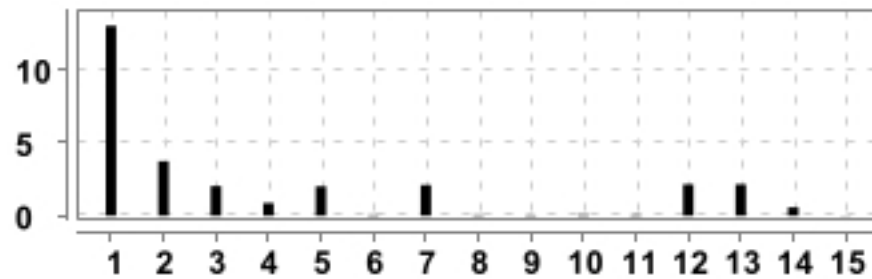
(F) - This file contains scenarios for the Users

## (S) - To Verify able to add user in the application

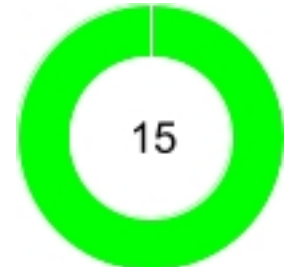
// Jul 15, 4:17:19.881 AM // Jul 15, 4:17:50.937 AM //

@Tags -

Duration  
31.056 s



Steps
Total 15
Pass 15
Fail 0
Skip 0



#	Step / Hook Text	Status	Duration
1	Given user is on Home Page	PASSED	13.001 s
2	When Go to Admin Menu >User Management > Users	PASSED	3.715 s
3	And system Users Screen should get Open with "System Users"	PASSED	2.023 s
4	And click on Add button	PASSED	0.869 s
5	And add user screen should get open "Add User"	PASSED	2.017 s
6	And select User Roll "Admin"	PASSED	0.058 s
7	And select employee name "Orange"	PASSED	2.097 s
8	And enter User Name "TestUser"	PASSED	0.063 s
9	And select the status "Enabled"	PASSED	0.044 s
10	And enter the password "Test123456!5@12"	PASSED	0.091 s
11	And enter the confirm password "Test123456!5@12"	PASSED	0.068 s
12	And click on save button	PASSED	2.151 s
13	And go to system user secreen search user "TestUser"	PASSED	2.136 s
14	And click on serach button	PASSED	0.574 s
15	Then verify the added user in the application "TestUser"	PASSED	0.027 s