

FIGURE - 1
LIQUID SERVICES

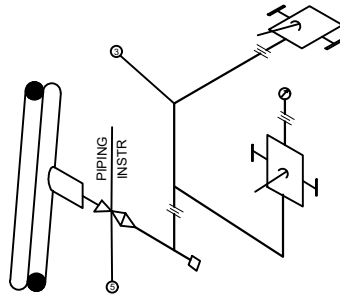


FIGURE - 2
GAS SERVICES
WITH MANIFOLD

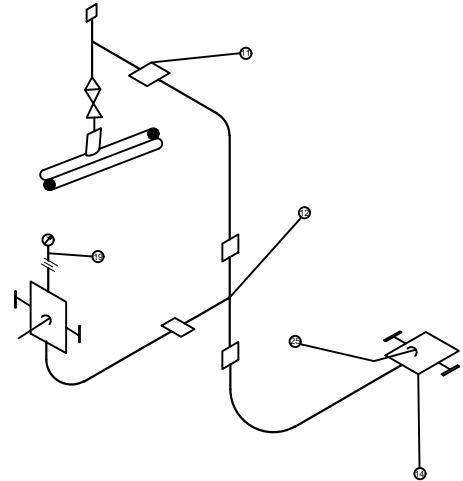
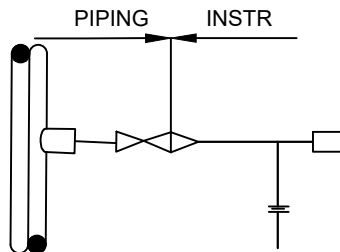
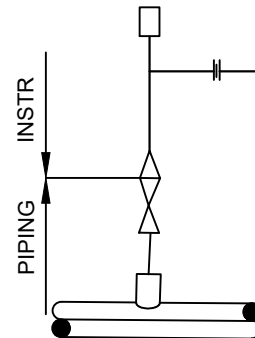


FIGURE - 3
GAS SERVICES
WITH TUBING



DETAIL - 1
ALTERNATIVE INSTALLATION
FOR LIQUID & STEAM SERVICES



DETAIL - 2
ALTERNATIVE INSTALLATION
FOR LIQUID & GAS SERVICES

ITEM	QTY	SIZE	ITEM	MATERIAL	NOTES:- 1 - KEEP IMPLUSE LINE TO MINIMUM LENGHT 2 - FOR IMPLUE PIPING 1/2" PIPE SHOULD BE USED TUBING MAY ONLY BE USED WHEN SPECIFIED
1		1/2"	TUBE		
2		1/2"	LINE PIPE MIN, SCHEDULE 40		
3		1/2"	ELBOW		
4		1/2"	TEE EQUAL		
5		1/2"	SWAG NIPPLE		
7		1/2"	NIPPLE		
8		1/2"	UNION		
9		1/2"	GLOBE VALVE		
10		1/2"	GATE VALVE		
11		1/2"	CONNECTOR,MALE,COMPR,TYPE		
12		1/2"	TEEV EQUAL, COMPR, TYPE		
14		1/2"	MANIFOLD		
18		1/2"	PLUGE		
19		1/2"	CONNECTOR,FEMALE COMPR,TYPE		
23		1/2"	NIPPLE		
C					***** PRESSURE INSTRUMENT LIQUID STEAM & GAS SERVICES (TRANSMITTER & GAGE) DATE DROWING NO. SHE REV
B					
A					
REV		DESCRIPTION		DATE	