

Uno Program User Guide

Congratulations on the purchase of your software to run your movie store!

When you run your Store software the first thing you'll see is the main menu:

```
C:\Users\jlizardo\Desktop\ProjectPart2>javac Store.java

C:\Users\jlizardo\Desktop\ProjectPart2>java Store
Select an Option
C. CashRegister I. Inventory Management E. Employee Management R. Reports Q. Quit
```

From here you can utilize the cash register, manage inventory and employees, view reports, or quit the program.

Cash Register

Let's look at the cash register functions by typing the letter "C"-

```
C
Cash Register selected
Cash Register-You can Add, Remove, Get total, and checkout a movie from pricing!
A-Add, R-Remove,T-Total, C-Checkout or Q-Quit
Select an option
```

After you select the Cash Register you will see a confirmation of your selection as well as a new menu that lets you add a movie, remove a movie, see your total, checkout or quit to close the cash register menu.

```
Cash Register selected
Cash Register-You can Add, Remove, Get total, and checkout a movie from pricing!
A-Add, R-Remove,T-Total, C-Checkout or Q-Quit
Select an option
A
You have added a movie that is: 2.99
Cash Register-You can Add, Remove, Get total, and checkout a movie from pricing!
A-Add, R-Remove,T-Total, C-Checkout or Q-Quit
Select an option
A
You have added a movie that is: 2.99
Cash Register-You can Add, Remove, Get total, and checkout a movie from pricing!
A-Add, R-Remove,T-Total, C-Checkout or Q-Quit
Select an option
T
this is the total: 5.98
This is the movieCount 2
Cash Register-You can Add, Remove, Get total, and checkout a movie from pricing!
A-Add, R-Remove,T-Total, C-Checkout or Q-Quit
Select an option
```

```
c
Saved
You have made your purchase, thank you!
Select an Option
C. CashRegister I. Inventory Management E. Employee Management R. Reports Q. Quit
```

When you're done checking out the customer you will be returned to the main menu!

Inventory Management-

When you select inventory management your current inventory list will be displayed

```
CURRENT INVENTORY LIST-
LOTR:Popular
Cruella:New
spiderman:Action and Adventure
Avatar:Popular
Avengers:Popular

Inventory List-You can Add, Modify, or Print Inventory!
A-Add, M-Modify, R-Remove,P-Print, or Q-Quit
Select an option
```

From here you can add, modify, remove, and print the Inventory List as well as Quit this menu to return to the main menu. Changes made here will affect the local movielist.txt file, so be sure you are certain of your changes before selecting save!

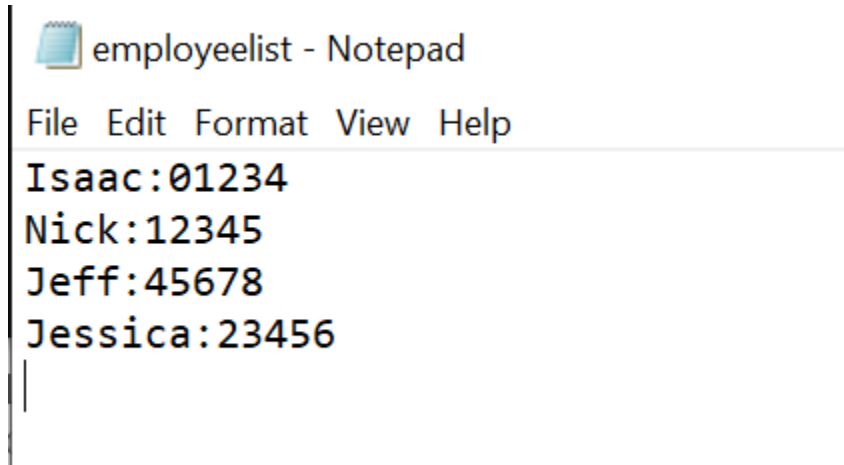
Employee Management-

It is important to keep a list of all of your employees who work at your store. For this we have created the Employee Management option in the main menu.

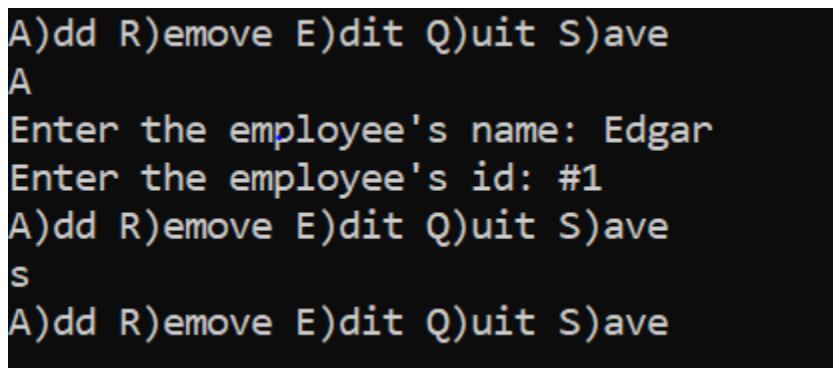
```
CURRENT EMPLOYEE LIST-
Isaac:01234
Nick:12345
Jeff:45678
Jessica:23456
A)dd R)emove E)dit Q)uit S)ave
```

After the employee list is displayed you can add, remove, or edit your employee list. Like the Inventory list, this is saved to a local file so be sure you are certain of your changes and don't forget to hit Save before navigating back to the main menu.

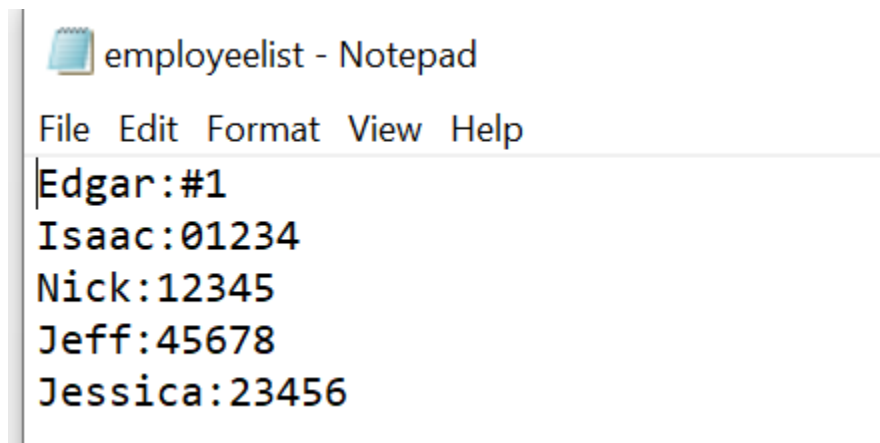
An example of adding an employee:



After adding the employee and hitting save (shown below)



You can see the list updated to include our number 1 employee Edgar!



Reports-

When you select reports you will get 4 report options:

```
Would you like to view the i-inventory report, e-employee report,  
n-number of inventory, c- count employees?
```

If you run an inventory report you will get a print out of the local movielist.txt file! You also can just run a report for the number of movies you have in inventory by selecting n. The same options are present for the employeelist.txt file

```
Would you like to view the i-inventory report, e-employee report,  
n-number of inventory, c- count employees?  
i  
LOTR:Popular  
Cruella:New  
spiderman:Action and Adventure  
Avatar:Popular  
Avengers:Popular  
Select an Option  
C. CashRegister I. Inventory Management E. Employee Management R. Reports Q. Quit  
r  
Would you like to view the i-inventory report, e-employee report,  
n-number of inventory, c- count employees?  
n  
Total Number of Movies: 5  
Select an Option  
C. CashRegister I. Inventory Management E. Employee Management R. Reports Q. Quit
```

The last option in the main menu is Q to exit the program when you're done for the day!

We hope you enjoy your Uno Program!