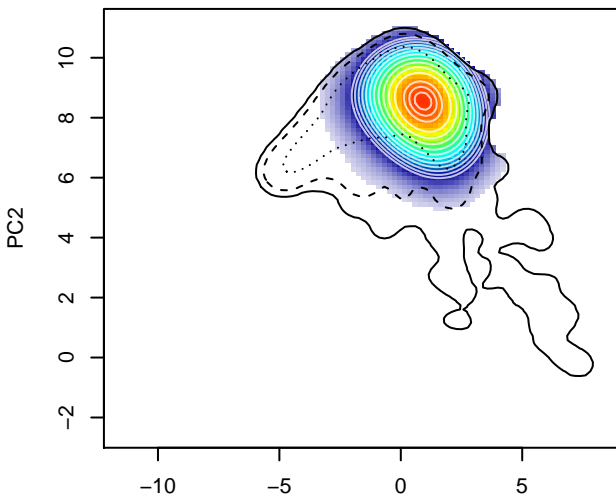
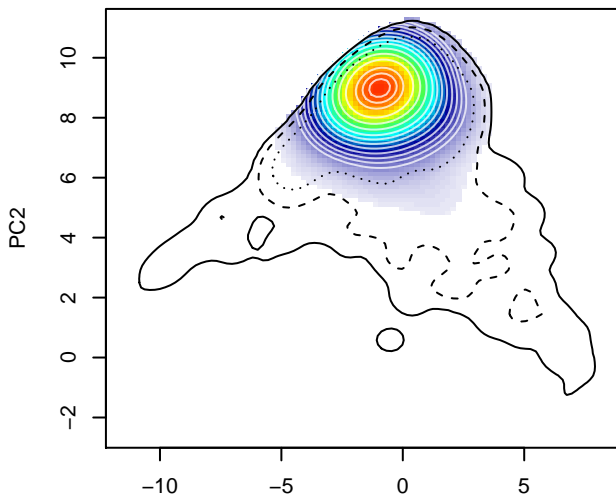


E-space Species 1



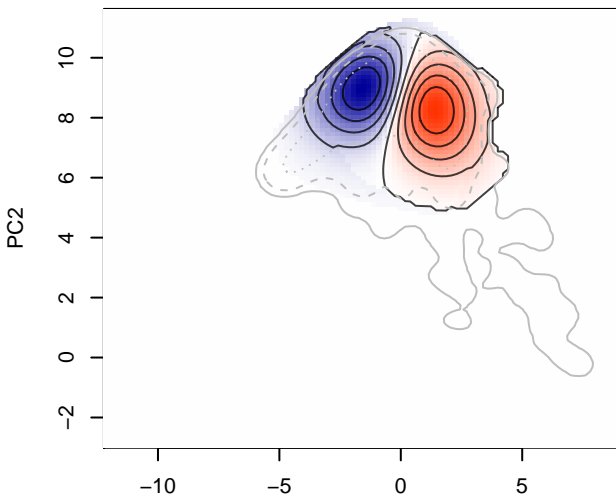
PC1, PNT.index: 0.25; moderate PNT

E-space Species 2



PC1, PNT.index: 0.52; high PNT

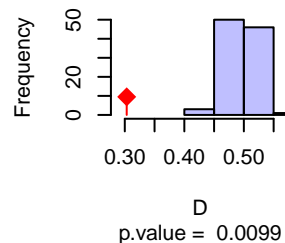
Spp. Differences: E-space 1 vs. E-space 2



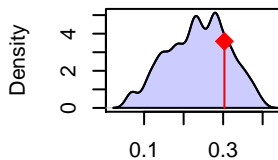
Red=S1>S2, Blue=S1<S2, Cor. Uncorrected= 0.708

Equivalency

Niche Similarity:
D= 0.303
Analog Env ONLY:
D= 0.464

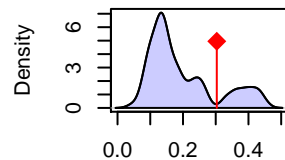


Background 2→1



D
p.value = 0.44554

Background 1→2



D
p.value = 0.38614