

FILTER PANEL

STORE LOCATION

All

YEAR

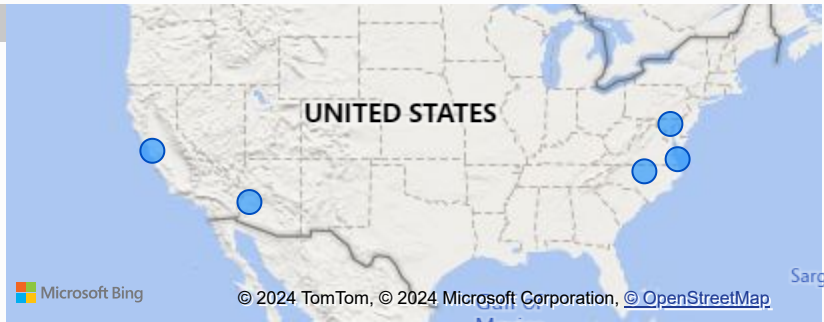
All

PRODUCT TYPE

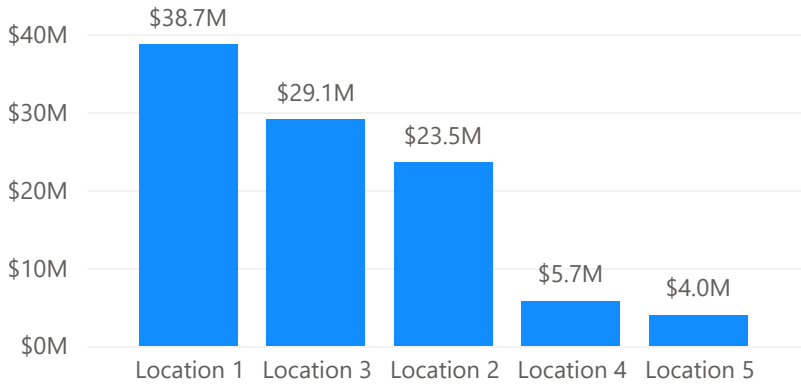
All

CUSTOMER TYPE

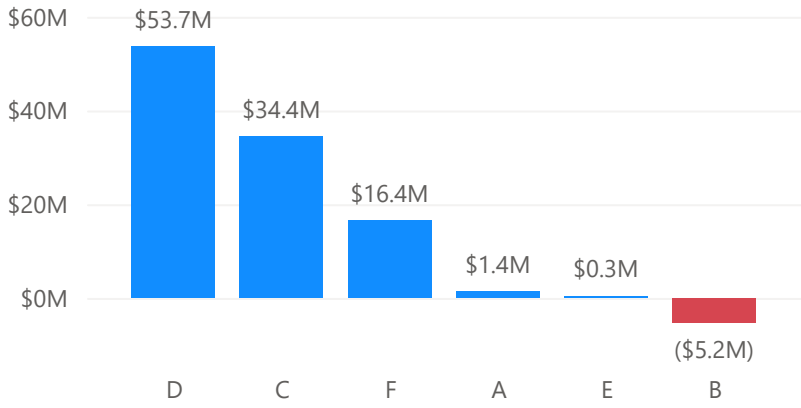
All



PROFITABILITY BY LOCATION



PROFITABILITY BY PRODUCT



\$282M

Total Revenue

\$101M

Total Profit

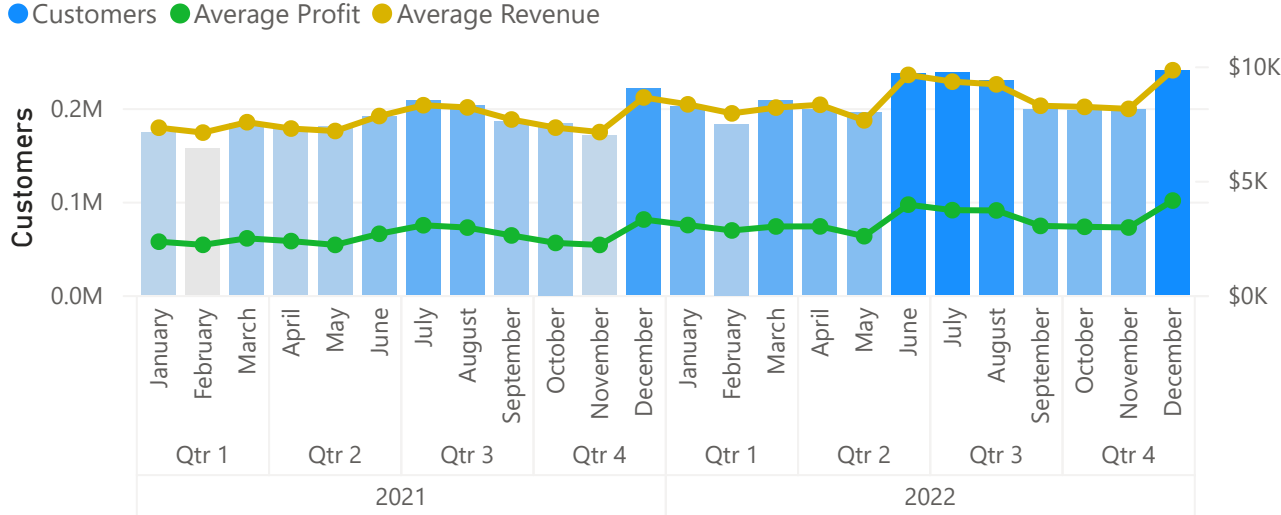
0.36

Profit Margin

4.76M

Total Customers

PERFORMANCE OVER TIME



AVERAGE REVENUE BY HOUR AND DAY

| | Monday | Tuesday | Wednesday | Thursday | Friday | Saturday | Sunday |
|-------|---------|---------|-----------|----------|----------|----------|----------|
| 7 AM | \$4,102 | \$8,260 | \$7,334 | \$8,395 | \$9,706 | \$9,161 | \$10,904 |
| 8 AM | \$4,377 | \$9,363 | \$8,660 | \$8,908 | \$9,400 | \$8,313 | \$10,825 |
| 9 AM | \$4,420 | \$8,216 | \$8,628 | \$8,532 | \$9,169 | \$8,829 | \$10,557 |
| 10 AM | \$4,294 | \$7,202 | \$7,112 | \$7,563 | \$9,339 | \$9,379 | \$10,968 |
| 11 AM | \$4,321 | \$7,172 | \$7,854 | \$7,765 | \$9,257 | \$8,585 | \$10,681 |
| 12 PM | \$4,115 | \$7,251 | \$7,448 | \$8,187 | \$8,978 | \$9,823 | \$9,800 |
| 1 PM | \$3,995 | \$7,909 | \$7,149 | \$7,162 | \$8,652 | \$10,125 | \$10,235 |
| 2 PM | \$4,139 | \$7,847 | \$7,410 | \$7,970 | \$10,195 | \$9,421 | \$10,765 |
| 3 PM | \$4,381 | \$8,325 | \$7,450 | \$7,787 | \$10,422 | \$9,578 | \$10,109 |