






[illegible]


AutoSave Off    


Excel - Project.xlsx • Saved to this PC ▼


Search 


 Jill McClure

FileHomeInsertDrawPage LayoutFormulasDataReviewViewAutomateDeveloperHelpAcrobat

 Paste ▼




 Cut

 Copy ▼





 Format Painter



Clipboard

Calibri11A^A

B*I*U






Font







Alignment


General




Number


 Conditional Formatting ▼


 Format as Table ▼

 Cell Styles ▼


Styles


 Insert ▼


 Delete ▼

 Format ▼


Cells


 AutoSum ▼

 Fill ▼


 Clear ▼


Editing


 Sort & Filter ▼

 Find & Select ▼

Analysis

 Analyze Data

 Sensitivity

 Add-ins

Adobe Acrobat

Q21 ▼ : ✖ ✓ *f_x*

A B C D E F G H I J K L M N O P Q R S T U V W X Y Z

1

Salaries By Department (Using Formulas)

2

Department	Sum Of Salaries
Sales	\$ 1,294,801.00
Procurement	\$ 1,053,666.00
Finance	\$ 1,271,409.00

3

4

5

6

Employee with bonus

- 1
- 2
- 3
- 4
- 5
- 6
- 7
- 8
- 9
- 10
- 11

Employee	Sum of Bonus \$s
Andre Cooper	\$ 19,800.00
Ann Withers	\$ 4,662.00
Ashley Lee	\$ 14,550.00
Betina Bauer	\$ 7,669.89
Brigitte Bond	\$ 10,828.08
Charles Paul	\$ 6,597.10
Corinna Schmidt	\$ 18,430.00
Crystal Doyle	\$ 25,200.00

Country
Australia
Netherlands
USA

Department		
Finance		
Procurement		
Sales		

[illegible]

AutoSaveOff

Excel - Project.xlsx

Search

Jill McClure

Comments

Share

FileHomeInsertDrawPage LayoutFormulasDataReviewViewAutomateDeveloperHelpAcrobatPivotTable AnalyzeDesign

CutCopyFormat Painter

Clipboard

Calibri11

B I U

Font

Align Center

Alignment

General

\$ %

Number

Conditional Formatting

Format as Table

Cell Styles

Styles

Insert

Delete

Format

Cells

AutoSum

Fill

Clear

Editing

Sort & Filter

Find & Select

Analysis

Sensitivity

Add-ins

Add-ins

Create PDF and Share link

Create PDF and Share via Outlook

Adobe Acrobat

B5

Paul Garza

	A	B	C	D	E	F	G	H	I	J	K	L	M	N	O	P	Q	R	S	T	U	V	W
1		Last 2 salaried by Department																					
2		Department (All)																					
3																							
4		Employee	Salary																				
5		Paul Garza	\$ 29,726.00																				
6		Peter Ramsy	\$ 21,971.00																				
7																							
8																							
9																							
10																							
11																							
12																							
13																							
14																							
15																							
16																							
17																							
18																							
19																							
20																							
21																							
22																							
23																							
24																							
25																							
26																							
27																							
28																							
29																							
30																							
31																							
32																							
33																							

PivotTable Fields

Choose fields to add to report:

Search

☐ Employee ID

☒ Department

☒ Employee

☐ Country

☒ Yearly Sal

More Tables...

Drag fields between areas below:

Filters

Department

Columns

Rows

Employee

Σ Values

Salary