

Total Revenue (\$)

2.19K

Sum of netrevenue

Average Return Rate (%)

2.62%

Average of returnrate

Average Discount (%)

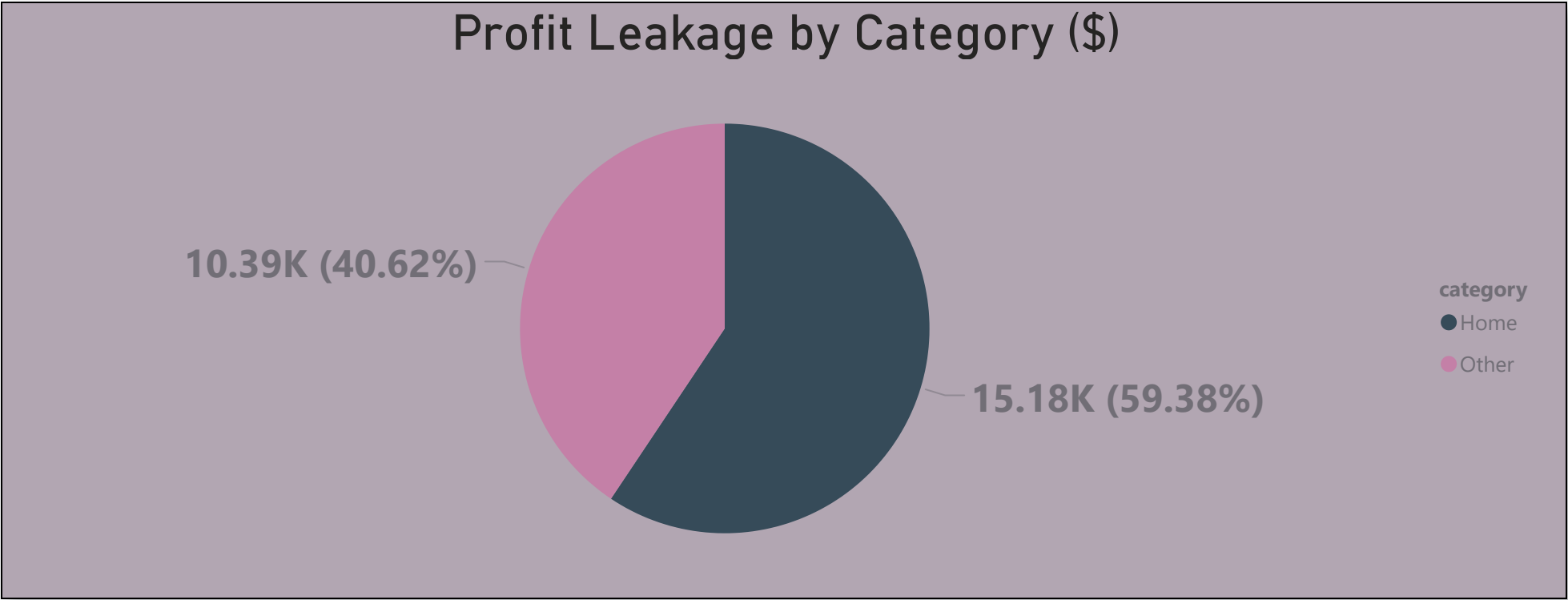
10.13%

Average of discount

Net Profit (\$)

472.21

Sum of netprofit



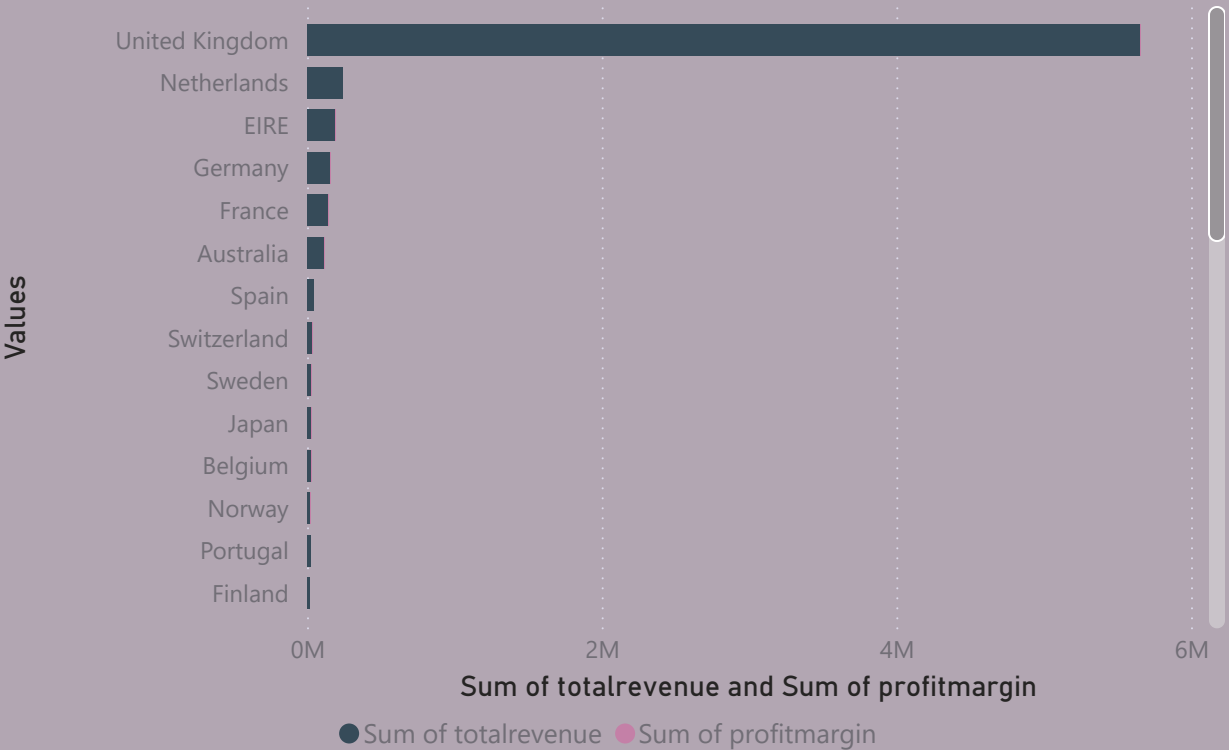
Country

- ☐ Australia
- ☐ Belgium
- ☐ EIRE
- ☐ France

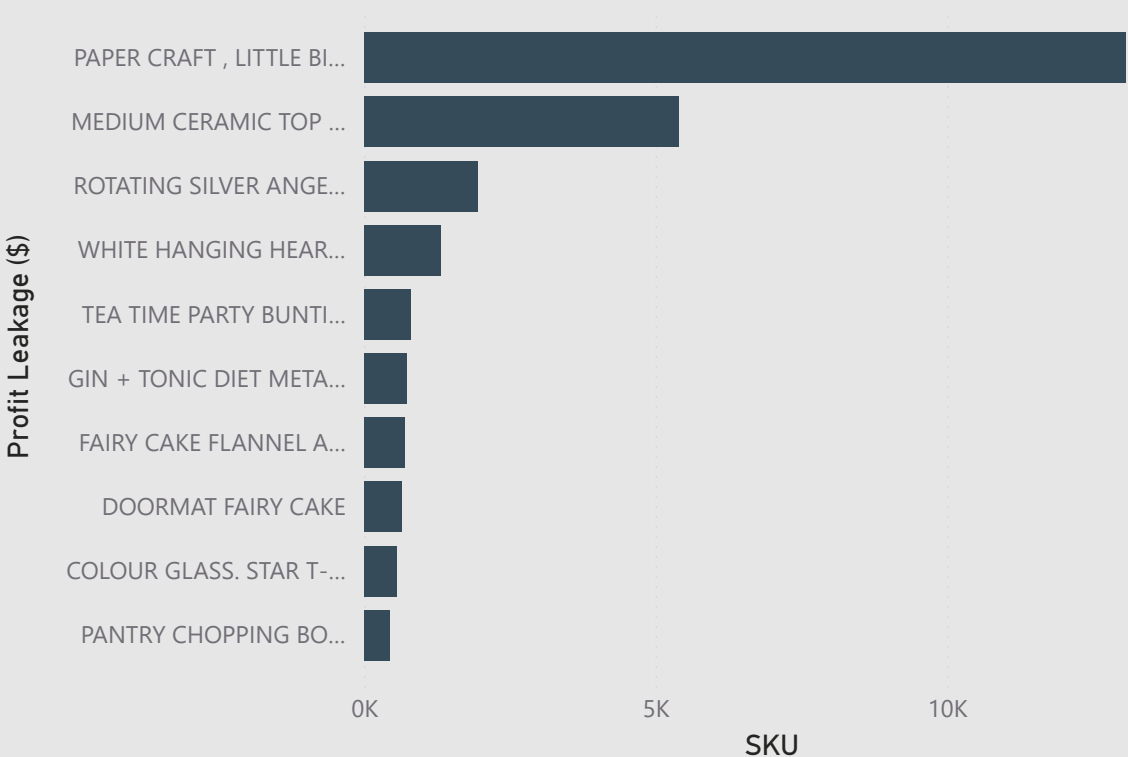
Description

- ☐ 4 PURPLE...
- ☐ 50'S CHR...
- ☐ DOLLY GI...
- ☐ I LOVE LO...
- ☐ I LOVE LO...

# Profit Margin and Revenue by Country



# Profit Leakage by SKU (\$)



# Profit and Discount by Customer Segment

segment	Sum of netprofit	Average of discount
Small	117.29	0.11
Medium	180.59	0.10
Large	174.33	0.10
Total	472.21	0.10

## DiscountSlicer Value

- ☐ 0.00
- ☐ 0.01
- ☐ 0.02
- ☐ 0.03
- ☐ 0.04
- ☐ 0.05
- ☐ 0.06

0.10

DiscountsSlicer Sel...

2,079.66

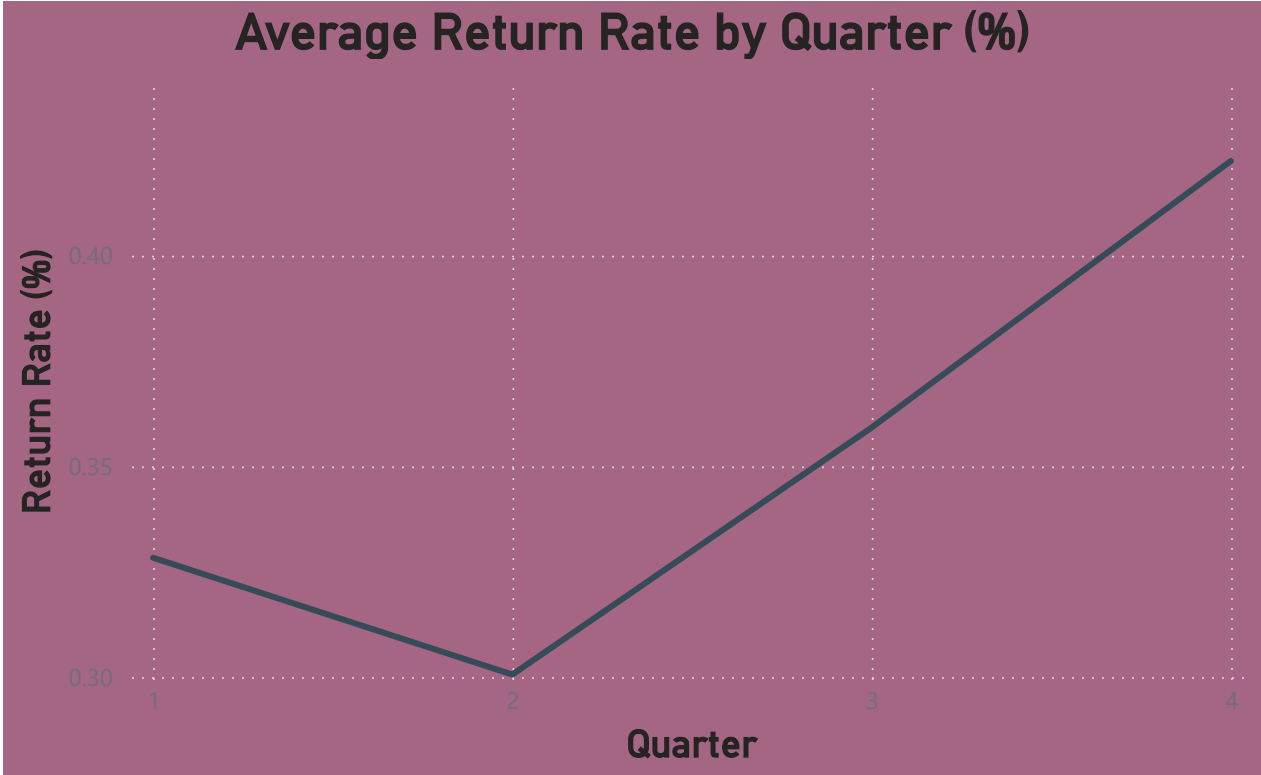
SimulatedProfit

## Country

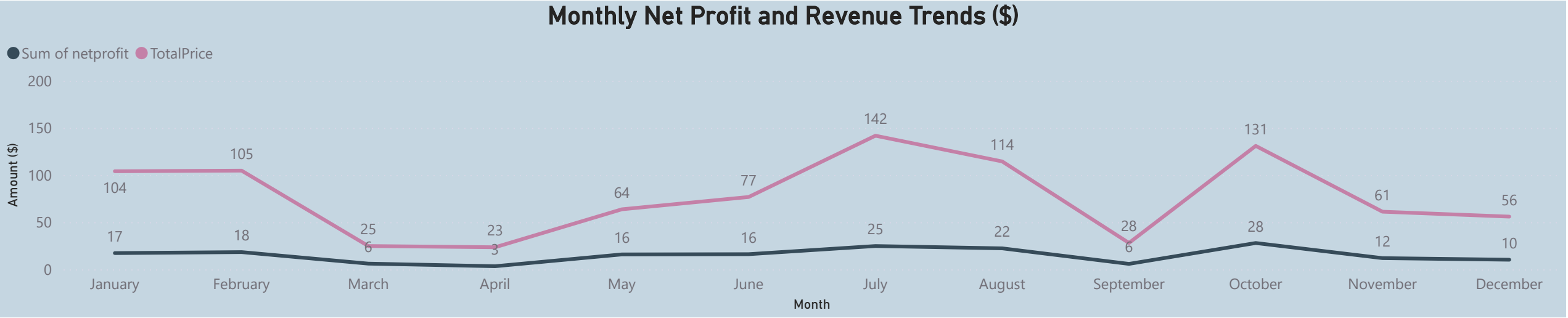
- ☐ Australia
- ☐ Belgium
- ☐ EIRE
- ☐ France

## Description

- ☐ 4 PURPLE FL...
- ☐ 50'S CHRIST...
- ☐ DOLLY GIRL ...
- ☐ I LOVE LON...



High Return Risk SKUs		
stockcode	Sum of returnrate	Sum of returnriskprobability
79321	0.01	0.99
22960	0.03	0.96
22138	0.01	0.92
21754	0.00	0.89
82484	0.01	0.88
21137	0.00	0.87
22470	0.01	0.81
22570	0.08	0.78
22722	0.01	0.77
Total	18.74	307.92



Country

- ☐ Australia
- ☐ Belgium
- ☐ EIRE

Description

- ☐ 4 PURPLE...
- ☐ 50'S CHR...
- ☐ DOLLY GI...