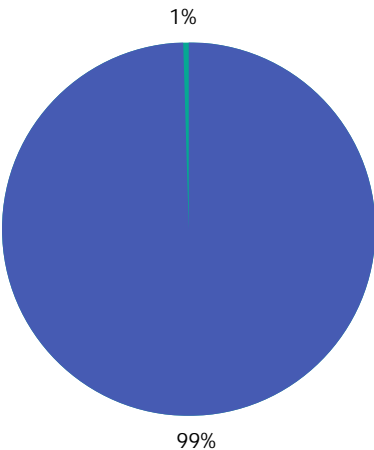
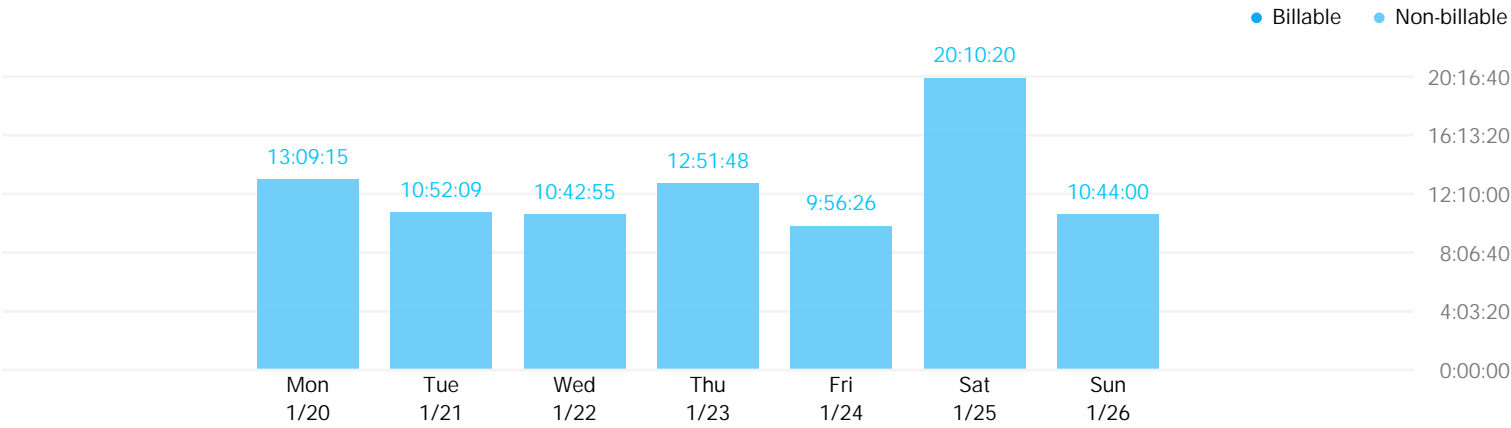


Summary Report

01/20/2025 Ð 01/26/2025

TOTAL HOURS

88:26:53

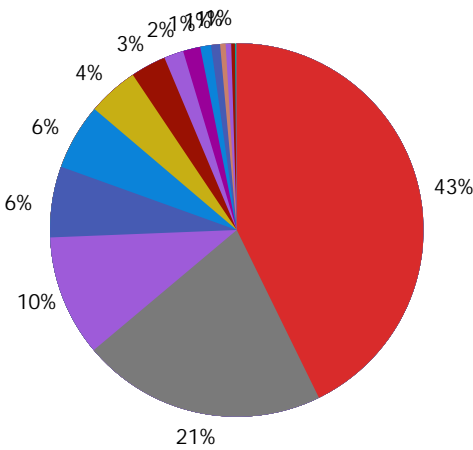


PROJECT

- ! "
- # \$ %

DURATION

87:58:13
0:28:40



TIME ENTRY

- &' (
- Without description
-) * +,
- ' (
- . / O 1
- 2 3 4
- 5 6 7 8 9
- : ; < =
-) dataset
- 5 > ? @ A
- & 9 B C O

DURATION

37:45:20
18:46:05
9:15:34
5:22:16
5:09:21
3:46:49
2:44:39
1:31:13
1:18:23
0:46:43
0:43:42

DEF \$	0:28:40
5>? 89	0:20:17
GHI J F \$	0:19:37
CO9B	0:08:14

PROJECT - TIME ENTRY	DURATION	PERCENTAGE
<div> <div></div> <div># \$ %</div> </div>	0:28:40	0.54%
DEF \$	0:28:40	0.54%
<div> <div></div> <div>! "</div> </div>	87:58:13	99.46%
) dataset	1:18:23	1.48%
) * + ,	9:15:34	10.47%
&' (37:45:20	42.69%
&9BCO	0:43:42	0.82%
: ; < =	1:31:13	1.72%
5>? @A	0:46:43	0.88%
5>? 89	0:20:17	0.38%
56789	2:44:39	3.1%
CO9B	0:08:14	0.16%
. / O1	5:09:21	5.83%
GHI J F \$	0:19:37	0.37%

PROJECT - TIME ENTRY	DURATION	PERCENTAGE
234	3:46:49	4.27%
- ' (5:22:16	6.07%
Without description	18:46:05	21.22%