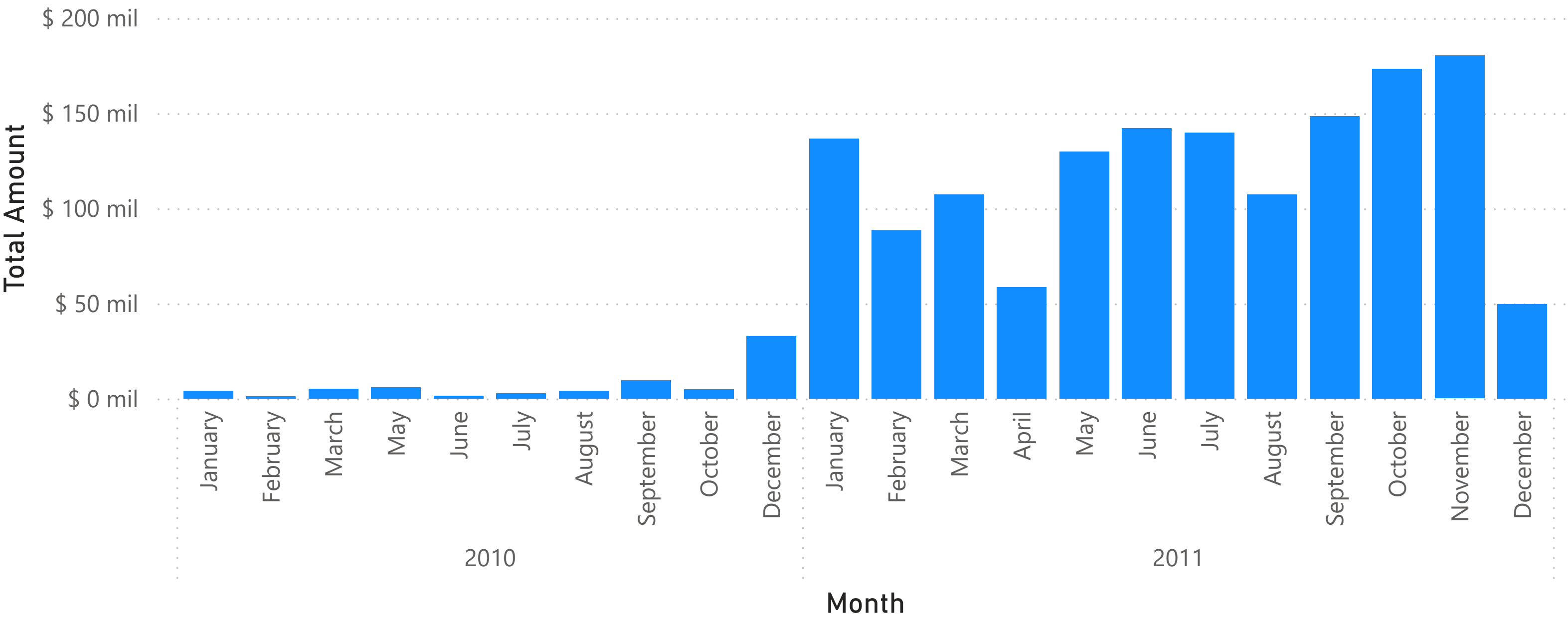


Total Amount por Year y Month



InvoiceNo	CustomerID	Country	InvoiceDate	Total Amount
536370	12583	France	12/01/2010 08:45:00 a.m.	\$ 855,86
536389	12431	Australia	12/01/2010 10:03:00 a.m.	\$ 358,29
536403	12791	Netherlands	12/01/2010 11:27:00 a.m.	\$ 192,60
536527	12662	Germany	12/01/2010 01:04:00 p.m.	\$ 261,48
536532	12433	Norway	12/01/2010 01:24:00 p.m.	\$ 1.919,14
536540	14911	EIRE	12/01/2010 02:05:00 p.m.	\$ 540,38
536541	14911	EIRE	12/01/2010 02:05:00 p.m.	\$ 1.100,00
C536548	12472	Germany	12/01/2010 02:33:00 p.m.	-\$ 122,30
C536622	12471	Germany	12/02/2010 10:37:00 a.m.	-\$ 1.100,00
536803	14911	EIRE	12/02/2010 04:33:00 p.m.	\$ 22,50
C536817	14156	EIRE	12/02/2010 05:08:00 p.m.	-\$ 7,50
536840	12738	Germany	12/02/2010 06:27:00 p.m.	\$ 155,30
536852	12686	France	12/03/2010 09:51:00 a.m.	\$ 89,14
Total				\$ 1.532.192,40

InvoiceNo	StockCode	Description	Suma de Quantity	Suma de UnitPrice	Total Amount
573003	23084	RABBIT NIGHT LIGHT	2400	\$ 2,08	\$ 4.992,00
579498	23084	RABBIT NIGHT LIGHT	2040	\$ 1,79	\$ 3.651,60
572052	22595	GINGHAM HEART DECORATION	1728	\$ 0,72	\$ 1.244,16
537899	22328	ROUND SNACK BOXES SET OF 4 FRUITS	1488	\$ 2,55	\$ 3.794,40
536890	17084R	ASSORTED INCENSE PACK	1440	\$ 0,16	\$ 230,40
541570	21212	PACK OF 72 RETROSPOT CAKE CASES	1440	\$ 0,42	\$ 604,80
581175	23084	RABBIT NIGHT LIGHT	1440	\$ 1,79	\$ 2.577,60
552883	21212	PACK OF 72 RETROSPOT CAKE CASES	1200	\$ 0,42	\$ 504,00
565145	22492	MINI PAINT SET VINTAGE	1152	\$ 0,55	\$ 633,60
554642	22243	5 HOOK HANGER RED MAGIC TOADSTOOL	960	\$ 1,45	\$ 1.392,00
565412	84212	ASSORTED FLOWER COLOUR "LEIS"	960	\$ 0,42	\$ 403,20
572869	23084	RABBIT NIGHT LIGHT	960	\$ 1,79	\$ 1.718,40
576394	23084	RABBIT NIGHT LIGHT	960	\$ 1,79	\$ 1.718,40
Total			898355	\$ 229.542,70	\$ 1.532.192,40

\$ 1,53 ...

Total Amount

2333

Invoice Count

422

Customer Count

CustomerID	Total Amount	Total Amount %	Invoice Count	Invoice Count %
14646	\$ 279.489,02	18,24 %	77	3 %
14911	\$ 132.572,62	8,65 %	248	11 %
12415	\$ 123.725,45	8,08 %	26	1 %
14156	\$ 113.384,14	7,40 %	66	3 %
17404	\$ 30.300,82	1,98 %	18	1 %
12753	\$ 21.024,01	1,37 %	11	0 %
Total	\$ 1.532.192,42	100,00 %	2333	100 %

Total Amount, Total Amount, Invoice Count % y Customer Count % por Country

Country

Nether...

EIRE

Germa...

France

\$ 0,0 mill.

\$ 0,2 mill.

Country	Total Amount	Total Amount %	Invoice Count	Invoice Count %	Customer Count	Customer Count %
Netherlands	\$ 284.661,54	18,58 %	101	4 %	9	2,13 %
EIRE	\$ 250.285,22	16,34 %	319	14 %	3	0,71 %
Germany	\$ 221.698,21	14,47 %	603	26 %	95	22,51 %
France	\$ 196.712,84	12,84 %	458	20 %	87	20,62 %
Australia	\$ 137.077,27	8,95 %	69	3 %	9	2,13 %
Switzerland	\$ 55.739,4	3,64 %	71	3 %	21	4,98 %
Spain	\$ 54.774,58	3,57 %	105	5 %	31	7,35 %
Total	\$ 1.532.192,42	100,00 %	2333	100 %	422	100,00 %

Total Amount por Year y Month

Total Amount

\$ 0,2 mill.

\$ 0,1 mill.

\$ 0,0 mill.

January

Febru...

March

May

June

July

August

Septe...

October

Dece...

January

Febru...

March

April

May

June

July

August

Septe...

October

Nove...

Dece...

2010

2011

Month

InvoiceNo	CustomerID	Country	InvoiceDate	Total Amount
536370	12583	France	12/01/2010 08:45:00 a.m.	\$ 855,86
536389	12431	Australia	12/01/2010 10:03:00 a.m.	\$ 358,25
536403	12791	Netherlands	12/01/2010 11:27:00 a.m.	\$ 192,6
536527	12662	Germany	12/01/2010 01:04:00 p.m.	\$ 261,48
536532	12433	Norway	12/01/2010 01:24:00 p.m.	\$ 1.919,14
536540	14911	EIRE	12/01/2010 02:05:00 p.m.	\$ 540,38
536541	14911	EIRE	12/01/2010 02:05:00 p.m.	\$ 15
536803	14911	EIRE	12/02/2010 04:33:00 p.m.	\$ 22,5
536840	12738	Germany	12/02/2010 06:27:00 p.m.	\$ 155,35
536852	12686	France	12/03/2010 09:51:00 a.m.	\$ 89,14
536858	13520	Switzerland	12/03/2010 10:36:00 a.m.	\$ 303,4
536861	12427	Germany	12/03/2010 10:44:00 a.m.	\$ 303,5
536890	14156	EIRE	12/03/2010 11:48:00 a.m.	\$ 322,2
536944	12557	Spain	12/03/2010 12:20:00 p.m.	\$ 620
536967	12600	Germany	12/03/2010 12:57:00 p.m.	\$ 76,5
Total				\$ 1.532.192,42

InvoiceNo	StockCode	Description	Suma de Quantity	Suma de UnitPrice	Total Amount
536370	10002	INFLATABLE POLITICAL GLOBE	48	\$ 0,85	\$ 40,8
536370	21035	SET/2 RED RETROSPOT TEA TOWELS	18	\$ 2,95	\$ 53,1
536370	21724	PANDA AND BUNNIES STICKER SHEET	12	\$ 0,85	\$ 10,2
Total			898355	\$ 229.542,70	\$ 1.532.192,42

StockCode	Description	Suma de Quantity	Unit Price Average	Total Amount
POST	POSTAGE	3023	\$24,47	\$ 67.464,21
22423	REGENCY CAKESTAND 3 TIER	2607	\$12,24	\$ 29.747,55
23084	RABBIT NIGHT LIGHT	15429	\$1,92	\$ 28.767,47
22326	ROUND SNACK BOXES SET OF4 WOODLAND	6684	\$2,90	\$ 18.028,2
22629	SPACEBOY LUNCH BOX	8362	\$1,89	\$ 14.443,5
22630	DOLLY GIRL LUNCH BOX	7149	\$1,88	\$ 12.231,75
22328	ROUND SNACK BOXES SET OF 4 FRUITS	3912	\$2,91	\$ 10.522,8
21731	RED TOADSTOOL LED NIGHT LIGHT	6714	\$1,63	\$ 10.358,5
23245	SET OF 3 REGENCY CAKE TINS	1852	\$4,81	\$ 8.276,2
22554	PLASTERS IN TIN WOODLAND ANIMALS	5109	\$1,64	\$ 8.007,45
22720	SET OF 3 CAKE TINS PANTRY DESIGN	1744	\$4,88	\$ 7.977,6
85099B	JUMBO BAG RED RETROSPOT	4186	\$2,01	\$ 7.820,09
84997D	CHILDRENS CUTLERY POLKADOT PINK	2027	\$4,08	\$ 7.778,45
22960	JAM MAKING SET WITH JARS	1965	\$4,03	\$ 7.630,5
22551	PLASTERS IN TIN SPACEBOY	4909	\$1,63	\$ 7.600,65
22492	MINI PAINT SET VINTAGE	12409	\$0,64	\$ 7.547,45
Total		898355	\$5,11	\$ 1.532.192,42

Stock Category			
<input type="checkbox"/> Imported From Europe			
<input type="checkbox"/> Imported WorldWide			
<input type="checkbox"/> National Product			
Country	Total Amount	National Product \$	National Product %
Netherlands	\$ 284.661,54	\$ 271.043,9	95,22 %
EIRE	\$ 250.285,22	\$ 239.819,26	95,82 %
Germany	\$ 221.698,21	\$ 210.056,44	94,75 %
France	\$ 196.712,84	\$ 188.094,18	95,62 %
Australia	\$ 137.077,27	\$ 133.347,31	97,28 %
Switzerland	\$ 55.739,4	\$ 51.952,42	93,21 %
Spain	\$ 54.774,58	\$ 43.290,02	79,03 %
Belgium	\$ 40.910,96	\$ 39.082,37	95,53 %
Sweden	\$ 36.595,91	\$ 36.088,95	98,61 %
Japan	\$ 35.340,62	\$ 33.899,42	95,92 %
Norway	\$ 35.163,46	\$ 31.955,73	90,88 %
Denmark	\$ 33.858,84	\$ 31.778,87	93,57 %
Total	\$ 1.532.192,42	\$ 1.446.418,57	94,40 %



¿Más ingresos en la mañana (AM) o en la tarde(PM)?

\$ 1,53 mill.

Year

☐ 2010

☐ 2011

Month

Todas

▼

Hour Group

☐ AM

☐ PM

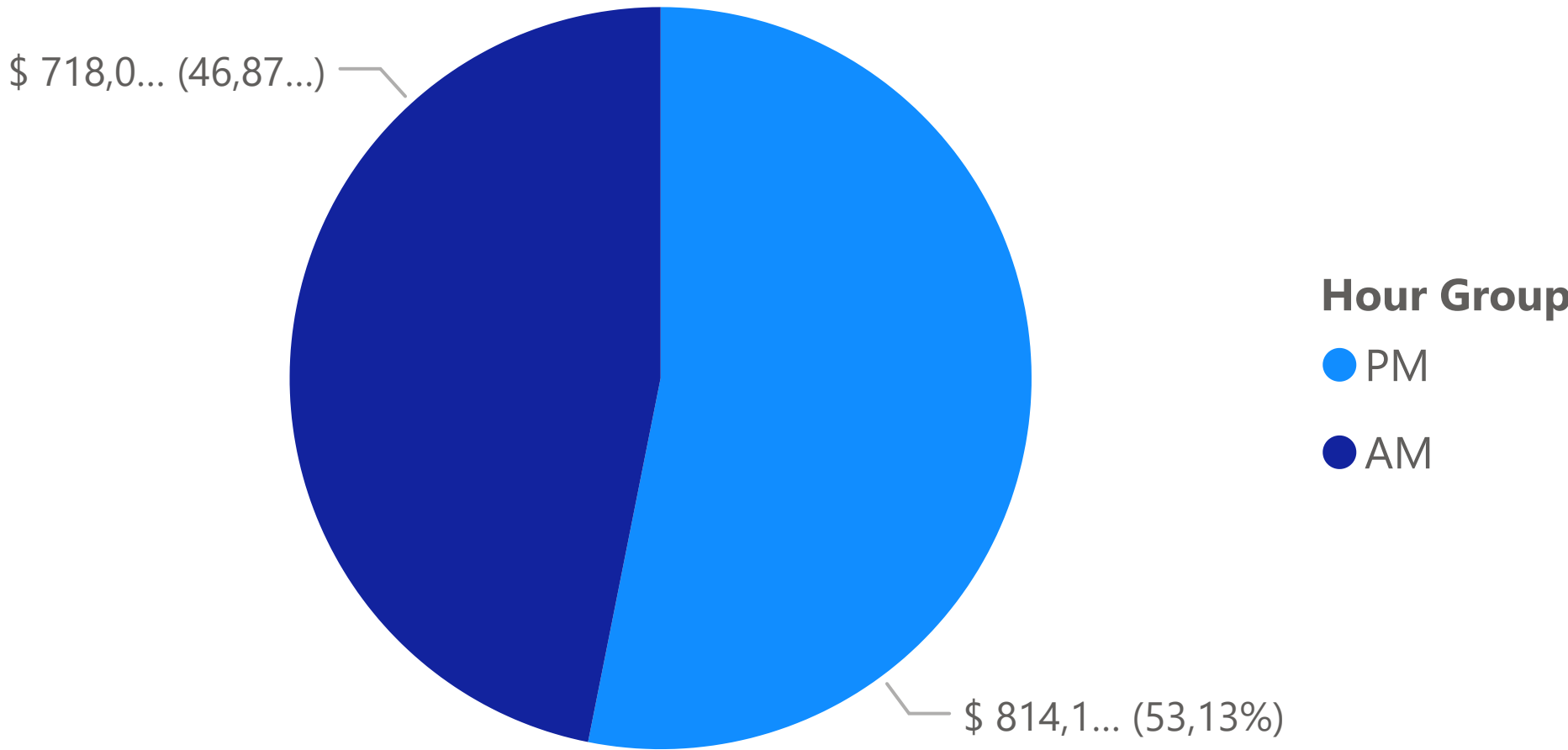
Country

Todas

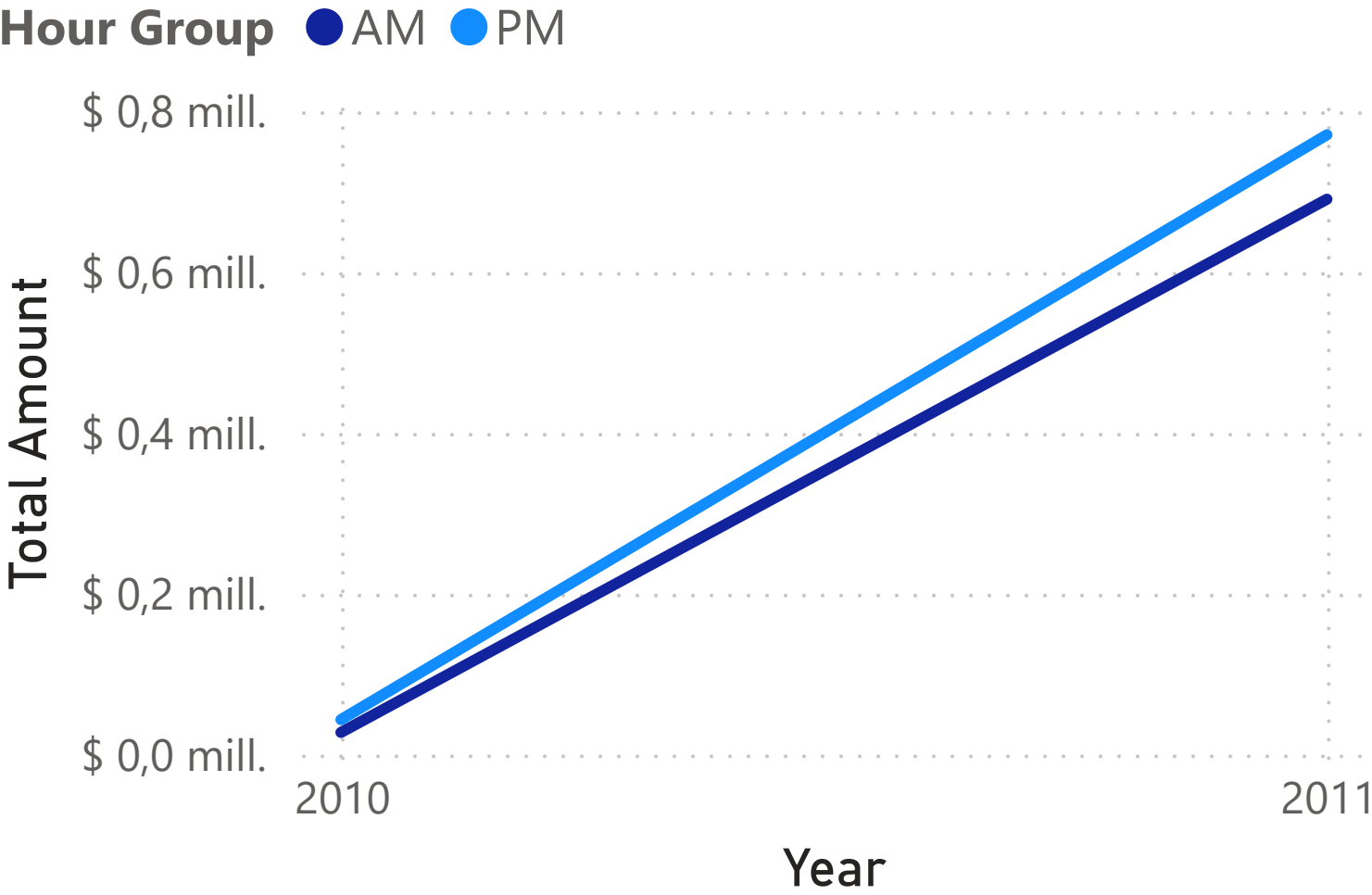
▼

Country	Total Amount	Hour Group
Netherlands	\$ 144.624,81	AM
Netherlands	\$ 140.036,73	PM
Germany	\$ 137.216,3	PM
EIRE	\$ 132.889,74	PM
EIRE	\$ 117.395,48	AM
France	\$ 101.600,33	PM
France	\$ 95.112,51	AM
Germany	\$ 84.481,91	AM
Australia	\$ 70.058,91	AM
Australia	\$ 67.018,36	PM
Spain	\$ 36.387,24	PM
Switzerland	\$ 29.954,98	PM
Norway	\$ 28.889,26	PM
Japan	\$ 26.015,05	AM
Switzerland	\$ 25.784,42	AM
Total	\$ 1.532.192,42	

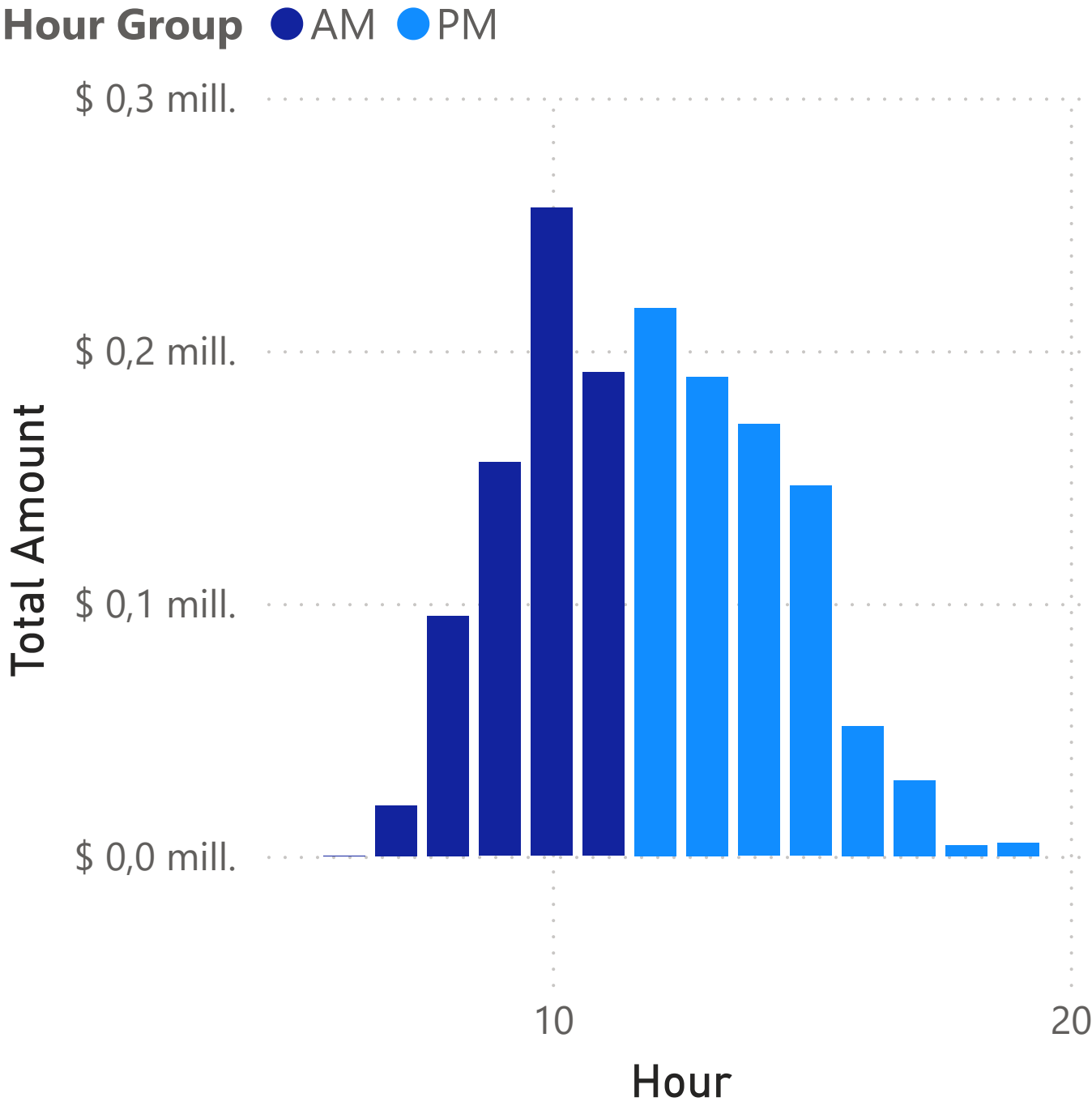
Total Amount por Hour Group



Total Amount por Year y Hour Group



Total Amount por Hour y Hour Group



Hour	Mon	Tue	Wed	Thu	Fri	Sat
6				-\$ 292,57		
7	\$ 539	\$ 234		\$ 3.978,99	\$ 14.762,84	
8	\$ 11.818,68	\$ 21.051,84	\$ 6.827,29	\$ 33.838,12	\$ 8.395,37	\$ 3.164
9	\$ 33.486,37	\$ 45.158,04	\$ 28.343,92	\$ 21.523,23	\$ 16.820,33	\$ 4.851,58
10	\$ 78.071,87	\$ 38.291,48	\$ 33.758,41	\$ 52.286,41	\$ 28.568,66	\$ 13.789,15
11	\$ 43.382,51	\$ 50.351,94	\$ 24.876,36	\$ 13.799,48	\$ 34.050,61	\$ 4.839,27
12	\$ 26.584,87	\$ 36.381,78	\$ 30.993,1	\$ 75.242,79	\$ 32.008,93	\$ 5.905,34
13	\$ 29.928,56	\$ 23.478,13	\$ 51.706,91	\$ 39.424,78	\$ 24.177,2	\$ 7.855,5
14	\$ 27.749,73	\$ 22.658,72	\$ 21.793,66	\$ 20.810,76	\$ 54.451,98	\$ 11.332,29
15	\$ 6.411,82	\$ 54.549,27	\$ 11.383,75	\$ 29.138,37	\$ 14.226,51	\$ 4.019,41
16	\$ 3.492,78	\$ 25.496,91	\$ 7.218,07	\$ 8.903,57	-\$ 129,07	\$ 5.132,51
17	\$ 170,79	\$ 2.559,03	\$ 3.476,06	\$ 11.875,5	\$ 3.813,67	\$ 752
18			-\$ 109,8	\$ 3.717,17	\$ 505,06	
19	\$ 602,83	\$ 1.003,03		\$ 3.599,91	-\$ 20,65	
Total	\$ 262.239,81	\$ 321.214,17	\$ 220.267,73	\$ 317.846,51	\$ 231.631,44	\$ 61.641,05