



Elite Group Sales Data

PAYMENT MODE

All

SALE TYPE

All

Profit %

0.00 0.41

Year

☐ 2021

☐ 2022

TOTAL SALES

41.35K



TOTAL PROFIT

68.91K




PROFIT %

0.21



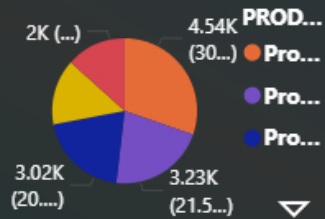
MONTHLY

Total Selling Value by Month



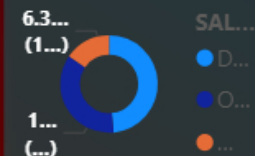
PRODUCT

Total Selling Value by PRODUCT



SALES TYPE

Total Selling Value by SALE TYPE



CATEGORY

Total Selling Value by CATEGORY and CATEGORY



Month

☒ January

☐ February

☐ March

☐ April

☐ May

☐ June

☐ July

☐ August

☐ September

☐ October

☐ November

☐ December



DAILY

Total Selling Value by Day



PAYMENT MODE

Count of PAYMENT MODE by PAYMENT MODE

