

Flying Embers Beverage

\$561.85K

Sum of Total Sales

1M

Sum of Units Sold

214.73K

Sum of Operating Profit

36.67%

Average of Operating Margin



Quarter

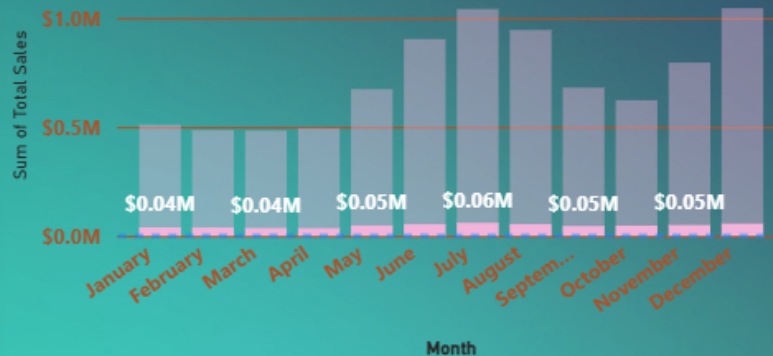
Qtr 1

Qtr 2

Qtr 3

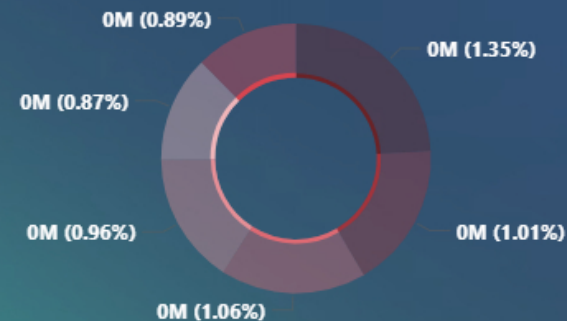
Qtr 4

Sum of Total Sales by Month



Sum of Units Sold by Beverage Brand

Beverage Brand ● Coca-Cola ● Diet Coke ● Dasani W... ● Sprite



Beverage B...

All

Region

Midwest

North...

Month

January

June

February

July

March

August

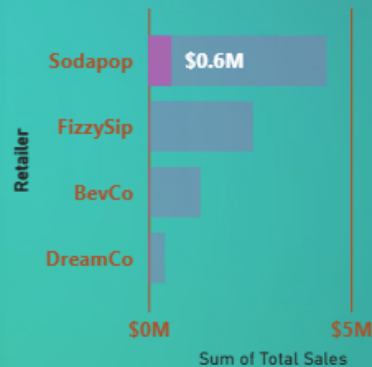
April

September

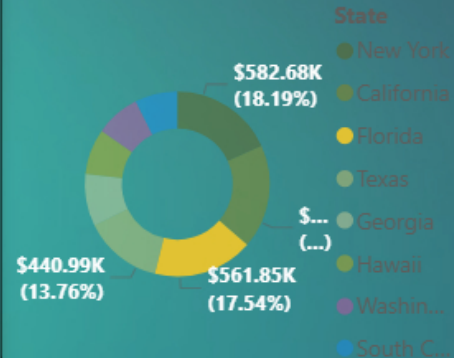
May

October

Sum of Total Sales by Retailer



Sum of Total Sales by State



Retailer

BevCo

FizzySip

DreamCo

Sodapop