

78

Total Transaction

5M

Sum of Total Sales

2.20M

Sum of Operating Profit

51%

Average of Operating Margin

13K

Sum of Units Sold

42.97

Average of Price per Unit

Year

2020

2021

Quarter

Qtr 1

Qtr 2

Qtr 3

Qtr 4

Region

Midwest

Southeast

Northeast

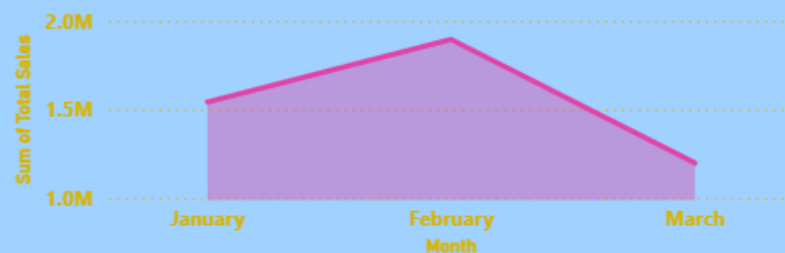
West

South


Product

Men's  
ApparelMen's  
Street  
FootwearWomen's  
Athletic  
FootwearMen's  
Athletic  
FootwearWomen's  
ApparelWomen's  
Street  
Footwear

Sum of Total Sales by Month

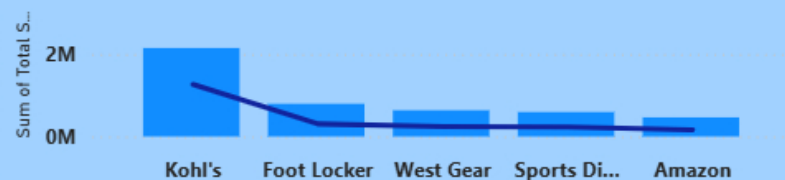


Sum of Total Sales by Region



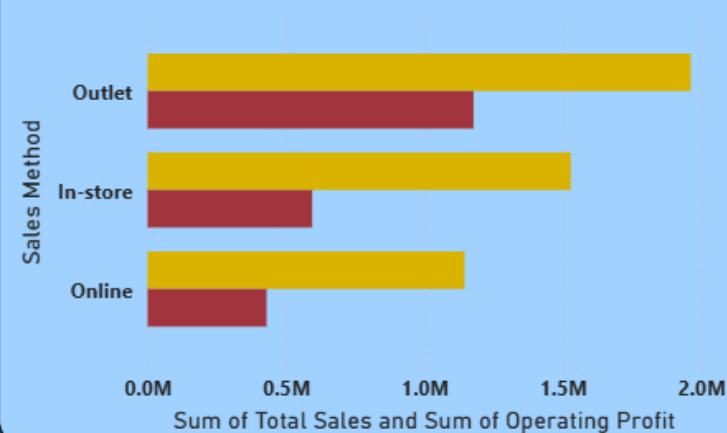
Sum of Total Sales and Sum of Operating Profit by Retailer

● Sum of Total Sales ● Sum of Operating Profit



Sum of Total Sales and Sum of Operating Profit by Sales Method

● Sum of Total Sales ● Sum of Operating Profit



Sum of Total Sales and Sum of Operating Profit by Product

● Sum of Total Sales ● Sum of Operating Profit

