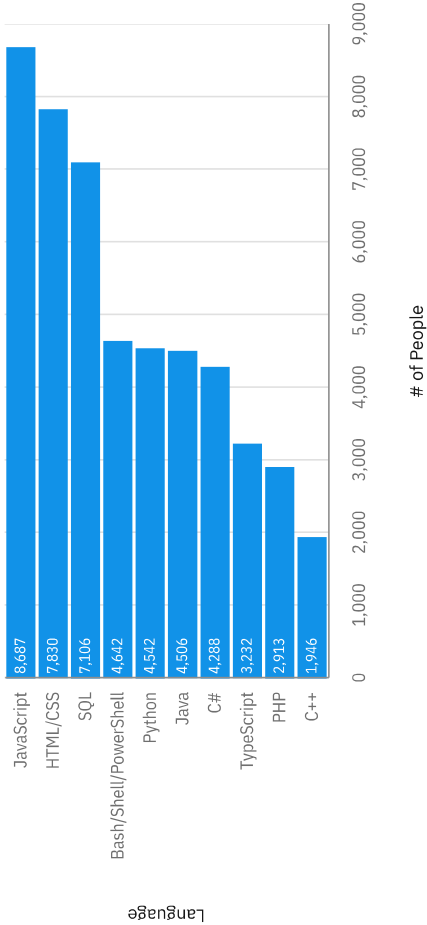
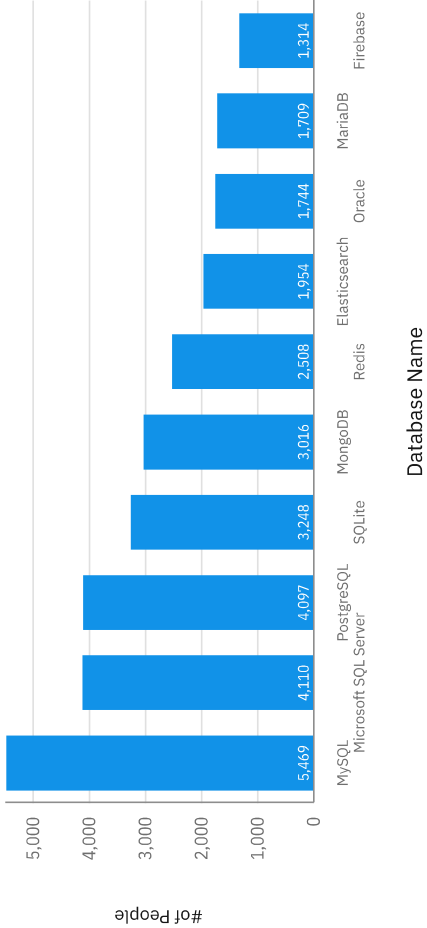


Current Technology Usage

Top 10 Worked With Languages



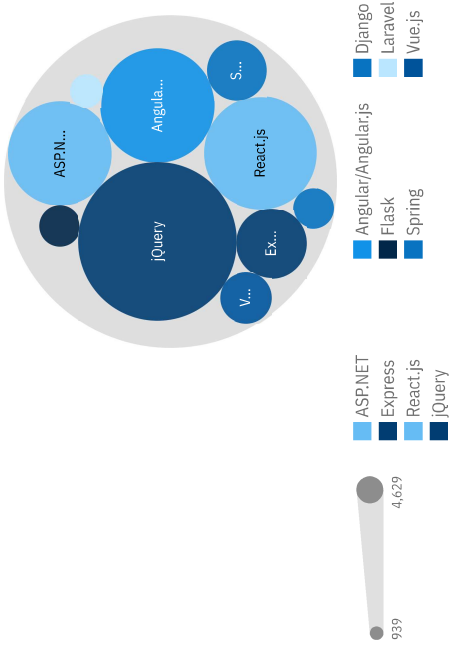
Top 10 Worked With Databases



Platforms Used

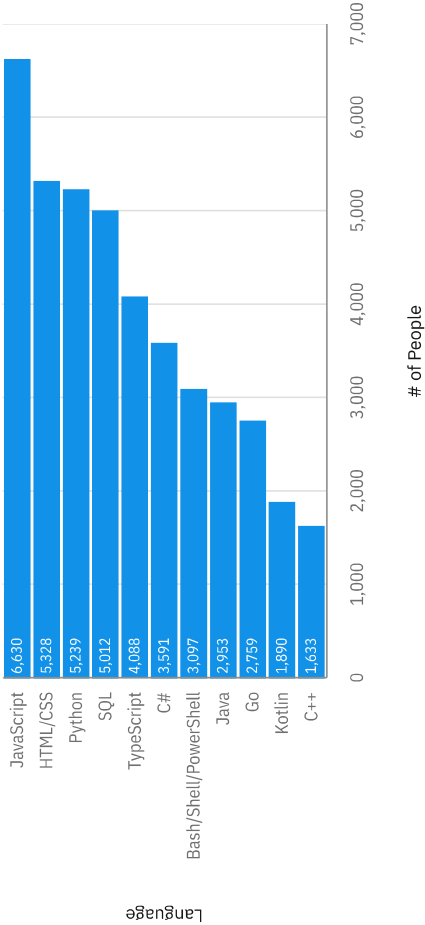


Top 10 Web Frames Used

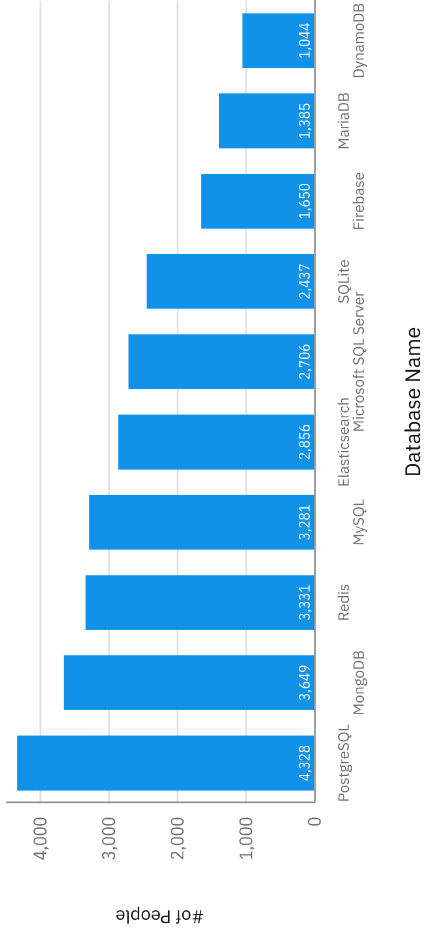


Future Technology Trend

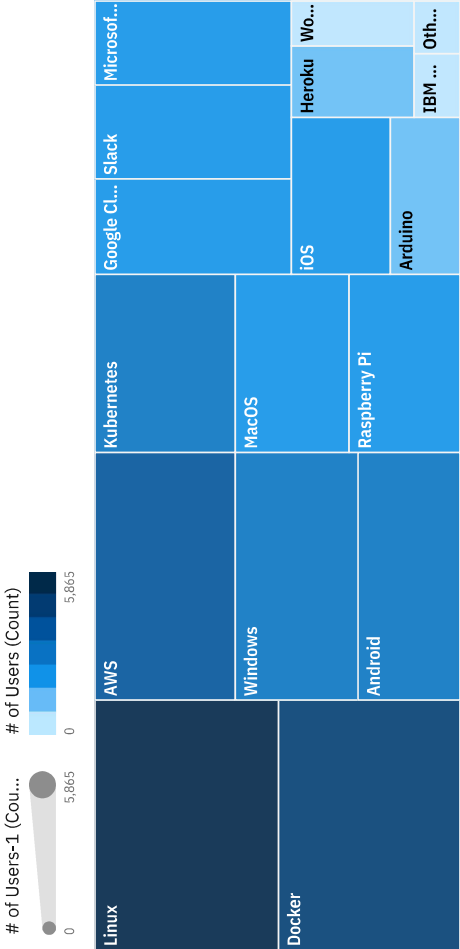
Top 10 Languages Desired Next Year



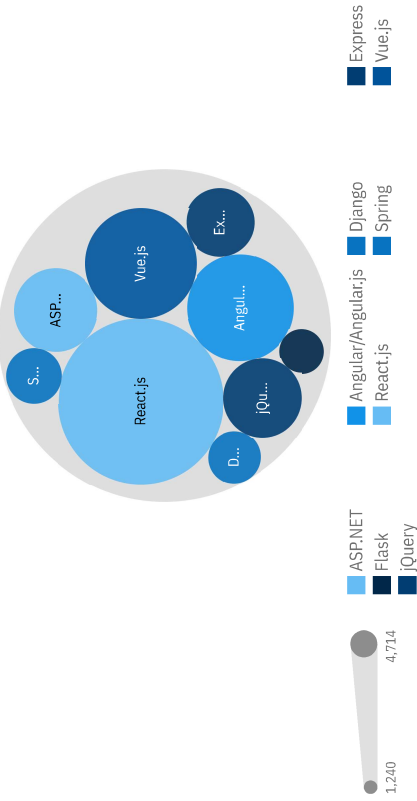
Top 10 Databases Desired Next Year



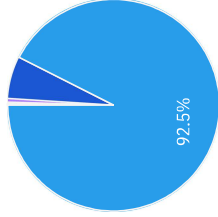
Platform Desire Next Year



Top 10 Web Frames Desired Next Year



Respondents by Gender



Age	Respondent (Count distinct)
16	3
17	6
18	29
19	109
20	203
21	406
22	581
23	679
24	722
25	738
26	722
27	738
28	738
29	651
30	531
31	489
32	483
33	395
34	393
35	308
36	483
37	279
38	232
39	187
40	162
41	136
42	95
43	66
44	64
45	32
46	57
47	13
48	11
49	10
50	5
51	7
52	2
53	1
54	1
55	1
56	1
57	1
58	1
59	1
60	1
61	1
62	1
63	1
64	1
65	1
66	1
67	1
68	1
69	1
70	1
71	1
72	1
73	1
74	1
75	1
76	1
77	1
78	1
79	1
80	1
81	1
82	1
83	1
84	1
85	1
86	1
87	1
88	1
89	1
90	1
91	1
92	1
93	1
94	1
95	1
96	1
97	1
98	1
99	1

