

Cucumber Report

02-Apr-2024, 11:50:16 am

Start : Apr 02, 11:50:15.025 am

End : Apr 02, 11:50:15.104 am

Duration : 0.079 s

Features

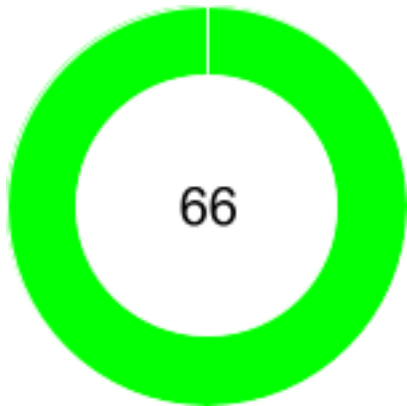
Scenarios

Steps

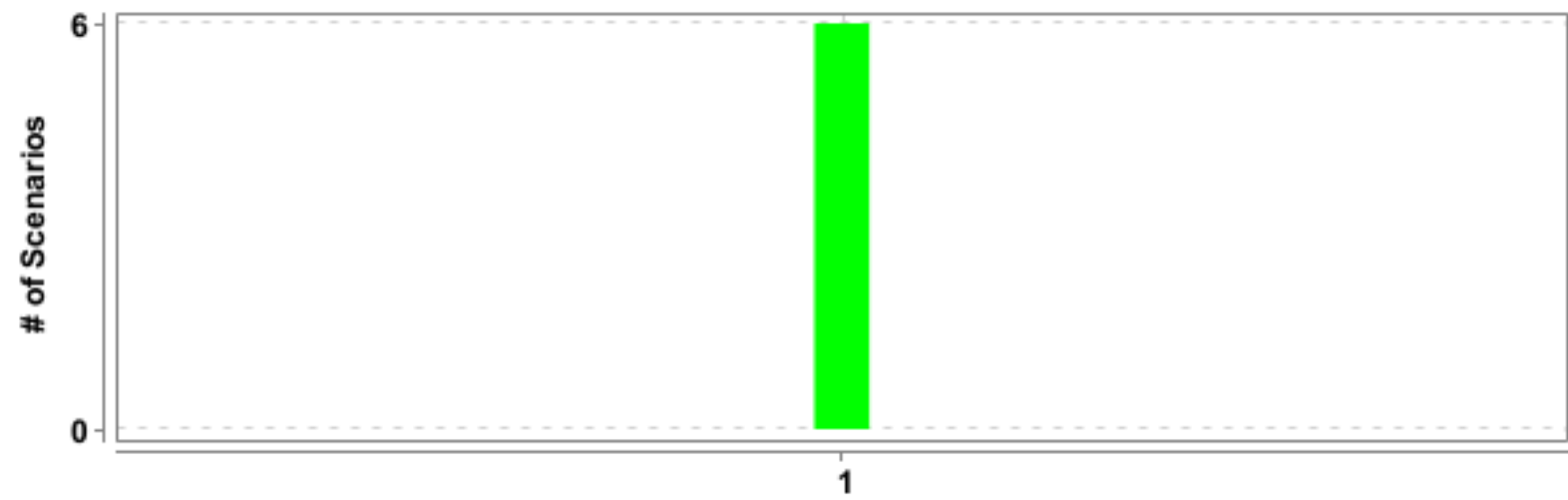
PASSED - 1
FAILED - 0
SKIPPED - 0

PASSED - 6
FAILED - 0
SKIPPED - 0

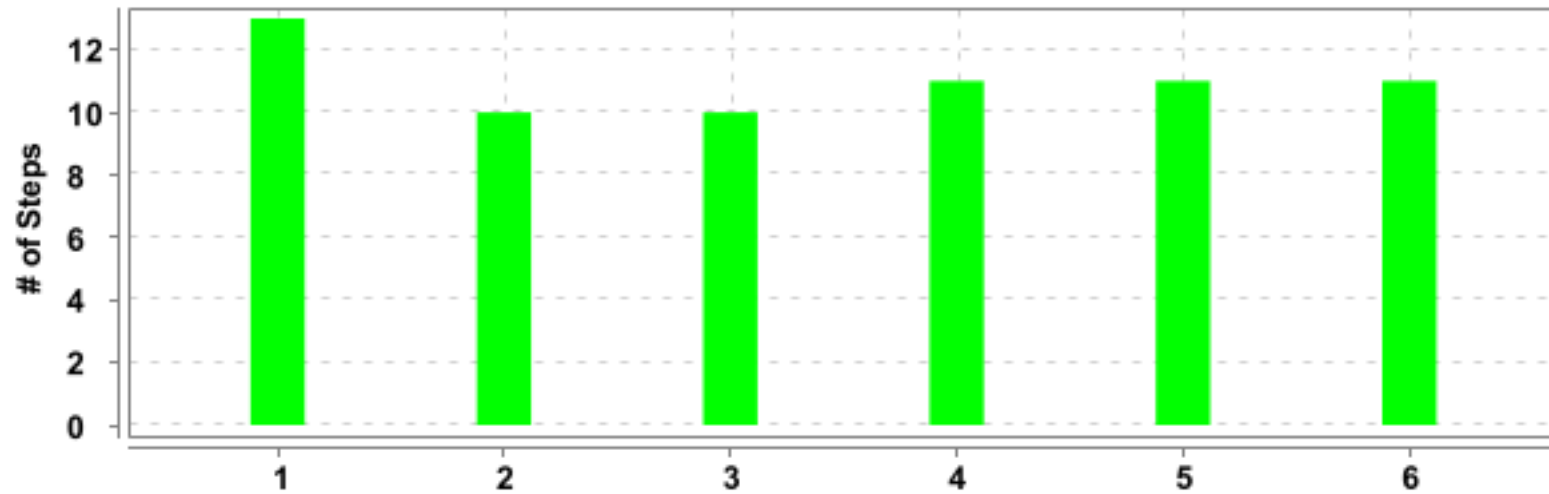
PASSED - 66
FAILED - 0
SKIPPED - 0



Feature		Scenario				Step			
Name	Duration	T	P	F	S	T	P	F	S
<u>Appointment for Lab tests</u>	0.079 s	6	6	0	0	66	66	0	0





#	Feature Name	T	P	F	S	Duration
1	<u>Appointment for Lab tests</u>	6	6	0	0	0.079 s

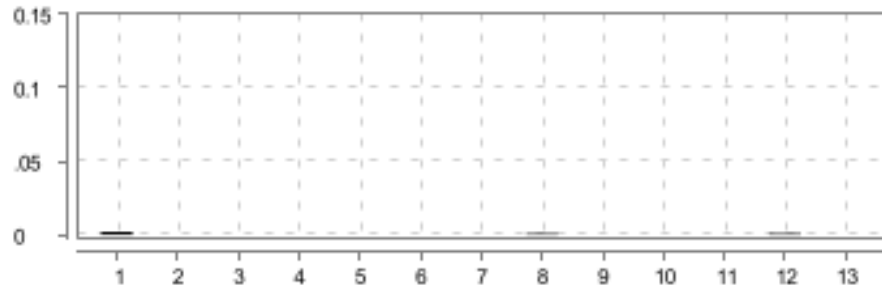
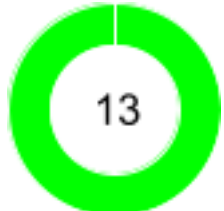


#	Feature Name	Scenario Name	T	P	F	S	Duration
1	<u>Appointment for Lab tests</u>	<u>Book Lab test appointment</u>	13	13	0	0	0.014 s
2		<u>search lab test by category</u>	10	10	0	0	0.003 s
3		<u>View test details of lab test</u>	10	10	0	0	0.002 s
4		<u>selecting sort by visible values</u>	11	11	0	0	0.003 s
5		<u>select multiple tests</u>	11	11	0	0	0.002 s
6		<u>select multiple tests</u>	11	11	0	0	0.002 s

Appointment for Lab tests

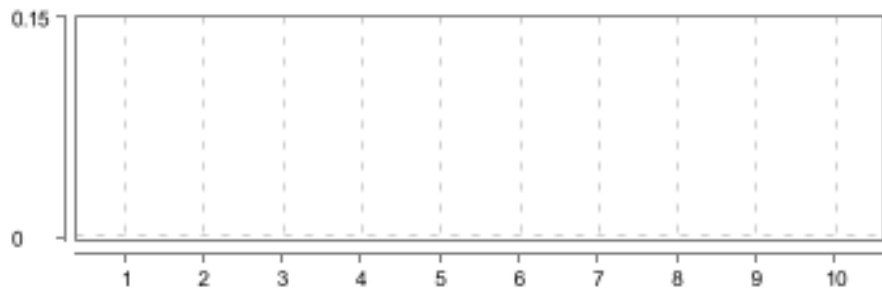
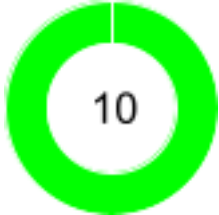
PASSED	DURATION - 0.079 s	Scenarios		Steps	
/ 11:50:15.025 am // 11:50:15.104 am /		Total - 6		Total - 66	
		Pass - 6		Pass - 66	
		Fail - 0		Fail - 0	
		Skip - 0		Skip - 0	

Book Lab test appointment

<div>PASSED</div>	<div>DURATION - 0.014 s</div>		<div>Steps</div> <div>Total - 13</div> <div>Pass - 13</div> <div>Fail - 0</div> <div>Skip - 0</div>	
<div>/ 11:50:15.029 am // 11:50:15.043 am /</div>				
<div>Appointment for Lab tests</div>				

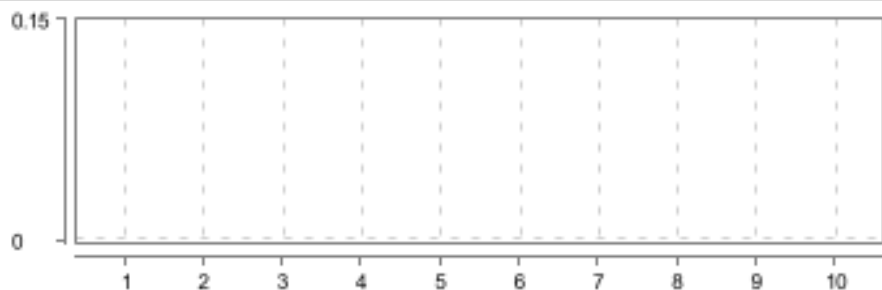
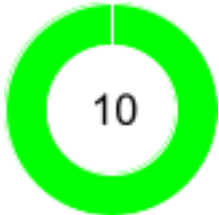
#	Step / Hook Details	Status	Duration
1	Given I want to login to apollo247	PASSED	0.002 s
2	When I enter mobile number as "9391548398"	PASSED	0.000 s
3	And click on continue	PASSED	0.000 s
4	And I enter otp	PASSED	0.000 s
5	And click on verify otp	PASSED	0.000 s
6	Then the login is successful	PASSED	0.000 s
7	Given I am on the lab tests page	PASSED	0.000 s
8	When I selectd a particular test it display all tests	PASSED	0.001 s
9	And add test to cart	PASSED	0.000 s
10	And go to cart	PASSED	0.000 s
11	And select the person	PASSED	0.000 s
12	And confirm the appointment	PASSED	0.001 s
13	Then I should see a address	PASSED	0.000 s

search lab test by category

<div>PASSED</div>	<div>DURATION - 0.003 s</div>	<div></div>	<div>Steps</div> <div>Total - 10</div> <div>Pass - 10</div> <div>Fail - 0</div> <div>Skip - 0</div>	<div></div>
<div>/ 11:50:15.060 am // 11:50:15.063 am /</div>				
<div>Appointment for Lab tests</div>				

#	Step / Hook Details	Status	Duration
1	Given I want to login to apollo247	PASSED	0.000 s
2	When I enter mobile number as "9391548398"	PASSED	0.000 s
3	And click on continue	PASSED	0.000 s
4	And I enter otp	PASSED	0.000 s
5	And click on verify otp	PASSED	0.000 s
6	Then the login is successful	PASSED	0.000 s
7	Given I am on the lab tests page	PASSED	0.000 s
8	When I click on search bar	PASSED	0.000 s
9	And I enter specific testname	PASSED	0.000 s
10	Then I should see relevant tests	PASSED	0.000 s

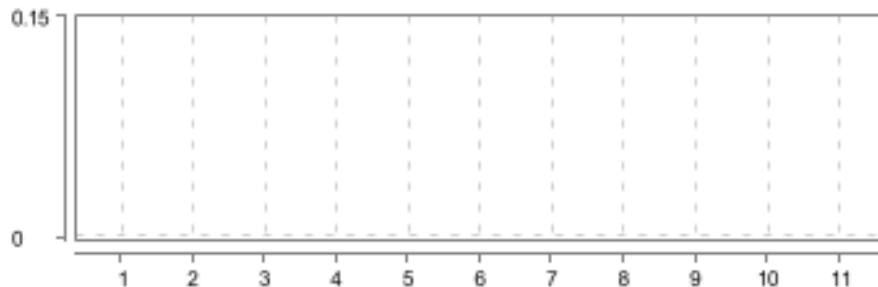
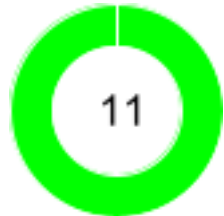
View test details of lab test

<div>PASSED</div>	<div>DURATION - 0.002 s</div>	<div></div>	<div>Steps</div> <div>Total - 10</div> <div>Pass - 10</div> <div>Fail - 0</div> <div>Skip - 0</div>	<div></div>
<div>/ 11:50:15.071 am // 11:50:15.073 am /</div>				
<div>Appointment for Lab tests</div>				

#	Step / Hook Details	Status	Duration
1	Given I want to login to apollo247	PASSED	0.000 s
2	When I enter mobile number as "9391548398"	PASSED	0.000 s
3	And click on continue	PASSED	0.000 s

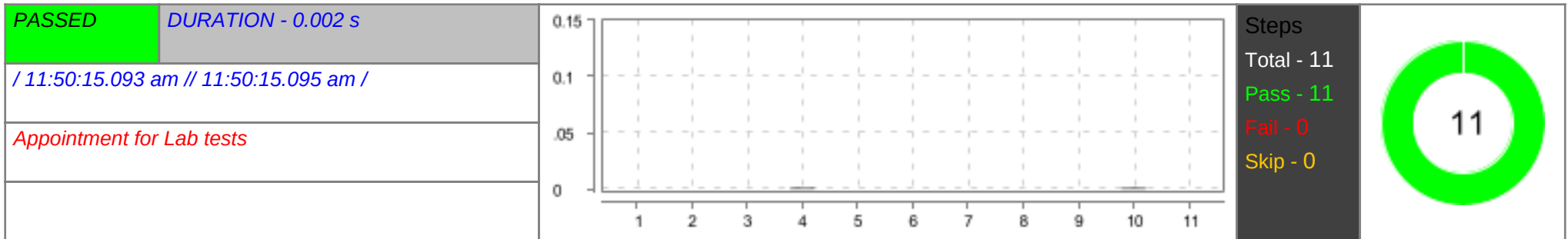
#	Step / Hook Details	Status	Duration
4	And I enter otp	PASSED	0.000 s
5	And click on verify otp	PASSED	0.000 s
6	Then the login is successful	PASSED	0.000 s
7	Given I am on the lab tests page	PASSED	0.000 s
8	When I selectd a particular test it display all tests	PASSED	0.000 s
9	And I click on spectific test for details	PASSED	0.000 s
10	Then it should show detailed information about the test	PASSED	0.000 s

selecting sort by visible values

<div>PASSED</div>	<div>DURATION - 0.003 s</div>	<div></div>	<div>Steps</div> <div>Total - 11</div> <div>Pass - 11</div> <div>Fail - 0</div> <div>Skip - 0</div>	<div></div>
<div>/ 11:50:15.080 am // 11:50:15.083 am /</div>				
<div>Appointment for Lab tests</div>				

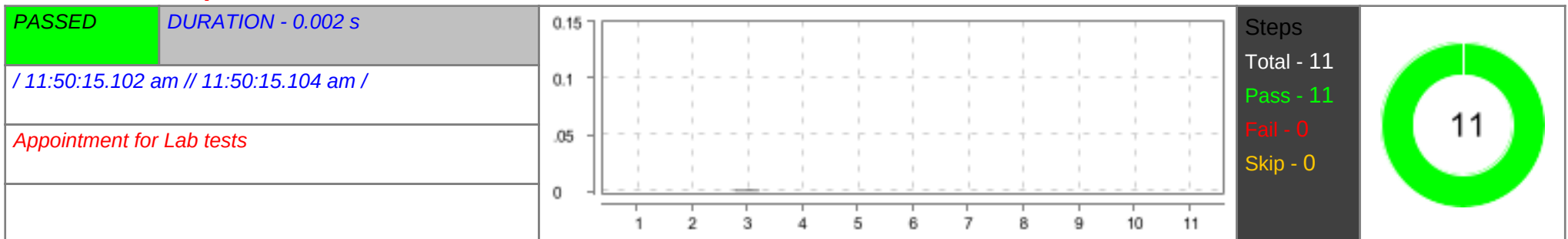
#	Step / Hook Details	Status	Duration
1	Given I want to login to apollo247	PASSED	0.000 s
2	When I enter mobile number as "9391548398"	PASSED	0.000 s
3	And click on continue	PASSED	0.000 s
4	And I enter otp	PASSED	0.000 s
5	And click on verify otp	PASSED	0.000 s
6	Then the login is successful	PASSED	0.000 s
7	Given I am on the lab tests page	PASSED	0.000 s
8	When I selectd a particular test it display all tests	PASSED	0.000 s
9	And I click on sort by	PASSED	0.000 s
10	And I selectd sort value	PASSED	0.000 s
11	Then it should sort by selected value	PASSED	0.000 s

select multiple tests



#	Step / Hook Details	Status	Duration
1	Given I want to login to apollo247	PASSED	0.000 s
2	When I enter mobile number as "9391548398"	PASSED	0.000 s
3	And click on continue	PASSED	0.000 s
4	And I enter otp	PASSED	0.001 s
5	And click on verify otp	PASSED	0.000 s
6	Then the login is successful	PASSED	0.000 s
7	Given I am on the lab tests page	PASSED	0.000 s
8	When I click on search bar	PASSED	0.000 s
9	And I search for specific test as "pregnancy"	PASSED	0.000 s
10	And add that test to cart	PASSED	0.001 s
11	Then adding tests is successful	PASSED	0.000 s

select multiple tests



#	Step / Hook Details	Status	Duration
1	Given I want to login to apollo247	PASSED	0.000 s
2	When I enter mobile number as "9391548398"	PASSED	0.000 s

#	Step / Hook Details	Status	Duration
3	And click on continue	PASSED	0.001 s
4	And I enter otp	PASSED	0.000 s
5	And click on verify otp	PASSED	0.000 s
6	Then the login is successful	PASSED	0.000 s
7	Given I am on the lab tests page	PASSED	0.000 s
8	When I click on search bar	PASSED	0.000 s
9	And I search for specific test as "Women"	PASSED	0.000 s
10	And add that test to cart	PASSED	0.000 s
11	Then adding tests is successful	PASSED	0.000 s