







MAP KEY

IPC Acute Food Insecurity Phase Classification

(mapped Phase represents highest severity affecting at least 20% of the population)

-  1 - Minimal
  4 - Emergency
-  2 - Stressed
  5 - Famine
-  3 - Crisis
  Areas not analysed